



Journal of Science

http://dergipark.gov.tr/gujs

Ab-initio Calculations of the Half-metallic Ferromagnetic New Variant Perovskites Li₂CrO₆ and Li₂CuO₆

Evren Gorkem OZDEMIR*

Gazi University, Faculty of Sciences, Department of Physics, 06560 Teknikokullar Ankara, Turkey

Highlights

• This paper includes half-metallic properties of new variant perovskites Li2CrO6 and Li2CuO6.

• GGA-PBE exchange-correlation approximation was used for performing calculations.

• The magnetic moments of compounds were 4.00 μ_B /f.u. and 5.00 μ_B /f.u., respectively.

Article Info	Abstract
Received: 14 Feb 2022 Accepted: 01 May 2022	The half-metallic calculations of new variant perovskites Li ₂ CrO ₆ and Li ₂ CuO ₆ were carried out by using WIEN2k computational code. First, the ferromagnetic (FM) and non-magnetic (NM) phases were compared, and FM phases were obtained energetically more stable. The equilibrium lattice constants were obtained as 7.63 Å and 7.66 Å for Li ₂ CrO ₆ and Li ₂ CuO ₆ , respectively.
Keywords	Second, the electronic calculations were performed, and the semiconduction properties were seen in spin-up states while spin-down states showed metallic nature. The band gaps were obtained as
Gga Wien2k Half-metallicity Ab-initio Perovskite	1.806 eV and 1.177 eV for Li ₂ CrO ₆ and Li ₂ CuO ₆ , respectively. Since variant perovskites Li ₂ CrO ₆ and Li ₂ CuO ₆ showed 100% spin polarizations, these were obtained as true half-metallic ferromagnetic materials. Then the total magnetic moments were obtained as 4.00 μ B/f.u., 5.00 μ B/f.u. When both the electronic and magnetic properties of the compounds are examined, the variant perovskites Li ₂ CrO ₆ and Li ₂ CuO ₆ are suitable materials for spintronics applications.

1. INTRODUCTION

Spintronics is one of the branches of sciences that examines the technological systems of nano-sized devices that emerge by controlling spin currents [1,2]. This research area also includes sub-disciplines such as molecular spintronics, semiconductors and spintronics [3]. Spintronics science contains the basis of many technological products that are actively used today. Because there are ferromagnetic, ferrimagnetic, antiferromagnetic, and even non-magnetic material groups in spintronics applications. Non-magnetic materials are used by polarizing their spins with the help of spin injection. Therefore, the transmission and usage areas of these material groups under temperature or magnetic effects have made spintronics applications quite remarkable. Tunneling Magnetoresistance (TMR) [4], Giant Magnetoresistance (GMR) [5,6] and Johnson transistors [7] are the most used methods to polarize spins of a non-magnetic material. The most common usage areas of spintronic materials in recent years are magnetic sensors [8], magnetic random-access memories [9,10], spin-polarized light emitting diodes [11,12] and spin-polarized field effect transistors [13] can be given as examples.

NiMnSb alloy was explored as a half-metallic ferromagnetic material by de Groot [14]. Then half-metallic materials have become one of the materials that are frequently used in spintronic applications. They are quite distinctive from other materials with their 100% spin polarization properties around Fermi energy levels, since one of the spin-up or spin-down electron states cuts the Fermi energy level, the other does not [15-20]. Half-metallic properties of some half-full, quaternary Heusler alloys [21-26], diluted magnetic semiconductors [27-30], perovskite/double perovskite compounds [31,32] have been extensively studied in recent years. Different from simple or double perovskite groups, variant perovskite compounds have been

studied intensively in recent years. In 1978, the chemical shift magnitudes of $L_{\alpha 1,2}$ (Nb) X-ray spectra of Nb-Cl systems were investigated by Kostikova et al. [33]. In this study, variant perovskites K₂NbCl₆, Rb₂NbCl₆ and Cs₂NbCl₆ were used. In 2007, Jahn-Teller effects were investigated for the phase transition effects of variant perovskite K₂NbCl₆ and Rb₂NbCl₆ compounds by Henke [34]. In 2011, Brik et al. [35] performed lattice parameters and electronegativity estimations of 85 variants perovskite compounds. The used structure was A₂XY₆. Elements of A were determined as K, Cs, Rb, Tl, X elements as tetravalent cation and Y elements were chosen as F, Cl, Br, I. In 2018, Faizan et al. [36] carried out the structural, electronic, and magnetic properties of A_2MnF_6 alkali metal fluorites with ab-initio calculations. Here, the authors chose the A elements from the K, Rb and Cs elements, which were used most frequently in variant perovskite compounds. Ali et al. investigated the half-metallic properties of Cs_2NpBr_6 and Rb_2TaZ_6 (Z = Cl, Br) in 2020 and A₂NbCl₆ (A= K, Rb) and Cs₂WX₆ (X = Cl, Br) variant perovskite compounds were investigated in 2021 with the help of density functional theory and introduced new compounds that can be used in spintronics to the literature [37-40]. In addition, the structural, electronic, magnetic, and optical properties of Cs₂NbI₆ [41] and K₂OsX₆ (X = Cl, Br) [42], and bulk modulus calculations of A₂BX₆ variant perovskite compounds [43] were investigated by Ullah et al. In Cs₂NbI₆ compound, ferromagnetic (FM) phase was energetically more stable than non-magnetic (NM) and antiferromagnetic (AFM) phases. Additionally, total magnetic moment values were obtained as 1.0019 μ_B , 0.9997 μ_B , and 1.0003 μ_B , and indirect band gaps were calculated as 1.38 eV, 1.88 eV, and 1.93 eV for GGA, GGA+U, and mBJ approximations, respectively. In K₂OsCl₆ and K₂OsBr₆, the compounds were stable in FM phase. The band gap and magnetic calculations were investigated with GGA and GGA+U. The direct band gap values for K2OsCl6 and K2OsBr6 compounds were obtained as 1.93 eV and 1.56 eV, and 2.69 eV and 2.1 eV at Eg(X- $_{X}$ symmetry in GGA and GGA+U, respectively. Then total magnetic moment values of K₂OsCl₆ and K_2OsBr_6 compounds were calculated as 2.00 μ_B with GGA and GGA+U [42]. Inspired by all these studies, new variant perovskites Li_2CrO_6 and Li_2CuO_6 were investigated via density functional theory. The structures of Li₂CrO₆ and Li₂CuO₆ compounds were formed in the Fm-3m symmetry group, and their atomic positions were determined from previous similar studies. It is noteworthy that the high magnetic moments of the variant perovskites Li₂CrO₆ and Li₂CuO₆ are quite distinctive when compared with the previous magnetic properties. In addition, the atomic structures of variant perovskite compounds are as different from the atomic structures of double perovskite compounds as a transition metal and their symmetry. Therefore, changes in magnetic and structural properties can be easily observed by doping these gaps in variant perovskite compounds with different materials. Since the number of atoms is higher compared to perovskite compounds, it can be expected that more contributions to magnetic properties and higher magnetic moments will be obtained on an elemental basis. Therefore, it is possible to mention different properties of variant perovskite compounds compared to perovskite and double perovskite compounds. Since the variant perovskite compounds used in this study have not been studied experimentally or theoretically before, the results cannot be compared. As a result, new variant perovskites Li_2CrO_6 and Li_2CuO_6 are suitable materials that can be used in spintronic applications with their structural, electronic, high magnetic, and true half-metallic properties.

2. MATERIAL METHOD

The structural, magnetic, and half-metallic calculations of new variant perovskites Li_2CrO_6 and Li_2CuO_6 were performed by WIEN2k computational code [44-46] with the framework FP-LAPW [47] in Generalized Gradient Approximation (GGA-PBE) method [48, 49].

While forming the compounds, Li, Cr/Cu and O atoms were located at 0.25/0.25/0.25, 0/0/0 and 0.233/0/0 points, respectively. Figure 1 showed the structural representations of new variant perovskites Li₂CrO₆ and Li₂CuO₆. After constructing the structures in space number of 225 and symmetry group of Fm-3m, the volume-energy optimization calculations were performed for FM and NM phases to compare which phase was energetically more stable. In Figure 1, Li, Cr, Cu, and O atoms are seen. In order to calculate the total energy of the compounds, potential calculations of the atoms were performed separately. These potential calculations of each atom were performed within an imaginary sphere as called Muffin-Tin.

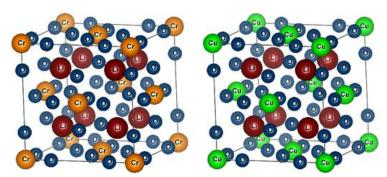


Figure 1. The structural representations of new variant perovskites Li₂CrO₆ and Li₂CuO₆. The structures were created in 225 space number

Therefore, the radii of the atoms and radii of the Muffin-Tin spheres surrounding those atoms must be compatible. If the radius of the MT and the radius of the atom are incompatible, for example, if the radius of the atom is larger than the radius of the MT, potential deficiencies in calculations may be appeared. As a result of this situation, deficiencies in energy values may also occur. MT radii of Li, Cr/Cu and O atoms were selected as 2.10 a.u., 1.61 a.u./1.66 a.u. and 1.46 a.u., respectively. Here, the plane cut-off and smallest of atomic radii values were chosen as 7. The plane-wave expansion cutoff parameter G_{max} was adjusted as 13 (a.u.)⁻¹, and cut-off energy value was determined as -6 Ry. The charge convergence parameters were selected as 10^{-4} e, and 1728 k-points were chosen in first Brillouin zone to calculate the charge density.

3. RESULTS AND DISCUSSION

The initial calculations and ground state values of variant perovskites Li_2CrO_6 and Li_2CuO_6 were determined with the help of Murnaghan's equation of states [50]

$$E = E_0(V) + \frac{BV}{B'(B'-1)} \left[B \left(1 - \frac{V_0}{V} \right) + \left(\frac{V_0}{V} \right)^{B'} - 1 \right]$$
(1)

Figure 2 showed that the FM phases were energetically more stable. Table 1 gave the ground state values obtained in the case of the FM phase.

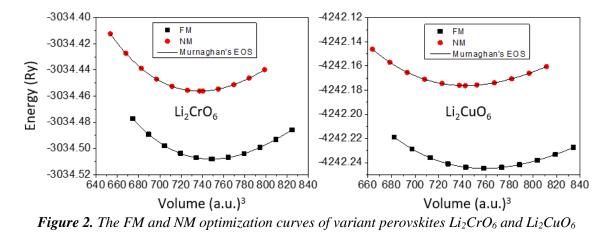


Table 1. The ground state, the spin-up, spin-down electron and polarization values of variant perovskites Li_2CrO_6 and Li_2CuO_6

Alloy	'S	Lattice (Å)	Bulk Module (GPa)	B	Volume $(a.u.)^3$	n_\uparrow	n_{\downarrow}	Polarization (%)
Li ₂ Cr	O_6	7.63	101.89	4.43	748.587	0	4.381	100
Li ₂ Cu	10_6	7.66	80.674	4.71	758.734	0	6.009	100

The transition metals of the compounds in this study were chosen differently. The equilibrium lattice parameters of the structures formed using different transition metals were quite close. Even though the atomic radius of copper is lower than that of chromium, the equilibrium lattice parameter of the cubic Li_2CuO_6 structure was obtained larger. Differences in these atomic radii were seen in bulk modules and equilibrium energy values. It is clear from results that Li_2CrO_6 compound have higher bulk modulus value than Li_2CuO_6 compound due to atomic radius. However, as seen in the Murnaghan's equation of state, the energy value depends on the volume, bulk modulus and its first pressure derivative. Therefore, the energy value was obtained bigger in Li_2CuO_6 .

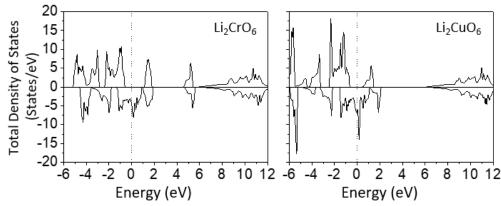


Figure 3. The obtained total density of states (TDOS) of new variant perovskites Li₂CrO₆ and Li₂CuO₆

The TDOS of variant perovskites Li_2CrO_6 and Li_2CuO_6 were given in Figure 3 to see the electron density contributions. To compare both compounds more clearly, the y-axis values were chosen with the same values in the range of -20 to +20 States/eV, and to observe all electron contributions, the energy values were arranged in the range of -6 to +12 eV. Positive and negative densities of states, and dotted lines at the zero-energy points represent the spin-up, spin-down states, and Fermi energy levels, respectively. Electron densities give information about the electronic properties of materials. In both compounds, the electron densities in the negative energy region were numerically higher than in the positive energy region. Especially in Li₂CuO₆ compound, the electrons distributions are denser than Li₂CrO₆ compound, considering the same energy ranges. In both Li_2CrO_6 and Li_2CuO_6 compounds, as they approach the Fermi energy levels, the spin-up electrons are not found at all in the energy regions close to the Fermi energy level. This means that there are energy gaps between the valence band and conduction band in the spin-up states, and the spin-up states show semiconductor properties. However, electron densities can be easily seen in the Fermi energy level in spin-down states. Intensities that start in the negative energy region can easily pass through the zero-energy region and pass into the positive energy region. This means that in spin-down states, electrons can pass from the valence band to the conduction band without spending any energy, that is, their spin-down states show metallic properties. This both semi-conductor and metallic characters proved that the variant perovskites Li_2CrO_6 and Li_2CuO_6 compounds were true half-metallic ferromagnets. Because this character provides 100% spin polarization, which is the most critical condition of half-metallic materials around the Fermi energy level. Both spin-up and spin-down electron density values and polarization amounts at Fermi energy levels were given in Table 1.

In Figure 4, the partial density of states (PDOS) was given to see the electron contributions to the total densities of states at the atomic level. When the TDOS and PDOS were compared, it can be easily seen that the contributions in the negative energy region and far positive energy regions belong to O and Li atoms, respectively. These contributions came from the p orbitals of Li and O atoms. Although the contributions from the d orbitals of the transition metals Cr and Cu atoms were numerically higher than the other atoms, the contributions around the Fermi energy level were quite small. Although electron densities for metallic characters came from all atoms in spin-down states, it can be said that the contributions from the p orbital of the O atom were greater than the others.

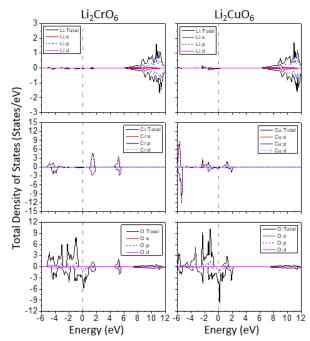


Figure 4. The PDOS of new variant perovskites Li₂CrO₆ and Li₂CuO₆ obtained with GGA method

Interactions around the Fermi energy level were also investigated with the band structures plotted in Figure 5. In the TDOS, it was clearly seen from the band structures that the spin-up states were semiconductor, and the spin-down states were metallic. The band gaps in the spin-up states of variant perovskite compounds appear, while the horizontal dots represented Fermi energy levels. The valence band maximum (VBM) and conduction band minimum (CBM) values of variant perovskite Li₂CrO₆ were at Γ -points, while VBM and CBM values of variant perovskite Li₂CuO₆ were at Γ and X-points. Therefore, direct and indirect band gaps existed in Li₂CrO₆ and Li₂CuO₆ compounds, respectively. Here, the VBM values of variant perovskites Li₂CrO₆ and Li₂CuO₆ were -0.6377 eV and -0.6881 eV, respectively, while the CBM values were 1.1686 eV and 0.4889 eV.

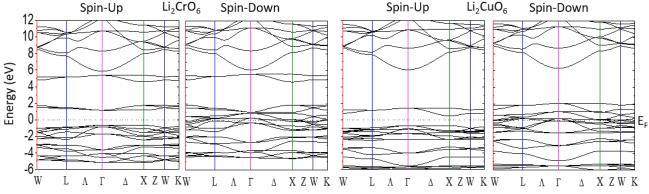


Figure 5. The spin-up and spin-down electronic band structures of new variant perovskites Li₂CrO₆ and Li₂CuO₆ obtained with GGA method

The band gaps of variant perovskites Li_2CrO_6 and Li_2CuO_6 obtained as true half-metallic ferromagnetic materials in GGA methods were 1.8063 and 1.1770 eV, respectively, as given in Table 2.

Table 2. The obtained VBM, CBM and total band gaps of new variant perovskites Li_2CrO_6 and Li_2CuO_6 for GGA method

5	Alloys	VBM (eV)	CBM (eV)	Gap (eV)
	Li ₂ CrO ₆	-0.6377	1.1686	1.8063
	Li ₂ CuO ₆	-0.6881	0.4889	1.1770

The magnetic properties of new variant perovskites Li_2CrO_6 and Li_2CuO_6 were investigated. In Figure 6, magnetic moments, and half-metallic band gap values of Li_2CrO_6 and Li_2CuO_6 compounds were given.

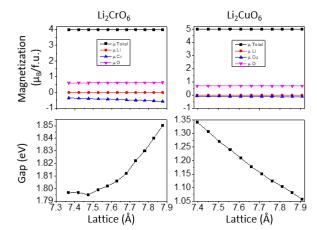


Figure 6. The obtained total, partial magnetic moments, and half-metallic band gaps of new variant perovskites Li₂CrO₆ and Li₂CuO₆

In the magnetic studies of variant perovskites Rb_2TaZ_6 [40], Cs_2NbI_6 [41], and K_2OsX_6 [42] compounds, the main contributions to the total magnetic moments came from the transition metals. In the total densities of states calculations of these studies, the asymmetric electron distributions between the spin-up and spindown states of the transition metals can be easily seen. However, in this study, the most contribution to total magnetic moments came from O. This was an expected result. Because when the total electron densities were examined, the most contribution around the Fermi energy level was made from O atoms as numerical values. Also, when the TDOS were carefully examined, the spin-up and spin-down electrons of Li and transition metals of Cr/Cu were almost symmetrical. Therefore, these bonded electrons will cause neutralization and will greatly reduce the magnetic moment values. However, the asymmetries between the spin-up and down electron distributions in O atoms caused the net magnetic contributions to be higher. Therefore, the electronic properties shed light on the accuracy of the magnetic results. Total and partial magnetic moment values of variant perovskites Li₂CrO₆ and Li₂CuO₆ were given in Table 3.

Alloys	$M_{Tot}(\mu_B/f.u.)$	$M_{Li}(\mu_B/f.u.)$	$M_{Cr}(\mu_B/f.u.)$	$M_{Cu}(\mu_B/f.u.)$	$M_O(\mu_B/f.u.)$
Li ₂ CrO ₆	4.000	-0.0050	-0.0447	-	0.6197
Li ₂ CuO ₆	5.000	-0.0089	-	-0.1065	0.6874

Table 3. The obtained total and partial magnetic moments of Li₂CrO₆ and Li₂CuO₆ compounds

According to Figure 6, while half-metallic band gap values increase with increasing lattice parameter in variant perovskite Li₂CrO₆, gaps decrease in Li₂CuO₆. The band gap values given in Table 2 were for the obtained equilibrium lattice parameters of 7.63 Å and 7.66 Å. Finally, variant perovskites Li₂CrO₆ and Li₂CuO₆ compounds were obtained as true half-metallic ferromagnetic materials with magnetic moments of 4.00 μ_B /f.u. and 5.00 μ_B /f.u., respectively, and showed 100% spin polarizations demonstrated by spin-up electrons.

4. CONCLUSION

The density functional theory approaches of new variant perovskites Li_2CrO_6 and Li_2CuO_6 compounds were performed by using WIEN2k computational code. First, FM phases were energetically more stable. Therefore, the variant compounds were ferromagnetic materials. Second, the semiconduction properties were seen in spin-up states for both variant perovskites. The compounds were obtained as true half-metallic ferromagnetic materials. Then the band gaps of variant perovskites Li_2CrO_6 and Li_2CuO_6 were calculated as 1.8063 eV and 1.1770 eV, respectively. Finally, the total magnetic moments of variant perovskites Li_2CrO_6 and Li_2CuO_6 were obtained as 4.00 $\mu_{\text{B}}/\text{f.u.}$ and 5.00 $\mu_{\text{B}}/\text{f.u.}$, respectively. The main magnetic contributions belong to O-atoms. Finally, the new variant perovskites Li_2CrO_6 and Li_2CuO_6 are quite remarkable materials for spintronic applications.

CONFLICTS OF INTEREST

No conflict of interest was declared by the author.

REFERENCES

- [1] Misra, P.K., "Chapter 11 Spintronics", Physics of Condensed Matter, 339-368, (2012).
- [2] Hirohata, A., Yamada, K., Nakatani, Y., Prejbeanu, I.L., Dieny, B., Pirro, P., Hillebrands, B., "Review on spintronics: Principles and device applications", Journal of Magnetism and Magnetic Materials, 509: 166711, (2020).
- [3] El-Ghazaly, A., Gorchon, J., Wilson, R.B., Pattabi, A., Bokor, J., "Progress towards ultrafast spintronics applications", Journal of Magnetism and Magnetic Materials, 502: 166478, (2020).
- [4] Jullière, M., "Tunneling between ferromagnetic films", Physics Letters A, 54: 225, (1975).
- [5] Baibich, M.N., Broto, J.M., Fert, A., Nguyen Van Dau, F., Petroff, F., Etienne, P., Creuzet, G., Friederich, A., Chazelas, J., "Giant Magnetoresistance of (001) Fe/(001)Cr Magnetic Superlattices", Physical Review Letters, 61: 2472, (1988).
- [6] Binasch, G., Grünberg, P., Saurenbach, F., Zinn, W., "Enhanced magnetoresistance in layered magnetic structures with antiferromagnetic interlayer exchange", Physical Review B, 39: 4828(R), (1989).
- [7] Johnson, M., "Spin accumulation in gold films", Physical Review Letters, 70: 2142, (1993).
- [8] Liu, C., Shen, T., Wu, H.B., Feng, Y., Chen, J.J., "Applications of magneto-strictive, magnetooptical, magnetic fluid materials in optical fiber current sensors and optical fiber magnetic field sensors: A review", Optical Fiber Technology, 65: 102634, (2021).
- [9] Zhang, Y., Zhang, W., Ning, M., Chen, L., Li, H., "Tuning the magnetism of L1₀-MnGa films by Pt doping", Applied Surface Science, 542: 148585, (2021).
- [10] Quiroz, H.P., Calderon, J.A., Dussan, A., "Magnetic switching control in Co/TiO₂ bilayer and TiO₂: Co thin films for Magnetic-Resistive Random Access Memories (M-RRAM)", Journal of Alloys and Compounds, 840: 155674, (2020).
- [11] Nguyen, T.D., Ehrenfreund, E., Vardeny, Z.V., "The spin-polarized organic light emitting diode", Synthetic Metals, 173: 16-21, (2013).
- [12] Mondal, R.K., Adhikari, S., Chatterjee, V., Pal, S., "Recent advances and challenges in AlGaNbased ultra-violet light emitting diode technologies", Materials Research Bulletin, 140: 111258, (2021).
- [13] Matsushita, M.M., Kawakami, H., Okabe, E., Kouka, H., Kawada, Y., Sugawara, T., "A fieldeffect transistor consists of spin-polarized TTF-based donor", Polyhedron, 24: 2870-2875, (2005).
- [14] De Groot, R.A., Mueller, F.M., van Engen, P.G., Buschow, K.H.J., "New class of materials: halfmetallic ferromagnets", Physical Review Letters, 50: 2024-2027, (1983).

- [15] Özdemir, E.G., Doğruer, S., "The electronic, half-metallic, elastic, and magnetic properties of new PtWZ (Z = In, Tl, Sn, and Pb) half-Heusler alloys via GGA and GGA+mBJ methods", Physica Scripta, 96: 125869, (2021).
- [16] Özdemir, E.G., Doğruer, S., Özcan, A., Merdan, Z., "The effect of structural changes on halfmetallic, elastic and magnetic properties of the FeWGa half-Heusler compound via first-principles studies", Journal of Magnetism and Magnetic Materials, 546: 168872, (2022).
- [17] Chavan, K.T., Chandra, S., Kshirsagar, A., "Half-metallicity in smallest cage-like cluster of CdTe with doping of transition metal atoms", Materials Today Communications, 30: 103104, (2022).
- [18] Bounouala, Z., Goumrhar, F., Drissi, L.B., Ahl Laamara, R., "Half-metallic behavior in zirconium carbide (ZrC) doped with Cr and Mn", Computational Condensed Matter, 27: e00553, (2021).
- [19] Zarkevich, N.A., Singh, P., Smirnov, A.V., Johnson, D.D., "Effect of substitutional doping and disorder on the phase stability, magnetism, and half-metallicity of Heusler alloys", Acta Materialia, 225: 117477, (2022).
- [20] Xiao, G., Wang, L.L., Rong, Q.Y., Xu, H.Q., Xiao, W.Z., "Half-metallic and magnetic properties of AlN nanosheets doped with nonmagnetic metals: A first-principles study", Computational Materials Science, 124: 98-105, (2016).
- [21] Özdemir, E.G., Merdan, Z., "Half-metal calculations of CoZrGe half-Heusler compound by using generalized gradient approximation (GGA) and modified Becke-Johnson (mBJ) methods", Materials Research Express, 6: 116124, (2019).
- [22] Sofi, S.A., Gupta, D.C., "Investigation of high pressure and temperature study of thermo-physical properties in semiconducting Fe₂ZrSi Heusler", Physica B, 577: 411792, (2020).
- [23] Lyange, M.V., Sokolovskiy, V.V., Taskaev, S.V., Karpenkov, D.Y., Bogach, A.V., Zheleznyi, M.V., Shchetinin, I.V., Khovaylo, V.V., Buchelnikov, V.D., "Effect of disorder on magnetic properties and martensitic transformation of Co-doped Ni-Mn-Al Heusler alloy", Intermetallics, 102: 132-139, (2018).
- [24] Alrahamneh, M.J., Khalifeh, J.M., Mousa, A.A., "Ab-initio calculations of the structural, mechanical, electronic, magnetic and thermoelectric properties of Zr₂RhX (X= Ga, In) Heusler alloys", Physica B, 581: 411941, (2020).
- [25] Özdemir, E.G., Merdan, Z., "First-principles calculations to investigate half-metallic band gap and elastic stability of Co(Mo,Tc)MnSb compounds", Physica E, 133: 114790, (2021).
- [26] Hoat, D.M., Hoang, D.Q., Binh, N.T.T., Naseri, M., Rivas-Silva, J.F., Kartamyshev, A.I., Cocoletzi, G.H., "First principles analysis of the half-metallic ferromagnetism, elastic and thermodynamic properties of equiatomic quaternary Heusler compound CoCrRhSi", Materials Chemistry and Physics, 257: 123695, (2021).
- [27] Fu, J., Song, T., Liang, X., Zhao, G., Liu, Z., "Room temperature ferromagnetic half metal in Mn doped cluster-assembled sodalite phase of III-N compounds", Journal of Magnetism and Magnetic Materials, 499: 166295, (2020).
- [28] Özdemir, E.G., Merdan, Z., "First-principles calculations on half-metal ferromagnetic results of VZrAs and VZrSb half-Heusler compounds and Al_{1-x}M_xAs (M= Co, Fe and x = 0.0625, 0.125, 0.25) diluted magnetic semiconductors", Journal of Alloys and Compounds, 807: 151656, (2019).

- [29] De Paiva, R., Alves, J.L.A., Nogueira, R.A., Leite, J.R., Scolfaro, L.M.R., "Cubic binary compounds MnN and MnAs and diluted magnetic Ga_{1-x}Mn_xN semiconductor alloys: a firstprinciple study", Journal of Magnetism and Magnetic Materials, 288: 384-396, (2005).
- [30] Sheeba, R.A.J.R., Saravan, R., Berchmans, L.J., "Magnetism in melt grown dilute magnetic semiconductor Ge_{1-x}Mn_x from electron density", Materials Science in Semiconductor Processing, 15: 731-739, (2012).
- [31] Oudrane, D., Bourachid, I., Bouafia, H., Sahli, B., Abidri, B., Rached, D., "Computational insights in predicting structural, mechanical, electronic, magnetic and optical properties of EuAlO₃ cubicperovskite using FP-LAPW method", Computational Condensed Matter, 26: e00537, (2021).
- [32] Tian, Y., Ge, Z., Sun, A., Zhu, Z., Zhang, Q., Lv, S., Li, H., "The impact of crystal structures on the magnetic and electronic properties in double perovskite Sr₂NiTeO₆", Chemical Physics Letters, 754: 137776, (2020).
- [33] Kostikova, G.P., Kostikov, Yu P., Troyanov, S.I., Korolkov, D.V., "Chemical shifts of the $L_{\alpha 1,2}$ lines of niobium and zirconium in the x-ray spectra of niobium and zirconium chlorides", Inorganic Chemistry, 17: 2279, (1978).
- [34] Henke, H., "The significance of the Jahn-Teller effect for the phase transition of K₂NbCl₆ and Rb₂NbCl₆", Zeitschrift für Kristallographie, 222: 477-486, (2007).
- [35] Brik, M.G., Kityk, I.V., "Modeling of lattice constant and their relations with ionic radii and electronegativity of constituting ions of A₂XY₆ cubic crystals (A= K, Cs, Rb, Tl; X= tetravalent cation, Y= F, Cl, Br, I)", Journal of Physic and Chemistry of Solids, 72: 1256-1260, (2011).
- [36] Faizan, M., Khan, S.H., Laref, A., Murtaza, G., "Ab-initio prediction of structural, electronic and magnetic properties of Hexafluoromanganete(IV) complexes", International Journal of Modern Physics B, 32: 1850270, (2018).
- [37] Ali, M.A., Murtaza, G., Laref, A., "Exploring ferromagnetic half-metallic nature of Cs₂NpBr₆ via spin polarized density functional theory", Chinese Physics B, 29: 066102, (2020).
- [38] Ali, M.A., Ullah, R., Al-Muhimeed, T.I., AlObaid, A.A., Bibi, S., Kattan, N.A., Rashid, N., Murtaza, G., "Spin-based transport properties of Cs₂WX₆ (X = Cl, Br) ferromagnets for spininjected thermoelectric current", The European Physical Journal Plus, 136: 568, (2021).
- [39] Ali, M.A., Ullah, R., Abdullah, S., Khan, M.A., Murtaza, G., Laref, A., Kattan, N.A., "An investigation of half-metallic variant perovskites A₂NbCl₆ (A= K, Rb) for spintronic based applications", Journal of Solid State Chemistry, 293: 121823, (2021).
- [40] Ali, M.A., Murtaza, G., Khan, A., Algrafy, E., Mahmood, A., Ramay, S.M., "Magnetoelectronic properties of ferromagnetic compounds Rb₂TaZ₆ (Z = Cl, Br) for possible spintronic applications", International Journal of Quantum Chemistry, 120: e26357, (2020).
- [41] Ullah, R., Ali, M.A., Murtaza, G., Mahmood, A., Ramay, S.M., "The significance of anti-fluorite Cs₂NbI₆ via its structural, electronic, magnetic, optical and thermoelectric properties", International Journal of Energy Research, 44: 10179-10191, (2020).
- [42] Ullah, R., Ali, M.A., Murtaza, G., Khan, A., Mahmood, A., "Ab initio study for the structural, electronic, magnetic, optical, and thermoelectric properties of K₂OsX₆ (X = Cl, Br) compounds", International Journal of Energy Research, 44: 9035–9049, (2020).

- [43] Ullah, R., Ali, M.A., Katubi, K.M., Alsaiari, N.S., Abualnaja, K.M., Verma, A.S., Murtaza, G.,
 "Modeling of bulk modulus of A₂BX₆ (A= K, Cs, Rb, Tl, NH₄; B= tetravalent cation; X= F, Cl, Br, I) using semi-empirical model", Inorganic Chemistry Communications, 139: 109315, (2022).
- [44] Blaha, P., Schwarz, K., G. Madsen, G.K.H., Kvasnicka, D., Luitz, J., Laskowsk, R., Tran, F., Marks, L., "WIEN2k: An Augmented Plane Wave Local Orbitals Program for Calculating Crystal Properties", Technische Universitat Wien, Austria, ISBN 3-9501031-1-2, (2001).
- [45] Tran, F., Blaha, P., "Accurate band gaps of semiconductors and insulators with a semilocal exchange-correlation potential", Physical Review Letters, 102: 226401, (2009).
- [46] Blaha, P., Schwarz, K., Tran, F., Laskowski, R., Madsen, G.K.H., Marks, L.D., "WIEN2k: An APW+lo program for calculating the properties of solids", The Journal of Chemical Physics, 152: 074101, (2020).
- [47] Singh, D., Planes Waves, "Pseudo-Potentials and the LAPW Method", Kluwer Academic Publishers, Boston, Dortrecht, London, (1994).
- [48] Perdew, J.P., Burke, K., Wang, Y., "Generalized gradient approximation for the exchangecorrelation hole of a many-electron system", Physical Review B, 54: 16533-16539, (1996).
- [49] Perdew, J.P., Burke, S., Ernzerhof, M., "Generalized gradient approximation made simple", Physical Review Letters, 77: 3865-3868, (1996).
- [50] Murnaghan, F.D., "The Compressibility of Media under Extreme Pressures", Proceedings of the National Academy of Sciences, United States of America, (1944).