RESEARCH ARTICLE



EFFECT OF 5-NITRO-2-FURALDEHYDE ON CORROSION OF CARBON STEEL



Hittite University, Faculty of Engineering, Corum, 19030, Turkey.

Abstract: Evaluation of corrosion inhibitors for carbon steel in chlorinated environments is very important for some industrial plants. For this purpose, the inhibitory effect of 5-nitro-2-furaldehyde on the corrosion of carbon steel in aqueous solutions of 0.1 M NaCl and 0.1 M HCl was investigated. Cyclic voltammograms were taken to determine the electrochemical behavior of carbon steel in non-inhibitory and inhibitory environments. The corrosion rates of carbon steel in the presence of 5-nitro-2-furaldehyde in different concentrations (10, 20, 50 and 100 ppm) were measured by the Tafel Polarization method. As the inhibitor concentration increased, no significant change was detected in the 0.1 M HCl medium. In the 0.1 M NaCl environment, the corrosion potential has shifted to values that are more positive and the corrosion current has been reduced. This indicates that the inhibitors form a film on the surface of metal in this environment and create resistance to corrosion. The best inhibitory activity was achieved with an inhibitor concentration of 100 ppm in 0.1 M NaCl medium.

Keywords: Corrosion, Inhibitor, Tafel Polarization, Carbon Steel.

Submitted: May 31, 2019. Accepted: August 27, 2019.

Cite this: Asan A. EFFECT OF 5-NITRO-2-FURALDEHYDE ON CORROSION OF CARBON STEEL. JOTCSB. 2019; 2(2): 137–42.

*Corresponding author. E-mail: <u>asanabdurrahman@hotmail.com</u>.

INTRODUCTION

Corrosion of metals and alloys can lead to pollution of the environment and loss of economy (1-3). Carbon steel is a widely used construction material in many industrial areas due to its low cost and excellent mechanical properties (4, 5). Carbon steel is used in exchangers, boilers, reactors, storage tanks, gas and oil transportation industry, etc. However, carbon steel is particularly vulnerable to corrosion in oil and gas production systems (6, 7). Although inhibitors are highly effective in corrosion and oil and gas production systems, the selection and application of inhibitors due to variable corrosive environments is complex (6, 8-10). However, in the event of corrosion of the steel in corrosive environments; studies to increase the corrosion resistance of the environment by applying inhibitor cataracts, cathodic protection, adding coating element, alloying element or changing corrosive environment. This method does not require change in the system and can be easily controlled (11-14). Corrosion inhibitors are mixtures used to protect metallic materials against corrosion, which can be applied to closed systems and generally prepared in certain formulas. The active ingredients are selected according to the conditions in the mixtures. The formula of the mixture is mostly patented. What is important, however, is the type and concentration of the active substance in the

mixture. The researchers carry out the selection of active substances. Many investigators have found that compounds with have a non-paired electron such as sulfur, nitrogen, and oxygen have a very good inhibitory candidates (15-18).

The inhibitor property of the 5-nitro-2furaldehyde compound, whose structure was given in Figure 1, is firstly investigated by this study.

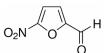


Figure 1. Structural formula of 5-nitro-2-furaldehyde.

EXPERIMENTAL

In the experiments, a 250 mL three-necked corrosion cell was used. Chemical composition

RESEARCH ARTICLE

of carbon steel given in Table 2 was placed in the middle neck of the cell as the working electrode. The working electrode is prepared by embedding it in a polyester resin with an open area of 1.0 cm². Before each test, the working electrode surface was polished with 2000-inch sandpaper under water. The electrode was washed with distilled water and placed in the experimental apparatus after treatment with ethyl alcohol. For measurement of the electrode potential, saturated calomel electrode (SCE) was used as the reference electrode. A platinum plate with 1.0 cm² surface area was used as the counter electrode for current measurement. In order to allow time for interaction between the working electrode and the inhibitor, working electrode was kept for 30 minutes in inhibitor contained solution before each electrochemical polarization. Tafel Polarization curves and cyclic voltammograms were obtained by using Ivium Technologies De Regent 178 5611 HW Eindhoven Ivium Compact Stat.

Table 1. Chemical Composition of Carbon Steel.

С	Mn	Ρ	Si	Cr	AI	Cu	Fe		
0.08	0.17	0.01	0.05	0.05	0.04	0.20	Rest		

Inhibition Efficiency was calculated according to the following equation.

Inhibition Efficiency % =

 $\frac{CR(without inhibitor) - CR(with inhibitor)}{CR(without inhibitor)} \times 100$

RESULTS AND DISCUSSION

The CV voltammogram of carbon steel obtained in 0.1 M NaCl medium is given in Figure 2. In anodic polarization with a scanning speed of 100 mV / s in the range of -1.5 V to 0.0 V, the anodic current passes in -1.2 V and ends at very low current at about -0.3 V. Carbon steel is passive until this potential. However, after this potential, the current is rapidly increasing and passivation occurs. The anodic current at 0.0 V is approximately 12 mA.

Tafel polarization method was used to determine the corrosion rate of carbon steel in 0.1 M NaCl medium containing 5-nitro-2-furaldehyde. Tafel Polarization curves were obtained with a scan rate 2 mV/s in the range of -1.5 V to 0.0 V. Tafel Polarization curves obtained in 0.1 M NaCl medium containing 10, 20, 50 and 100 ppm inhibitor and without inhibitor were overlapped and given in Figure 3.

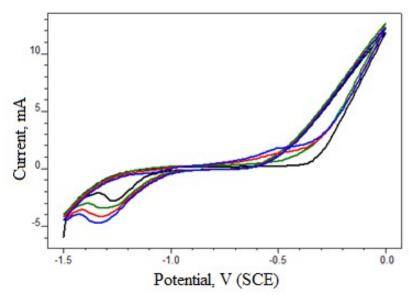


Figure 2. Cyclic voltammogram of Carbon Steel in 0.1 M NaCl.

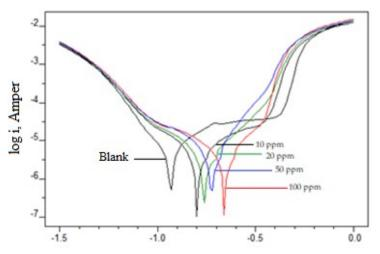


Figure 3. Tafel Polarization Curves of carbon steel in 0.1 M NaCl solution with and without inhibitor in different concentrations.

In all inhibitor concentrations, the corrosion potential of the steel was increased while the corrosion potential of the steel increased compared to the medium without inhibitor. As the inhibitor concentration increases, the corrosion potential of the corrosion potential is further reduced. This shows that the inhibitor slows down both the anodic reaction and the cathodic reaction. It was understood that 5nitro-2-furaldehyde behaves as a mixed inhibitor for carbon steel in this medium.

The polarization curves of the carbon steel obtained in 0.1 M HCl solution were given in Figure 4. The anodic current occurs at about - 0.7 V. There was a large increase in the anodic current after a very small increase of about 100-200 mV. It is understood that there is no passivity on the surface.

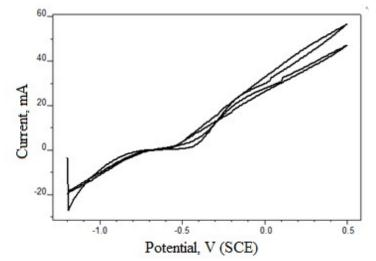


Figure 4. Cyclic voltammogram of Carbon Steel in 0.1 M HCl.

Tafel polarization curves obtained in 0.1 M HCl medium without inhibitor and containing inhibitor at different concentrations were overlapped and given in Figure 5. The curves in the hydrochloric acid medium without inhibitor and containing 10, 20, 50 ppm inhibitors are almost coincident. The curve obtained in the solution containing only 100

ppm inhibitor has a small increase in steel potential and a decrease in current.

In both corrosive environments, the corrosion parameters obtained by extrapolation of Tafel Polarization curves and the calculated inhibitor activity results were summarized in Table 2.

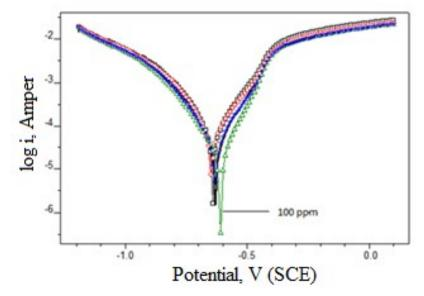


Figure 5. Tafel Polarization Curves of carbon steel in 0.1 M HCl solution with and without inhibitor in different concentrations.

	Concentration (ppm)	Ecor (mV)	Rp (ohm)	Corrosion Rate (mm/y)	Inhibition Efficiency%
	without	-950	9088	0.071	-
	10	-811	12050	0.032	54.9
0,1 M NaCl	20	-774	12180	0.014	80.3
	50	-742	12750	0.011	84.5
	100	-683	13124	0.010	85.9
	without	-665	643	0.5023	-
	10	-661	647	0.5009	0.3
0,1 M HCI	20	-658	648	0.5010	0.3
	50	-657	651	0.4995	0.5
	100	-619	687	0.4321	7.0

 Table 2. Carbon steel corrosion parameters in corrosive environments.

As a result, while 5-nitro-2-furaldehyde did not provide significant inhibition efficiency in acidic medium, which is a corrosive environment, it has provided significant activity in the saline environment. The best inhibition efficiency was found to be 85.9% in 0.1 M NaCl medium containing 100 ppm inhibitor.

ACKNOWLEDGMENTS

This article was submitted as an oral presentation to the 13rd National Chemical Engineering Congress.

REFERENCES

1. Cost of corrosion in the USA. Anti-Corros Method M. 2000;47(3):141-.

2. Calculating the cost of corrosion. Mater World. 1999;7(3):130-.

3. De Baere K, Verstraelen H, Rigo P, Van Passel S, Lenaerts S, Potters G. Reducing the cost of ballast tank corrosion: an economic modeling approach. Mar Struct. 2013;32:136-52.

4. Agi A, Junin R, Rasol M, Gbadamosi A, Gunaji R. Treated Rhizophora mucronata tannin as a corrosion inhibitor in chloride solution. Plos One. 2018;13(8).

5. LaBrosse M, Erickson D. The Pursuit of a Green Carbon Steel Corrosion Inhibitor-Part 2. Mater Performance. 2014;53(9):48-52.

6. Askari M, Aliofkhazraei M, Ghaffari S, Hajizadeh A. Film former corrosion inhibitors

for oil and gas pipelines - A technical review. J Nat Gas Sci Eng. 2018;58:92-114.

7. de Souza ADN, Rossi CGFT, Dantas TND, de Souza MAF, de Lima DF, Menezes FG, et al. Efficiency of the Heterocycle Isatin Loaded in Microemulsions as Corrosion Inhibitor for Mild Steel in Saline Medium. Quim Nova. 2017;40(7):760-8.

8. Adewuyi A, Oderinde RA. Synthesis of hydroxylated fatty amide from underutilized seed oil of Khaya senegalensis: a potential green inhibitor of corrosion in aluminum. J Anal Sci Technol. 2018;9.

9. Mohamed S, Meliani MH, Khaled E, Fares C, Benghalia MA. Corrosion Effects and Green Scale Inhibitors in the Fracture Mechanics Properties of Gas Pipelines. Struct Integr Life. 2017;17(1):25-31.

10. Olajire AA. Corrosion inhibition of offshore oil and gas production facilities using organic compound inhibitors - A review. J Mol Liq. 2017;248:775-808.

11. Abdallah M, Altass HM, AL Jahdaly BA, Salem MM. Some natural aqueous extracts of plants as green inhibitor for carbon steel corrosion in 0.5 M sulfuric acid. Green Chem Lett Rev. 2018;11(3):189-96.

12. Abdallah M, Hegazy MA, Alfakeer M, Ahmed H. Adsorption and inhibition performance of the novel cationic Gemini surfactant as a safe corrosion inhibitor for carbon steel in hydrochloric acid. Green Chem Lett Rev. 2018;11(4):457-68.

13. Afia L, Benali O, Salghi R, Ebenso EE, Jodeh S, Zougagh M, et al. Steel Corrosion Inhibition by Acid Garlic Essential Oil as a Green Corrosion Inhibitor and Sorption Behavior. Int J Electrochem Sc. 2014;9(12):8392-406.

14. Abiola OK, Otaigbe JOE, Kio OJ. Gossipium hirsutum L. extracts as green corrosion inhibitor for aluminum in NaOH solution. Corros Sci. 2009;51(8):1879-81.

15. Asan A, Kabasakaloglu M, Işıklan M, Kılıç Z. Corrosion inhibition of brass in presence of terdentate ligands in chloride solution. Corros Sci. 2005;47(6):1534-44.

RESEARCH ARTICLE

16. Branzoi F, Branzoi V. Investigation of Some Nonionic Surfactants as Corrosion Inhibitors for Carbon Steel in Sulfuric Acid Medium. Int J Electrochem Sc. 2017;12(8):7638-58.

17. Harvey TJ, Walsh FC, Nahle AH. A review of inhibitors for the corrosion of transition metals in aqueous acids. J Mol Liq. 2018;266:160-75.

18. Alvarez PE, Fiori-Bimbi MV, Neske A, Brandan SA, Gervasi CA. Rollinia occidentalis extract as green corrosion inhibitor for carbon steel in HCl solution. J Ind Eng Chem. 2018;58:92-9.