Ekonomi

journal homepage: https://dergipark.org.tr/ekonomi

Lean manufacturing application in the frozen goods industry

^{a*} Aleksandar Erceg

^a Josip Juraj Strossmayer University of Osijek, Faculty of Economics in Osijek, Trg Ljudevita Gaja 7, HR-31000 Osijek, Croatia



ARTICLE INFO	ABSTRACT
<i>Keywords:</i> Lean manufacturing Application Processes Improvement Competitiveness	The long-standing producer's market, in which the selling price was the sum of costs and desired profit, has been transformed by globalization into a buyer's market, where profit is the difference between the realized selling price and the production costs. Therefore, every company must approach the reduction of operating costs and the optimal use of the resources at its disposal. Lean thinking can help companies in reducing business costs and increasing productivity. Lean companies can improve their processes and increase their competitiveness in the market. The paper aims to present lean thinking implementation in manufacturing companies to improve procedures and increase competitiveness. Based on proposed improvements to business processes, Frozen Ltd. saved time and costs, making it more company perform its business processes better. The company needs to continue with its efforts to use lean since this is not a single event but a journey.

I. Introduction

Throughout history, companies tried to be competitive in the the 1950s. The TPS was founded on the desire for product organization the competition have an opportunity to maintain and improve their (Bhasin, 2011). business and market position (Piškor & Kondić, 2010). The goal of and lean manufacturing (thinking) is essential for companies before (Figure 1) they decide to implement lean.

competitiveness. The first part of the paper presents the lean thinking waste reduction (Bittencourt et al., 2019). approach to improving a company's operations. The second empirical conclusions and recommendations for further research.

2. Literature Review

market using different strategies and business models. One of the in an uninterrupted flow and was not influenced by the long production essential characteristics of the worldwide economy is the extremely flows to achieve efficiency (Melton, 2005). LT is a collection of different swift shifts imposed by the wealthiest countries, and the less methods and philosophies for generating maximum user value through developed countries follow them "in step". Changes in the global waits and waste reduction (Womack & Fitzpatrick, 1999; Womack & markets, advancements in technologies in all areas, new competitors, Jones, 2003). It pursues to change the company's values and philosophy increased demand of buyers, and new requirements and limitations of fundamentally, ultimately changing its culture and behavior (Smith et target markets influence a new style of managing business systems, al., 2012). LM is usually connected with big companies' projects to stay where management must find practical and quick solutions. Only competitive in the market (Rajenthirakumar & Thyla, 2011), and as a companies that constantly enhance their businesses and stay ahead of result, companies that implement LT become increasingly competitive

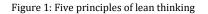
For LT implementation, the company needs to meet five principles every company is apparent: to live and succeed, which means of LT (value, flow, value flow, retreat, and perfection) (Womack & Jones, producing what the market wants, with affordable-market prices and 2003) as follows: a) identify the value for the end-user; b) define value high quality, and required delivery times, while continuously flow as a set of specific activities essential to carry a product through an satisfying the customer and other interested parties. One of the internal value chain; c) flow denotes the value creation steps; d) possible tools and/or approaches is lean thinking. Lee-Mortimer withdrawal is planned; and e) perfection denotes constant efforts to (2006) concluded that knowing the distinctions between traditional advance the process. Those five principles can be presented graphically.

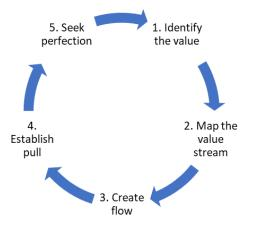
Additionally, to use LT tools and methods, a change in work The paper aims to present lean thinking applications in environments is needed, as a readiness to adjust approaches and manufacturing to improve a company's procedures and increase mentalities and a forward-looking attitude to new technologies for

Researchers (Vinodh et al., 2010; Marques et al., 2018) defined LM part presents the application of the lean approach in a manufacturing as a continuous improvement system for the integration of daily work in company in Croatia. The third and final part of the paper provides the production and delivery of products, services, and information with the main aim of waste identification that influences the production flow, quality, delivery times, and cost. Researchers (Santos et al., 2017; Carvalho et al., 2018) define LM as integrating socio-technical systems to remove waste by minimizing and reducing the variability of suppliers Lean thinking-LT and lean manufacturing-LM represent an and customers. This definition states and confirms the research improved Toyota production system-TPS which was used in Japan in (Womack & Jones, 2003; Doiro et al., 2017) that wastes in production

^{*} Corresponding author. E-mail address: aleksandar.erceg@efos.hr (A. Erceg).

Received: 30 September 2022; Received in revised from 10 October 2022; Accepted 10 October 2022

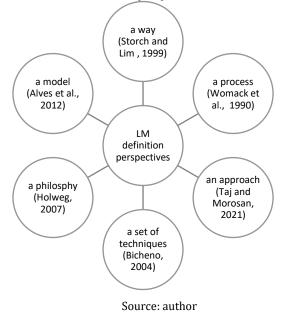




Source: Karuppan et al., 2016: 201

include unnecessary transport, inventory, defects, waiting, overproduction, movements, and overprocessing. In other words, the foundation of the LM is focused on designing actions that provide value to the buyer, methodical detection, waste removal, and continuous improvement of the production environment for productivity increase (Erceg & Dotlić, 2014). Due to the many studies, different researchers defined LM, which can be seen from different perspectives. (Figure 2)

Figure 2: Different LM definition perspectives



Implementing LM enhances the production process and boosts the employee's job satisfaction (Sing et al., 2020). LM represents the company's methodology to reduce waste in its manufacturing processes (Kumar et al., 2022). The base is in minimalizing product costs in the production process, whether in the design or manufacturing phase (Womack & Fitzpatrick, 1999; Womack & Jones, 2003; Alavi, 2003). For LM implementation, companies must utilize a methodology with critical elements such as operations (Troncoso, 2018) and integrated management systems (Jimenez et al., 2018) dedicated to improving their performance. LM was initially developed for the auto industry. It is now widely used in different engineering and assembly industries, but there are not many studies about its implementation in the food industry (Jimenez et al., 2019).

Previous studies found successful LM implementation in among other banks (Hidayati et al., 2019), the building sector (Li et al., 2020), the health sector (Erceg et al., 2020), pharmaceuticals (Sieckmann, 2018), shipbuilding (Storch and Lim, 1999; Sharma and Gandhi, 2017), and in high education institutions (Balzer et al., 2016). LM can be used in all companies, no matter if they are public or private (Samuel et al., 2015), no matter their size (Hu et al., 2015), and in all aspects of their operations (Zhu et al., 2018). Companies implementing LM have become increasingly competitive (Bhasin, 2011). Research has shown that if a company implements LM, it has three times greater chances of becoming a leader in its industrial sector (Hertzler, 2013). In their discussion on LM, researchers (Slack et al., 2019) conclude that LM endeavors to meet immediate market demand with demanded guality and without waste. In other words, the product and service flow consistently deliver what the buyer wants (level of quality) when needed, in the required quantities, where it is needed, and with the lowest cost.

LM is a popular and valuable tool for most production and service companies to fight activities that do not bring value to the final customer (Nandakumar et al., 2020). The main reason for companies to implement LM is to gain and keep market competitiveness and improve product productivity and quality (Palange & Dhatrak, 2021). The main components of the LM are shown in Figure 3.

Figure 3: LM components



Source: adapted from Kumar et al., 2022

LM tools are valuable in every situation where there is a correct tool selection, genuine collected data, and employees with a positive attitude to draw out and recognize the necessary changes in their working culture and methods, which will result in an improved working environment (Kolla et al., 2019). Some of the LM tools are shown in Figure 4.

Figure 4: Various tools in LM



Source: adapted from Palange and Dhatrak, 2021

LM can be seen as a strategy for investing less in the production inputs and receiving increased productivity and product quality as outputs with better customer relationships and after-sales services (Bayou & Korvin, 2008). Researchers concluded that the techniques and tools used for LM have a goal of eliminating waste (Gamage et al., 2016; Nawanir et al., 2016) and all activities that do not add value to the process (production or service) in all stages of manufacturing companies (Yang et al., 2011; Jasti & Kodali, 2016) and the supply chain (Gamage et al., 2016; Pullan et al., 2013). LM aims to secure excellent value for customers through holistic process optimization in the whole organization and the organization's supply chain (Hu et al., 2015). Another study (Žvorc, 2013) points out that lean companies are focused on (i) the customer because goals and strategies are outlined based on his/her wishes; (ii) continuous changes and process improvements; (iii) towards spotting problems and solving them permanently (iv) innovation; (v) shaping the organizational structure determined during customer value; (vi) the standardization of work. Reaching LM is an ongoing journey, not just a single event with a destination (Womack and Jones, 2003; Bicheno, 2004). Therefore, the last step in reaching LM is constantly improving to achieve perfection. Companies must constantly evaluate the value they provide to their buyers and improve the processes to lower the time and effort involved, space used, cost level, and errors (Erceg et al., 2020).

3. Research methodology

Information and data for the research in this paper were collected and analyzed to propose process improvement based on LM tools. The primary LM tool used for the research was value stream mapping (VSM). In the research, a value stream is defined as a set of specific activities needed to take products through the business' three crucial management duties: problem solving, information management, and physical transformation (Sundar et al., 2014). VSM maps all material and information flow needed for activities coordination of all parties. VSM starts with mapping the status of the material flow and activities during the processes (Palange & Dhatrak, 2021). Its visual representation helps identify value-adding and non-value activities (Rother & Schock, 1999). Furthermore, the simulation model can evaluate the improved activities before implementation (Abdulmalek & Rajgopal, 2007). McDonald et al. (2002) state that a simulation tool in VSM is necessary to predict the level throughout.

Process flow mapping and time-value mapping (Melton, 2005) were used for research conducted to record results in this paper and to test the hypothesis that the lean methodology helps the company in becoming better at performing its business processes.

4. Results and discussions

Production company Frozen Ltd. produces, sells, and distributes frozen food and ice cream. It sells its products in the retail, wholesale, and HoReCa channels. The company has more than 800 employees and an annual turnover of more than 100 million EUR. The company sells its products by receiving customer orders through different trade channels. Orders are then commissioned within 48 hours and delivered with their transport to the points of sale. At sales points in the stores with a usable area of less than 200 m², in restaurants and coffee bars from the HoReCa channel, sales are made directly from company trucks according to the available assortment and quantities in the truck on that day. The trucks are driven by employees classified as driver-salesman who have an additional team member (assistant stacker) on the truck. The structure of their monthly earnings is a combination of a fixed part of the income with an incentive supplement in the form of a percentage of the sales revenue. In addition to sales tasks, the drivers salesmen are responsible for taking taking care of the inventory on the truck, replenishing the inventory, administration related to the delivery of delivery notes, delivery of cash payments from customers, and preparation of documentation for tomorrow's daily tour route. Their daily activities are shown in Table 1 as a percentage of working days.

Warehouse	Administration	Distribution	Sales	Total
25%	10%	30%	35%	100%

Sales account for only 30% of daily activities, making it impossible for employees to be productive. This paper analyzes only part of the Frozen Ltd. sales process. It examines sales at the sales points in the store channel (stores with less than 200 m² usable areas) and the HoReCa channel (restaurants and coffee bars). The driver-salesman daily visit structure to the sales point is shown in Tables 2 and 3.

In previous tables, one can see that there are waste activities driver-salesman can, with an average duration of the sales process of 25 minutes, visit only 8 to 10 sales points per day to sell and deliver goods. After analyzing the previously presented process within the company, a process of reorganizing sales and distribution in the company started by applying the Kaizen principles:

1. Identification of the problems: Combining the functions of the driver, delivery person, storekeeper, and seller in one driversalesman does not achieve the desired results in sales or distribution. There is not even an answer to the growing number of sales points in the growing range of products.

2. Analyzing current processes: Insufficient results were detected in sales, the number of daily deliveries, the physical load of drivers, and safety at work due to overload.

3. Creation of solutions: The need to separate the process of storing and loading goods from sales and distribution operations is determined. The working place driver-salesman is terminated, and three new positions are created: sales representative, driver-delivery man, and assistant warehouse worker (Table 4). Workers employed as the assistant stacker on a truck are reassigned to an assistant warehouse worker position. On the wave of computerization, the company invests in acquiring software solutions for sales support, warehouse inventory management, electronic delivery of orders, and transport management systems.

4. Testing of the solution: A pilot project was organized for a trial period of 60 days. Two working specifications covering two workplaces are defined: sales representative and delivery driver. The dynamics of the process are defined in such a way that the sales representative visits the customers according to a predefined schedule of visits, takes orders through a personal digital assistant (PDA), and sends them electronically. The total ordered quantities are cumulated and placed in the warehouse at the end of each working day. During the night shift, total quantities of products are ordered and loaded onto trucks. In the morning, the driver picks up a handheld device loaded with information about delivery locations and delivers according to the most economical tour schedule defined by the transportation management system. When delivering the goods, the driver prints the shipping slips in 3 copies on each truck's portable dot matrix printer.

5. Measurement and analysis of the results: After a 60-day trial period, an increase in daily orders from 12 to an average of 30 orders per day was determined, and the same number of deliveries to sales points.

6. Standardization of solutions: Solutions from the trial period are permanently adopted along with standardization of new processes, education, and familiarization of all organization members with new standards to avoid process delays.

Table 2. Structure of sales tour of the driver-salesman in minutes before LM implementation

Step	Activity	Time	Activity type	Waste type
1	Getting orders	3 min	Value	
2	Checking the customer's internal creditworthiness	1 min	Value	
3	Agreement on terms of delivery and payment	1 min	Waste	Waiting
4	Order preparation with an assistant stacker on the truck	5 min	Value	
5	Order correction with the customer based on available stock	1 min	Waste	Overprocessing
6	Manual printing of the delivery notes in three copies	3 min	Value	
7	Unloading the order at the point of sale	1 min	Value	
8	Control of conformity of ordered and delivered goods	2 min	Value	
9	Verification of documentation	1 min	Value	
10	Acceptance of the return of goods due to damage or expiration date	2 min	Waste	Overprocessing
11	Printing of documentation for the return of goods in three copies	3 min	Waste	Overprocessing
12	Storage of returns in truck	1 min	Waste	Overprocessing
13	Preparing the cart for delivery	1 min	Value	
14	Closing the storage area of the truck	1 min	Value	
	Total time	25 min		

Table 3. Structure of daily activities of the driver-salesman in minutes before LM implementation

Step	Activity	Time	Activity type	Waste type
1	Receiving a daily activity schedule from the transport officer	5 min	Waste	Unnecessary movements
2	Visual inspection of the truck's condition	2 min	Value	
3	Control of ordered goods to replenish truck stock	30 min	Value	
4	Correction of documentation due to deficiencies in the preparation of ordered quantities	8 min	Waste	Defects
5	Replenishment of the truck with the ordered quantities	45 min	Value	
6	Driving along the agreed route - total time spent in active driving	180 min	Value	
7	Ordering process - total daily time spent in the sales process	210 min	Value	
8	Daily fuel tanking	15 min	Waste	Overprocessing
9	Daily rest	45 min	Value	
10	Handing over cash from cash sales to the cashier	15 min	Value	
11	Submission of documentation to the administrator and deregistration of sold items	15 min	Value	
12	Creation of a template of the required quantities to replenish the truck	30 min	Value	
	Total time	600 min		

Table 4. LM workplaces optimization

Old working place - termination New working place - establishm	
 Deinen auf ann an	Sales representative
Driver – salesman	Delivery driver
Assistant stacker on truck	Assistant warehouse worker

_

_

An analysis of the company's sales and logistics distribution processes was carried out, neuralgic points were defined, and steps were proposed that are believed to improve the process. The 5S tool was used to analyze each procedure within an individual process, eliminating waste in the process. In the distributive part of the process, the method of stacking goods is standardized. This was done with the presence of Kanban elements that refer to the markings of storage slots inside the truck and the marking of the assortment and storage space with colors (frozen vegetables are green, fish are blue, family ice cream is orange, impulse ice cream is yellow, dough is brown). The company invested in acquiring programs for sales support, warehouse inventory management, electronic delivery of orders, and transport management systems. Actions related to the daily organization of drivers' and sales representatives' activities are avoided by automated processing and preparation by sales managers and dispatchers. Since the credit checks and payment terms are predefined by the sales support tool, there is no need to conduct these activities. Correction of the order with the customer by the driver based on the available stock is no longer necessary since the sales representative has information about the availability of the goods in the PDA and the goods assembled and ordered the day before being delivered. The time needed to print orders in 3 copies is reduced to the time needed to print delivery notes. It does not represent a waste of time because the ordered goods are prepared simultaneously according to the order. The return policy for damaged or expired goods is changed so that Frozen Ltd. no longer physically accepts the return but approves a 50% reduction in the deadline, with the possibility of a complete write-off of the goods in case they are not sold by the legal deadline. Drivers are no longer required to fill up with fuel daily, and the transport management

system controls potential fraud in the consumer segment. After the changes, the new, improved value stream is shown in Tables 5 and 6.

In the sales channel, separating the sales process through the new position of sales representative resulted in increased productivity in the form of an increase in the share of working time spent in sales activities from 35% to 63% of daily work activities. The number of daily orders of the sales representative grew from 12 to 35, which is 150%. In the distribution channel, the exemption of drivers from obligations related to sales activities significantly increases productivity in the distribution process. The share of distribution activities in the daily working activities has increased from 35% to 50%. The number of daily deliveries increased from 12 to 30, which is an increase of 150%. Although the different working place was established, there are still savings in the time needed for one visit (from 25 to 11 minutes per salesman and a total of 11 minutes for delivery).

As a result of LM implementation, the company Frozen Ltd. improved the sales-distribution process through productivity growth. The observed changes represent an opportunity to improve the selection process during employment since the separation of competencies enables selection according to the narrower specialization and skills required by each of the separated workplaces. Additionally, these changes help companies increase their market reputation by improving corporate culture (Esenyel, 2020) since the LM influences the company culture and the worker's approach toward it (Erceg & Dotlić, 2014). Changes resulting from the LM implementation in Frozen Ltd. and the investments in IT positively impact the growth of the company's business operations. These investments in IT (i.e., sales support, warehouse management) impact sales increase as seen in previous research (Işık, 2013), and their impact is higher when combined with LM implementation, as was the case in Frozen Ltd.

Table 5. Structure of activities of the sales representative in minutes after LM implementation

Step	Activity	Time	Activity type	Waste type
1	Visual control of the point of sale, stacking, and replenishment	5 min	Value	
2	Receiving the order	5 min	Value	
3	Creation of an order for the approval of damaged/goods before the deadline	1 min	Value	
	Total time	11 min		

Drivers spend 50% of their daily working time in the delivery process, 35% in active driving, 5% of their working time in mandatory rest, and 10% in administrative work. The number of deliveries to sales points increased from 12 to an average of 30 deliveries per day (a 150% increase). After the implemented changes, the new, improved value stream is shown in Tables 7 and 8.

Table 7. Structure of activities of the driver in minutes after LM implementation

Step	Activity	Time	Activity type	Waste type
1	Preparation of goods for delivery to the point of sale	5 min	Value	
2	Control of delivered goods with the customer	3 min	Value	
3	Printing of delivery notes	1 min	Value	
4	Preparing the cart for delivery	1 min	Value	
5	Closing the storage area of the truck	1 min	Value	
	Total time	11 min		

Table 8. Structure of drivers' daily activities

Administration	Driving	Distribution	Obligatory rest	Total
10%	35%	50%	5%	100%

5. Conclusion

The significance of the LT and LM has been shown and proved in different academic and professional studies worldwide. This has been the case in both production and the service sector, whether private or public. LM can be applied in all processes in all industries. The main challenge is whether the company implementing LM knows its processes, what buyers perceive as a value, how the company operates, and what needs improvement. Companies have several different LM tools that can be used during this process. The tool they will use mainly answers their needs and potential knowledge regarding using it. Reaching LM is an ongoing journey, not just a single event with a destination; thus, companies need to keep working toward improving their processes.

The application of LM was presented in a Croatian frozen goods manufacturing company. For the implementation of the LM, the company applied LM tools and analyzed every process within the sales and distribution department in detail. By applying LM principles, redundant processes are eliminated, and because of the LM implementation, the company decided to separate the driver and sales representative functions. The LM application showed significant improvement and gave company savings and better workforce utilization, resulting in better sales results. These results showed that LM could help the company adapt to market changes, gaining and/or increasing competitiveness in the market. Therefore, the company should continue with its efforts in implementing LM in other business processes based on the results of improved sales and distribution processes. Research results confirm previous studies (i.e., Alves et al., 2012; Hidayati et al., 2019; Palange & Dhatrak, 2021) conclusion that LM can significantly improve business processes and increase competitiveness in the market in increasingly challenging environments.

Further research on LM in Croatia is more than needed not only in manufacturing companies but also in the service sector. Additionally, conducting another research on the company in five years is recommended to review its improvements, check if the company has used LM in other parts (i.e., production), and see if there are additional benefits of LM.

References

Abdulmalek, F.A., and Rajgopal, J. (2007). Analyzing the benefits of lean manufacturing and value stream mapping via simulation: A process sector case study, International Journal of Production Economics, 107(1): 223–236. doi.org/10.1016/j.ijpe.2006.09.009.

Alavi, S. (2003). Leaning the right way, IEE Manufacturing Engineer, 82: 32–35.

Alves, A.C., Dinis-Carvalho, J., and Sousa, R.M. (2012). Lean production as promoter of thinkers to achieve companies' agility, The Learning Organization, 19(3): 219-237.

Balzer, W.K., Francis, D.E., Krehbiel, T.C., and Shea, N. (2016). A review and perspective on Lean in higher education, Quality Assurance in Education, 24(4): 442-462. doi.org/10.1108/QAE-03-2015-0011.

Bayou, M. E., and Korvin, A. (2008). Measuring the leanness of manufacturing systems: a case study of Ford Motor Company and General Motors, Journal of Engineering and Technology Management, 25(4): 287-304.

Bhasin, S. (2011). Improving Performance through Lean, International Journal of Management Science and Engineering Management, 6(1): 23-36.

Bicheno, J. (2004). The Lean Toolbox, Buckingham: PICSIE Books Bittencourt, V. L., Alves, A.C., and Leao, C.P. (2019). Lean Thinking contributions for Industry 4.0: a Systematic Literature Review, IFAC PapersOnLine, 52(13): 904-909. Carvalho, F., Santos, G., and Gonçalves, J. (2018). The disclosure of information on Sustainable Development on the corporate website of the certified Portuguese organizations, International Journal of Quality Research, 12(1): 253–276. doi.org/ 10.18421/IJQR12.01-14.

Doiro, M., Fernández, J.F., Félix, M.J., and Santos, G. (2017). ERP - machining centre integration: a modular kitchen production case study, Procédia Manufacturing, 13: 1159–1166.

Erceg, A., and Dotlić, P. (2014). Primjena racionalnog poslovanja u prodajnoj tvrtki. Poslovna izvrsnost, 8(1): 105-122.

Erceg, A., Dotlić, P., & Aleksijević, A. (2020) Lean thinking in healthcare – review and current situation in Croatia, Journal of Ekonomi, 2(2): 86-90.

Esenyel, V. (2020) Key Elements of Corporate Reputation, Journal of Ekonomi, 2(2): 76-79.

Gamage, P., Jayamaha, N.P., and Grigg, N.P. (2016). Acceptance of Taguchi's quality philosophy and practice by Lean practitioners in apparel manufacturing, Total Quality Management & Business Excellence, 28(11-12): 1-17.

Hertzler (2013). Aberdeen Lean Six Sigma Benchmark < https://www.hertzler.com/wp-

content/uploads/2013/06/Hertzler_Aberdeen_Lean_Six_Sigma_Bench
mark_Report.pdf> (accessed 22 September 2022)

Hidayati, J., Tarigan, U.P., and Tarigan, U.P. (2019). Implementation of Lean Service to Reduce Lead Time and Non Value-Added Activity in a Banking Institution. IOP Conference Series: Materials Science and Engineering, 505. doi.org/10.1088/1757-899X/505/1/012076.

Holweg, M. (2007). The genealogy of lean production, Journal of Operations Management, 25(2): 420-437.

Hu, Q., Mason, R., Williams, S.J., and Found, P. (2015). Lean Implementation within SMEs: A Literature Review, Journal of Manufacturing Technology Management, 26(7): 980–1012.

Işık, C. (2013). The Importance of Creating a Competitive Advantage and Investing in Information Technology for Modern Economies: an ARDL Test Approach from Turkey, Journal of the Knowledge Economy, 4(4): 387–405. doi.org/10.1007/s13132-011-0075-2.

Jasti, N.V.K., and Kodali, R. (2016). An empirical study for implementation of Lean principles in Indian manufacturing industry, Benchmarking: An International Journal, 23(1): 183-207.

Jimenez, G., Hernandez, L., Hernandez, H., Cabas, L., and Ferreira, J. (2018). Evaluation of Quality Management for Strategic Decision Making in Companies in the Plastic Sector of the Colombian Caribbean Region Using the TQM Diagnostic Report and Data Analysis. In Stephanidis C. (Ed.) HCI International 2018 – Posters' Extended Abstracts (pp. 273-280) New York: Springer Cham.

Jimenez, G., Santos, S., Sa, J.C., Ricardo, S., Pulido, J., Pizarro, A., and Hernandez, H. (2109). Improvement of productivity and quality in the value chain through lean manufacturing - a case study, Procedia Manufacturing, 41: 882-889. doi.org/10.1016/j.promfg.2019.10.011.

Karuppan, M. C., Dunlap, E. N., & Waldrum, M. R. (2016). Operations management in health care, New York: Springer

Kolla, S., Minufekr, M., and Plapper, M. (2019). Deriving essential components of lean and industry 4.0 assessment model for manufacturing SMEs, Procedia CIRP 2019, 81: 753–758.

Kumar, N., Hasan, S. S., Srivastava, K., Ahtkar, R., Yadav, R. K., and Chaubey, V. (2022). Lean manufacturing techniques and its Implementation: A review, Materials Today: Pro., 64(3): 1188-1192.

Lee-Mortimer, A. (2006). A lean route to manufacturing survival, Assembly Automation, 26(4): 265–272.

Li, S., Fang, Y., and Wu, X. (2020). A systematic review of lean construction in Mainland China, Journal of Cleaner Production, 257: 120581.

Marques, C., Lopes, N., Santos, G., Delgado, I., and Delgado, P. (2018). Improving operator evaluation skills for defect classification using training strategy supported by attribute agreement analysis, Measurement, 119: 129–141. McDonald, T., Van Aken, E.M., and Rentes, A.F. (2002). Utilizing simulation to enhance value stream mapping: a manufacturing, case application, International Journal of Logistics, Research and Applications, 5(2): 213–232.

Melton, T (2005). The Benefits of Lean Manufacturing – What Lean Thinking has to Offer the Process Industries, Chemical Engineering Research and Design, 83(6): 662-673. https://doi.org/10.1205/cherd.04351

Nandakumar, N., Saleeshya, P.G., and Harikumar, P. (2020). Bottleneck identification and process improvement by lean Six Sigma DMAIC Methodology, Materials Today Proceedings, 24(2): 1217– 1224. doi.org/10.1016/j.matpr.2020.04.436.

Nawanir, G., Lim, K.T., and Othman, S.N. (2016): Lean manufacturing practices in Indonesian manufacturing firms, International Journal of Lean Six Sigma, 7 (2): 149-170.

Palange, A., and Dhatrak, P. (2021). Lean manufacturing a vital tool to enhance productivity in manufacturing, Materials Today: Proceedings, 46: 729-736. doi.org/ 10.1016/J.MATPR.2020.12.193.

Piškor, M. and Kondić, V. (2010). Lean production kao jedan od načina povećanja konkurentnosti hrvatskih poduzeća na globalnom tržišta, Tehnički Glasnik, 4(1-2): 37-41.

Pullan, T.T., Bhasi, M., and Madhu, G. (2013). Decision support tool for Lean product and process development, Production Planning & Control, 24(6): 449-464.

Rajenthirakumar, D., and Thyla, P. R. (2011). Transformation to Lean Manufacturing by an Automotive Component Manufacturing Company, International Journal of Lean Thinking, 2 (2): 1-13.

Rother, M., and Shook, J. (1999). Learning to See: Value Stream Mapping to Add Value and Eliminate Muda, Brookline: The Lean Enterprise Institute, Inc.

Samuel, D., Found, P., and Williams. S. J. (2015). How Did the Publication of the Book 'the Machine That Changed the World' Change Management Thinking? Exploring 25 Years of Lean Literature, International Journal of Operations & Production Management, 35(10): 1386–1407.

Santos, D., Rebelo, M., and Santos, G. (2017). The Integration of certified Management Systems. Case Study – Organizations located at the district of Braga, Portugal, Procedia Manufacturing, 13: 964–971. doi.org/10.1016/j.promfg.2017.09.168

Sharma, S., and Gandhi, P.J. (2017). Scope and Impact of Implementing Lean Principles & Practices in Shipbuilding, Procedia Engineering, 194: 232-240. doi.org/10.1016/j.proeng.2017.08.140.

Sieckmann, F., Ngoc, H.N., Helm, R., and Kohl, H. (2018). Implementation of lean production systems in small and mediumsized pharmaceutical enterprises, Procedia Manufacturing, 21: 814-821. doi.org/10.1016/j.promfg.2018.02.188.

Singh, B., Garg, S. K., Sharma, S. K., and Grewal, C. (2010). Lean implementation and its benefits to production industry, International Journal of Lean Six Sigma, 1(2); 157–168. doi.org/10.1108/20401461011049520.

Slack, N., Brandon-Jones, A., and Burgess, N. (2019). Operations Management, 9th Edition, London: Pearson

Smith, G., Poteat-Godwin, A., Harrison, L. M., and Randolph, G. D. (2012). Applying Lean principles and Kaizen rapid improvement events in public health practice, Journal of Public Health Management Practice, 18(1): 52–54. doi.org/ 10.1097/PHH.0b013e31823f57c0.

Storch, R.L., and Lim, S. (1999). Improving flow to achieve lean manufacturing in shipbuilding, Production Planning & Control, 10(2): 127-137. doi.org/10.1080/095372899233280.

Sundar, R., Balaji, A.N., and SatheeshKumar, R.M. (2014). A Review on Lean Manufacturing Implementation Techniques, Proceedia Engineering, 97: 1875-1885.

Taj, S., and Morosan, C. (2011). The impact of lean operations on the Chinese manufacturing performance, Journal of Manufacturing Technology Management, 22(2): 223-240. Troncoso, A., Neira, D., Ortíz M., Jiménez, G., and Hernández, H. (2018). Using Discrete-Event-Simulation for Improving Operational Efficiency in Laboratories: A Case Study in Pharmaceutical Industry. In Tan, Y., Shi, Y., and Tang, Q. (Eds.), Advances in Swarm Intelligence. ICSI 2018. Lecture Notes in Computer Science; (pp. 440-451), New York: Springer Cham.

Vinodh, S., Arvind, K.R., and Somanaathan, M. (2010). Application of value stream mapping in an Indian camshaft manufacturing organization, Journal of Manufacturing Technology Management, 21 (7): 888-900. doi.org/10.1108/17410381011077973.

Womack, J. P., and Fitzpatrick, D. (1999). Lean thinking for Aerospace: The Industry that can Afford its Future, Atlanta: Lean Enterprise Institute

Womack, J. P., and Jones, D. (2003). Lean Thinking, New York: Free Press

Womack, J., Jones, D., and Roos, D. (1990). The Machine that Changed the World, New York: Rawson Associates

Yang, M.G., Hong, P., and Modi, S.B. (2011). Impact of Lean manufacturing and environmental management on business performance: an empirical study of manufacturing firms, International Journal of Production Economics, 129 (2): 251-261.

Zhu, X., Yuan, Q., and Zhang, W. (2018). Inventory Leanness, Risk Taking, Environmental Complexity, and Productivity: A Mediated Moderation Model, Journal of Manufacturing Technology Management, 29 (7): 1211–1232. doi.org/10.1108/JMTM-03-2018-0082.

Žvorc, M. (2013). Lean menadžment u neproizvodnoj organizaciji, Ekonomski vjesnik: Review of Contemporary Entrepreneurship, Business, and Economic Issues, 26 (2): 695 – 709.



Aleksandar Erceg, Ph.D. (ORCID ID: 0000-0002-1141-1919) is an Associate Professor at the Faculty of Economics in Osijek, J.J. Strossmayer University of Osijek. He previously worked as the deputy purchasing manager at two local production companies in Osijek (Saponia d.d. and Kandit d.o.o.). He has published more than 30 scientific articles in peerreviewed journals. His research focuses on entrepreneurship, franchising, operations management, and lean thinking. Currently, he is teaching courses at undergraduate and graduate levels -Entrepreneurship, Franchising, Sourcing, and Operations Management.