

Pamukkale Üniversitesi Mühendislik Bilimleri Dergisi

Pamukkale University Journal of Engineering Sciences



A review on the current applications of genetic algorithms in mean-variance portfolio optimization

Ortalama-varyans portföy optimizasyonunda genetik algoritma uygulamaları üzerine bir literatür araştırması

Can Berk KALAYCI1*, Okkes ERTENLICE1, Hasan AKYER1, Hakan AYGOREN2

¹Department of Industrial Engineering, Faculty of Engineering, Pamukkale University, Denizli, Turkey. cbkalayci@pau.edu.tr, okkesertenlice@gmail.com, hakyer@pau.edu.tr

²Department of Business Administration, Faculty of Economics and Administrative Sciences, Pamukkale University, Denizli, Turkey. haygoren@pau.edu.tr

Received/Geliş Tarihi: 17.08.2016, Accepted/Kabul Tarihi: 11.01.2017

* Corresponding author/Yazışılan Yazar

doi: 10.5505/pajes.2017.37132 Review Article/Derleme Makalesi

Abstract

Mean-variance portfolio optimization model, introduced by Markowitz, provides a fundamental answer to the problem of portfolio management. This model seeks an efficient frontier with the best trade-offs between two conflicting objectives of maximizing return and minimizing risk. The problem of determining an efficient frontier is known to be NP-hard. Due to the complexity of the problem, genetic algorithms have been widely employed by a growing number of researchers to solve this problem. In this study, a literature review of genetic algorithms implementations on mean-variance portfolio optimization is examined from the recent published literature. Main specifications of the problems studied and the specifications of suggested genetic algorithms have been summarized.

Keywords: Portfolio management and optimization, Mean-variance model, Evolutionary algorithms, Genetic algorithm

Öz

Markowitz'in ortaya koymuş olduğu ortalama-varyans portföy optimizasyonu, portföy yönetimi problemine temel bir cevap vermiştir. Bu model, getirinin en büyüklenmesi ve riskin en küçüklenmesi gibi iki çakışan amaç arasındaki en iyi ödünleşimi ile bir etkin sınır aramaktadır. Bir etkin sınır belirleme probleminin NP-Zor olduğu bilinmektedir. Problemin karmaşıklığı nedeniyle, giderek artan sayıda araştırmacı bu problemi çözmek için genetik algoritmaları kullanmışlardır. Bu çalışmada, mevcut literatürdeki genetik algoritmaların ortalama-varyans portföy optimizasyonu uygulamaları incelenmiştir. Çalışılmış olan problemlerin ana özellikleri ve önerilen genetik algoritma karakteristikleri özetlenmiştir.

Anahtar kelimeler: Portföy yönetimi ve optimizasyonu, Ortalamavaryans modeli, Evrimsel algoritmalar, Genetik algoritma

1 Introduction: Portfolio optimization and mean-variance model

Investors' desire is to have a non-decreasing fund even if the market is losing value. It is not always possible to achieve this by investing on only one security. In a financial market, it is rare that all securities gain or lose value at the same time. Therefore, an investor should use a diversification strategy, such as forming a portfolio, to spread the risk among assets. The main question in portfolio management is to decide on the assets and weights for a better investment. A fundamental answer to the problem of portfolio management was given by the mean-variance model [1],[2]. Mathematical formulation of unconstrained portfolio optimization problem (UCPO) according to Markowitz's standard mean-variance approach is given as follows where parameter *N* represents the number of available assets, μ_i represents the expected return of asset i, σ_{ij} represents the covariance between asset and asset i and asset j, R^* represents the expected return at the desired level and variable w_i represent the proportion of asset i:

$$min \sum_{i=1}^{N} \sum_{j=1}^{N} w_i w_j \, \sigma_{ij} \tag{1}$$

Subject to:

$$\sum_{i=1}^{N} w_i \mu_i = R^*$$
 (2)

$$\sum_{i=1}^{N} w_i = 1 \tag{3}$$

$$0 \le w_i \le 1, \qquad i = 1, \dots, N \tag{4}$$

Equation (1) minimizes risk of the portfolio while equation (2) ensures that expected return (R^*) is at the desired level. Equation (3) guarantees that proportions add to one while the proportion of an asset neither can be less than zero nor can be greater than one (Equation (4)). In practice, it is possible to calculate an optimal solution for a particular data set with this formulation. Solving this formulation by varying values of the expected return, an efficient frontier can be found as a non-decreasing curve. This frontier represents the balance of expected return corresponding to risk that must be accepted. Figure 1 demonstrates a standard efficient frontier.

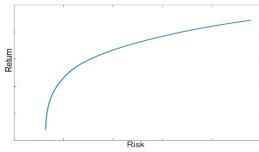


Figure 1: An example of standard efficient frontier.

The mean-variance model has been extended throughout the decade by introducing additional real-world constraints such as the cardinality constraints that impose a predetermined

limit on the number of assets (K) to be held in the portfolio and the quantity constraints which restrict the proportion of each asset in the portfolio to satisfy lower (ε_i) and upper (δ_i) bounds. The mixed integer nonlinear programming formulation of cardinality constrained portfolio optimization (CCPO) problem is given as follows with additional parameters; *K* representing the desired number of assets to be hold in the portfolio, ε_i representing the minimum proportion of asset i, δ_i representing the maximum proportion of asset iand z_i representing a binary variable whether or not an asset *i* is held in the portfolio [3]:

min
$$\lambda \left[\sum_{i=1}^{N} \sum_{j=1}^{N} w_i w_j \sigma_{ij} \right] - (1 - \lambda) \left[\sum_{i=1}^{N} w_i \mu_i \right]$$
 (5)
Subject to:
$$\sum_{i=1}^{N} w_i = 1$$
 (7)
$$\sum_{i=1}^{N} z_i = K$$

Subject to:

$$\sum_{i=1}^{N} w_i = 1 \tag{6}$$

$$\sum_{i=1}^{i=1} z_i = K (7)$$

$$\varepsilon_i z_i \le w_i \le \delta_i z_i \quad i = 1, \dots, N$$
 (8)

$$z_i \in (0,1)$$
 $i = 1, ..., N$ (9)

$$\begin{aligned}
\varepsilon_{i} z_{i} &\leq w_{i} \leq \delta_{i} z_{i} & i = 1, \dots, N \\
z_{i} &\in (0,1) & i = 1, \dots, N \\
0 &\leq w_{i} \leq 1, & i = 1, \dots, N
\end{aligned} \tag{8}$$

$$0 \le \varepsilon_i \le \delta_i \le 1, \quad i = 1, \dots, N$$
 (11)

Equation (6) and equation (10) are inherited from the original Markowitz formulation. Equation (7) guarantees that exactly *K* assets are hold in the portfolio while equation (8) restricts the proportion of an asset to be between predetermined values of minimum and maximum limits with decision variable defined in Equation (9). Equation (11) defines variable domains. The quadratic objective function given in equation (5) seeks the best trade-offs between two conflicting objectives, maximizing return and minimizing risk. In the equation (5), a λ parameter is used to trace the efficient frontier by gradually increasing the value of λ from 0 to 1. Thus, a weighted sum of two objectives is obtained. The resulting single objective aims to construct the cardinality constrained efficient frontier that represents the best balance of expected return and the risk that must be accepted since both objectives cannot be simultaneously achieved. Transaction costs are also considered as additional real life constraints in the literature [4]-[7]. It is not convenient to find an optimal efficient frontier in practice when real life constraints are taken into account. In fact, calculating an optimal portfolio for the standard mean-variance model is known to be NP-hard [8] since a classical quadratic optimization problem becomes NP-hard if a single cardinality constraint is added to the formulation [9]. Therefore, in the several computationally efficient literature. approaches have been developed in order to calculate the efficient frontier. Among those approaches, genetic algorithms (GA) is one of the most preferred algorithm for solving the problem. Metaxiotis and Liagkouras [10] presented a review of multi-objective evolutionary algorithms applied to portfolio management problem in a broad problem perspective. In this study, however, a comprehensive review of GA applications including single and multi-objective implementations specifically in mean-variance portfolio optimization is conducted. This aim of this review is to reveal the problem specifications considered and the key strategies of GA utilized to solve mean-variance portfolio optimization problem types.

Section 2 presents the genetic algorithm implementations for mean-variance portfolio optimization while Section 3

concludes the paper with a discussion of future research directions.

2 Genetic algorithms for mean-variance portfolio optimization

GA, firstly introduced by Holland [11], is a search method that can be modified to solve complex optimization problems. In GA, a set of iterative search procedures based on biological natural selection and genetic inheritance principals is executed. A population of solutions is updated over generations using selection, crossover and mutation strategies. Each individual that is evaluated in the population represents a potential solution to the problem in hand. Individuals form new individuals a stochastic transformation of individuals is achieved by genetic operators such as crossover and mutation. Crossover provides better solutions to be constructed from good solutions by a random, yet structured change of genetic materials. The role of mutation is to obtain lost or unexplored genetic materials, thereby preventing premature convergence and stuck in local optima. After several iterations, the algorithm converges a (near) optimal solution. Basic steps of the GA are given in Table 1.

Table 1: Basic steps of GA.

| Step | Procedure |
|------|---|
| 1 | Generate initial population. |
| 2 | Evaluate fitness of each individual in the population. |
| 3 | Select the set of individuals for applying genetic |
| | operators. |
| 4 | Apply genetic operators and evaluate new fitness |
| | values. |
| 5 | Form new generation according to fitness values. |
| 6 | Go to step 3 if termination criteria are not satisfied. |
| 7 | End evolution and report the results. |

Components of a typical GA are summarized below:

- Genetic representation (Encoding strategy): The solution of the problem that is formed by binary, integer or real numbers,
- Chromosome: A solution of encoding,
- Population: A set of chromosomes,
- Fitness: A function that evaluates how good a solution is,
- Genetic operators: Procedures such as crossover and mutation that provide to obtain new population from the current population,
- Control parameters: Input parameters such as population size, crossover and mutation rates.

Goldberg [12] pointed out search and optimization applications of GA in different areas. Efficient portfolio selection is one of the main concerns of researchers who practice in financial optimization domain. One of the most preferred solution approach for portfolio optimization is GA. Several researchers applied GA variants for solving portfolio optimization problems since 1998 [13]. In this study, 44 articles published in conferences and refereed journals between 1998-2016 are examined. Figure 2 shows the number of papers published in recent years for GA implementation on mean-variance portfolio optimization with respect to publication years. Among these studies published in the literature, 3 types of problems; UCPO, CCPO and Portfolio

Optimization with Transaction Costs (POTC) come into prominence among other types (See Figure 3).

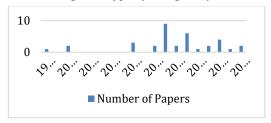


Figure 2: Number of papers published between 1998-2016 for GA implementation on mean-variance portfolio optimization.

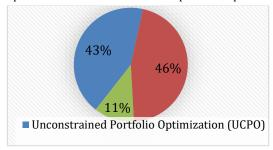


Figure 3: Problems types studied in mean-variance portfolio optimization.

Studies in the literature can be classified in many ways. In this review, two classification schemes for studies that apply GA to mean-variance portfolio optimization are used. First classification is formed according to the problem specifications such as data type, compared methods, problem type and coded programming language. Table 2 provides an up-to-date list of problem specifications. As summarized in Table 2, experimental settings are generally carried out on either real world applications or hypothetical data sets for benchmarking purposes. Methods reported in the literature are generally compared against other metaheuristics either taken from the literature or coded by the authors themselves. Literature analysis show that most of the problems types considered so far consist of UCPO, CCPO and POTC. Most of recent studies focused on CCPO and POTC while UCPO provided a basis for other types of problems.

The second classification scheme is formed according to applied algorithm specifications such as the generation methodology of initial population, size of the population, chromosome representation, crossover type and rate, mutation type and rate, type of selection mechanism, survival type, feasibility construction and termination criteria. Table 3 provides an up-to-date list of algorithm specifications. As summarized in Table 3, single objective GA are widely applied while some multi-objective GA are also suggested for meanvariance portfolio optimization. A two-stage GA is employed in [14] that firstly identifies good quality assets in terms of asset ranking and then optimizes investment allocation in the selected good quality assets. Some hybrid strategies are also suggested as in [15] that utilize quadratic programming approach with GA, in [16] that combines GA with simulated annealing approach and in [17] that utilizes a position displacement strategy of the particle swarm optimization methodology with GA.

GA implementations in the literature shows that initial population is widely preferred to be randomly generated while just a few studies [15],[18] employed heuristic

approaches for the construction of initial population. In the studies examined, population size (PS) parameter is set to be 20 as minimum and 2000 as maximum. However, most of the researchers zoomed in the range of 100 and 300 for PS real valued chromosome narameter. Binary and representation are observed to be popular although some other representation strategies such as integer based, tree based are also utilized. Several studies differentiate from each other with the use of crossover operators such as uniform, BLX-Alpha, one point, n-point and mutation operators such as swap, one-point, Gaussian, guided, bit-flipping strategies. Tournament selection is mostly utilized while roulette wheel selection is also used. Elitism and ranking strategies are generally employed for survival of population. Feasibility of chromosomes are ensured by repair or penalty functions. It is observed that iteration number is used as the termination criterion in all of the studies examined.

Although several authors used the data as downloaded from the mentioned OR-Library to test their proposed algorithm, unfortunately, there is a limited number of papers that provide a performance comparison against other published papers in the literature.

In terms of evaluation approaches, there are two types of methodologies in the literature, namely weighted sum and pareto based approaches. As for weighted sum approach, studies make use of equation (5) given in Section 1 by combining two conflicting objectives: risk minimization and return maximization. On the other hand, pareto based methodology, especially used in multi-objective evolutionary algorithms, considers two objectives separately by systematically removing dominated solutions from the heuristic frontier during the search in solution space. Table 3 summarizes the classification.

3 Introduction

Portfolio optimization is a significant problem that intrigues investors and challenges researchers. As GA was established to be a popular technique in the optimization field, the application of GA to optimization problems related to portfolio selection has expanded since 2000 as the problem is known to be NP-Hard. Two different classifications are introduced. Firstly, the main specifications of the problems were summarized, and then implemented GAs with chromosome representations, genetic operators and the fitness functions used for performance evaluation were discussed. 44 articles were examined and grouped in chronological order.

Although, there are several implementations of GA for mean-variance portfolio optimization problem, unfortunately, the improvements and enhancements made to the algorithms' main framework is not evidently noticeable since there is a limited number of papers that provide a benchmark based comparison against other published studies in the literature.

Therefore, future studies should definitely consider such a comparison that may lead the way towards a better algorithmic design and related software implementations.

Furthermore, it would be very helpful to analyze and compare other heuristics, exact solution approaches as well as metaheuristics applied to solve this problem in a future research study. A comparison on the performance of different approaches would help researchers to move forward in the search of discovering better methodologies for solving portfolio optimization problems.

Table 2: Mean-variance portfolio optimization problem specifications.

| Year | Researcher(s) | Performance specifications / Experimental Settings | | | |
|------|--------------------------------------|--|------------|------------------------|-----------------|
| | | Data | Benchmark | Methods compared | Problem type |
| 1998 | Shoaf and Foster [13] | Five stocks from various markets | - | - | UCPO |
| 2000 | T J Chang et al. [3] | Hang Seng, DAX100, FTSE100, S&P100, Nikkei | OR-Library | SA, TS | CCPO |
| 2000 | Xia et al. [4] | Six stocks | - | - | POTC |
| 2006 | Lai et al. [14] | One-hundred stocks from Shanghai market | - | - | UCPO |
| 2006 | ChiangLin [19] | Forty-two stocks from Taiwan market | - | - | CCPO |
| 2006 | Moral-Escudero et al. [15] | Hang Seng, DAX100, FTSE100, S&P100, Nikkei | OR-Library | Exact | CCPO |
| 2008 | W Chen et al. [5] | Fifteen stocks from China market | | - | POTC |
| 2008 | Lin and Liu [6] | Taiwanese mutual fund data from the year 1997 to 2000 | - | - | POTC |
| 2009 | Aranha and Iba [20] | NASDAQ100, NIKKEI200, S&P500 | - | - | UCPO |
| 2009 | Branke et al. [21] | Hang Seng, S&P100, Nikkei | OR-Library | - | CCPO |
| 2009 | T-J Chang et al. [22] | Hang Seng, FTSE, S&P from January 2004 to December 2006 | - | - | CCPO |
| 2009 | Li and Guo [23] | Ten stocks from the Shanghai 180 index | - | - | UCPO |
| 2009 | Loukeris et al. [24] | Thirty stocks in FTSE from 24 April 2001 to 29 December 2006 | - | PSO, DE | UCPO |
| 2009 | Pai and Michel [25] | BSE200 and Nikkei225 | - | - | CCPO |
| 2009 | Rong et al. [16] | Twenty stocks from Shanghai market | - | - | UCPO |
| 2009 | Shaikh and Abbas [26] | Twenty-three stocks form KSE30 | - | - | UCPO |
| 2009 | Soleimani et al. [7] | 500 and 2000 stocks randomly generated by MATLAB | - | - | POTC |
| 2010 | Anagnostopoulos and Mamanis [27] | FTSE100 | OR-Library | NSGA-2, PESA, SPEA2 | ССРО |
| 2010 | Ruiz-Torrubiano and Suarez [28] | Hang Seng, DAX100, FTSE100, S&P100, Nikkei | OR-Library | SA | CCPO |
| 2011 | Anagnostopoulos and Mamanis [29] | Hang Seng, DAX100, FTSE100, S&P100, Nikkei | OR-Library | SOEA | ССРО |
| 2011 | Anagnostopoulos and Mamanis [30] | DAX100 | OR-Library | - | CCPO |
| 2011 | Fu et al. [31] | Four stocks from Hong Kong market | - | - | UCPO |
| 2011 | Y Chen et al. [32] | Five-hundred stock from Tokyo market | - | - | UCPO |
| 2011 | Kremmel et al. [33] | Software projects | - | SPEA2, NSGA-2 | UCPO |
| 2011 | Woodside-Oriakhi et al. [34] | Hang Seng, DAX100, FTSE100, S&P100, Nikkei | OR-Library | TS, SA | CCPO |
| 2012 | Sadjadi et al. [35] | Hang Seng, DAX100, FTSE100, S&P100, Nikkei | OR-Library | - | CCPO |
| 2013 | Lu and Wang [18] | Six stocks from Chinese market | - | - | UCPO |
| 2013 | Yi and Yang [36] | Eight stocks from china market | - | - | UCPO |
| 2014 | Ackora-Prah et al. [37] | Randomly selected five stocks from Ghana market | - | - | UCPO |
| 2014 | Joglekar [38] | Seventy-two stocks from MSN Money | - | _ | UCPO |
| 2014 | Liagkouras and Metaxiotis [39] | Hang Seng, DAX100, FTSE100, S&P100, Nikkei | OR-Library | MOEA-PLM | CCPO |
| 2014 | Lwin et al. [40] | Hang Seng, DAX100, FTSE100, S&P100, Nikkei, S&P500, | OR-Library | NSGA-2, SPEA2, | CCPO |
| | . , | Russel2000 | | PEAS | |
| 2015 | Adebiyi Ayodele and Ayo Charles [41] | Hang Seng, DAX100 | OR-Library | SA, TS, PSO | CCPO |
| 2016 | Hadi et al. [42] | Forty-five stocks from Egypt market | - | - ' | UCPO |
| 2016 | Mashayekhi and Omrani [43] | Fifty-two stocks from Iran market | - | - | CCPO |

Table 3: Genetic algorithm specifications.

| Year | Researcher(s) | Evolutionary algorithm specifications | | | | | | | | | |
|------|-----------------------------------|---|------------------------|--|------------------------------|---|----------------------------------|-------------------|------------------|---------------------------------------|-------------------------|
| | | Method | Evaluation approach | Initial population & size of population | Chromosome representation | Crossover type & rate (Rc) | Mutation type & rate (Rm) | Selection type | Survival type | Feasibility (Repair or Penalty) | Termination criteria |
| 1998 | Shoaf and Foster [13] | GA | Weighted sum | PS=100 | Binary and real value | 2-Point & Rc=60% | Rm=0.1% | Roulette wheel | - | Penalty | Iteration number |
| 2000 | T J Chang et al. [3] | GA | Pareto based | Random & PS=100 | Integer and real value | Uniform & Rc=100% | One-point mutation& Rm=10% | Tourname nt | steady- state | Repair | Iteration number |
| 2000 | Xia et al. [4] | GA | Pareto based | Random & PS=30 | Binary and real value | Uniform & Rc=30% | Heuristic & Rm=20% | Roulette wheel | - | Repair | Iteration number |
| 2006 | Lai et al. [14] | 2 stage GA | Weighted sum | Random & PS=100 | Integer and real value | One point crossover & Rc=50% | Rm=0.5% | Roulette wheel | - | - | Iteration number |
| 2006 | ChiangLin [19] | GA | Pareto based | Random & PS=100 | Integer and real value | One point crossover & Rc=100% | Rm=3% | Roulette wheel | - | - | Iteration number |
| 2006 | Moral- Escudero et al. [15] | Hybrid(GA and quadrat ic progra mming) | Weighted sum | Heuristi c & PS=100 | Binary | Uniform & Rc=100% | Swap mutation & Rm=1% | Tourname nt | steady- state | Repair and Penalty | - |
| 2008 | W Chen et al. [5] | GA | Pareto based | Random & PS=30 | Real value | One point crossover & Rc=variable | Uniform & Rm=variab le | Roulette wheel | - | Repair | Iteration number |
| 2008 | Lin and Liu [6] | GA | Weighted sum | Random & PS=n | Integer and real value | One point crossover & Rc=100% | One-point mutation & Rm=5% | Roulette wheel | Replaceme nt | Penalty | Iteration number |

Table 3: Cont.

| Year | Researcher(s) | | | | | olutionary algo | rithm specificat | ions | | | |
|------|---|--------------------------------|------------------------|--|------------------------------|---|--|----------------------------------|------------------|---------------------------------------|-------------------------|
| rear | researcher (s) | | | | | | | | | | |
| | | Method | Evaluation approach | Initial population & size of population | Chromosome representation | Crossover type & rate (Rc) | Mutation type & rate (Rm) | Selection type | Survival type | Feasibility (Repair or Penalty) | Termination criteria |
| 2009 | Aranha and Iba [20] | Tree based GA | Weighted sum | PS=200 | Tree based | Best-Worst Sub-tree Crossover & Rc=80% | Swap mutation & Rm=3% | Tourname nt | Ranking | - | Iteration number |
| 2009 | Branke et al. [21] | envelop e-based MOEA | Pareto based | Random & PS=30 | Binary and real value | Uniform & | Swap mutation | Tourname nt | Ranking | - | Iteration number |
| 2009 | T-J Chang et al. [22] | GA | Pareto based | Random & PS=100 | Binary and real value | Uniform & Rc=100% | One-point mutation & Rm=100% | Tourname nt | steady- state | Repair | Iteration number |
| 2009 | Li and Guo [23] | GA | Weighted sum | - | Binary and real value | Rc=100% | Rm=70% | Roulette wheel | - | - | Iteration number |
| 2009 | Loukeris et al. [24] | GA | Pareto based | Random | Binary and real value | BLX-Alpha | Bit-flipping mutation | Ranking | Ranking | - | Iteration number |
| 2009 | Pai and Michel [25] | GA | Pareto based | Random & PS=200 | Binary and real value | arithmetic variable point | Real values uniform | Roulette wheel | - | Repair | Iteration number |
| 2009 | Rong et al. [16] | Hybrid (GA and SA) | Pareto based | Random & PS=20 | Binary and real value | Arithmetic & Rc=80% | Non- uniform mutation & Rm=1% | - | - | Penalty | Iteration number |
| 2009 | Shaikh and Abbas [26] | GA | Weighted sum | Random & PS=20 | - | - Random | - | Tourname nt | - | - | Iteration number |
| 2009 | Soleimani et al. [7] | GA | Weighted sum | Random & PS=30 | - | separate & Rc=100% | Rm=50% | Randomly | Ranking | - | Iteration number |
| 2010 | Anagnostopoul os and Mamanis [27] | NSGA- II, PESA, SPEA2 | Pareto based | Random & PS=200- 300 | Binary and real value | Uniform & Rc=90% | Gaussian & Rm=100% | Tourname nt | Elitism | Repair | Iteration number |
| 2010 | Ruiz- Torrubiano and Suarez [28] | GA | Weighted sum | Random & PS=100 | Binary and real value | RAR & Rc=100% | Bit-flipping mutation & Rm=1% | Tourname nt | Ranking | Repair | Iteration number |
| 2011 | Anagnostopoul os and Mamanis [29] | MOEA | Pareto based | Random & PS=250 | Binary and real value | Uniform & Rc=90% | Gaussian & Rm=100% | Tourname nt | Elitism | Repair | Iteration number |
| 2011 | Anagnostopoul os and Mamanis [30] | MOEA | Pareto based | Heuristi c & PS=500 | Integer and real value | Uniform | Swap mutation & Rm=1% | Tourname nt | Elitism | Repair | Iteration number |
| 2011 | Fu et al. [31] | GA | Pareto based | - | - | Rc=Rando m | Rm=Rando m | - | - | - | - |
| 2011 | Y Chen et al. [32] | GRA | Weighted sum | Random & PS=300 | nodes and edges | Node Swap & Rc=20% | Guided & Rm=3% | Tourname nt | Elitism | - | Iteration number |
| 2011 | Kremmel et al. [33] | MOEA | Weighted sum | Random & PS=500 | Binary | Uniform & Rc=70% | Bit-flipping mutation & Rm=100% | Tourname nt | Ranking | Repair | Iteration number |
| 2011 | Woodside- Oriakhi et al. [34] | GA | Pareto based | Random & PS=100 | Integer and real value | Uniform & Rc=100% | Random Swap & Rm=3% | Heuristic | Ranking | - | Iteration number |
| 2012 | Sadjadi et al. [35] | GA | Weighted sum | Random & PS=10 | Integer | One point crossover & Rc=80% | Swap mutation & Rm=20% | Roulette wheel and Uniform | Ranking | Repair | - |
| 2013 | Lu and Wang [18] | GA | Pareto based | Heuristi c & PS=60 | Integer and real value | Rc=70% | Rm=77.8% | - | - | Penalty | Iteration number |
| 2013 | Yi and Yang [36] | FGA | Weighted sum | PS=200 0 | - | Rc=80% | Rm=20% | - | - | - | Iteration number |
| 2014 | Ackora-Prah et al. [37] | GA | Pareto based | PS=50 | Real value | Heuristic | - | Roulette wheel | Elitism | - | Iteration number |
| 2014 | Joglekar [38] | GA | Weighted sum | Random | Real value | Random & Rc=70% | Random Swap & Rm=20% | - | Elitism | - | Iteration number |
| 2014 | Liagkouras and Metaxiotis [39] | MOEA | Weighted sum | Random & PS=vari able | Binary and real value | Simulated Binary | Guided | Tourname nt | Ranking | Repair | - |
| 2014 | Lwin et al. [40] | MOEA | Pareto based | Random & PS=100 | Binary and real value | Rc=90% | Polynomial | Tourname nt | Elitism | Repair | Iteration number |

Table 3: Cont.

| Year Researcher(s) Evolutionary algorithm specifications | | | | | | | | | | | |
|--|---|---------|------------------------|--|------------------------------|-------------------------------|------------------------------|----------------|---------------|---------------------------------------|-------------------------|
| | | Method | Evaluation approach | Initial population & size of population | Chromosome representation | Crossover type & rate (Rc) | Mutation type & rate (Rm) | Selection type | Survival type | Feasibility (Repair or Penalty) | Termination criteria |
| 2015 | Adebiyi Ayodele and Ayo Charles [41] | GDE | Weighted sum | - | - | - | - | - | - | - | - |
| 2016 | Hadi et al. [42] | GA | Pareto based | Random | Real value | - | - | - | - | - | Iteration number |
| 2016 | Mashayekhi and Omrani [43] | NSGA-II | Pareto based | Random & PS=100 | Binary and real value | Rc=80% | Gaussian & Rm=10% | Tourname nt | - | Repair | Iteration number |

n: Number of stocks; MOEA: Multi objective evolutionary algorithm, SA: Simulated annealing, NSGA-II: Non-dominated sorting genetic algorithm, PESA: Pareto envelope-based selection algorithm, SPEA2: Strength pareto evolutionary algorithm 2, GRA: Genetic relation algorithm, PSO: Particle swarm optimization, FGA: Fuzzy genetic algorithm, GDE: Generalized differential evolution.

4 Acknowledgment

This research is funded by the Scientific and Technological Research Council of Turkey (TUBITAK) with the grant number 214M224.

5 References

- [1] Markowitz H. "Portfolio selection". *The Journal of Finance*, 7(1), 77-91, 1952.
- [2] Markowitz H. *Portfolio Selection: Efficient Diversification of Investments*. Yale University Press, 1959.
- [3] Chang TJ, Meade N, Beasley JE, Sharaiha YM. "Heuristics for cardinality constrained portfolio optimisation". *Computers & Operations Research*, 27(13), 1271-1302, 2000
- [4] Xia Y, Liu B, Wang S, Lai KK. "A model for portfolio selection with order of expected returns". *Computers & Operations Research*, 27(5), 409-422, 2000.
- [5] Chen W, Xu WJ, Yang L, Cai YM. "Genetic algorithm with an application to complex portfolio selection". *4th International Conference on Natural Computation, (ICNC 2008),* Jinan, China, 25-27 August 2008.
- [6] Lin CC, Liu YT. "Genetic algorithms for portfolio selection problems with minimum transaction lots". *European Journal of Operational Research*, 185(1), 393-404, 2008.
- [7] Soleimani H, Golmakani HR, Salimi MH. "Markowitz-based portfolio selection with minimum transaction lots, cardinality constraints and regarding sector capitalization using genetic algorithm". Expert Systems with Applications, 36(3), 5058-5063, 2009.
- [8] Michael RG, David SJ. "Computers and intractability: A guide to the theory of np-completeness". WH Free. Co., San Fr, 1979.
- [9] Bienstock D. "Computational study of a family of mixed-integer quadratic programming problems". *Mathematical programming*, 74(2), 121-140, 1996.
- [10] Metaxiotis K, Liagkouras, K. "Multiobjective evolutionary algorithms for portfolio management: A comprehensive literature review". *Expert Systems with Applications*, 39(14), 11685-11698, 2012.
- [11] Holland JH. *Adaptation in Natural and Artificial Systems*. Ann Arbor, MI, USA, The University of Michigan Press, 1075
- [12] Goldberg DE. Genetic Algorithms in Search, Optimization and Machine Learning. Addison-Wesley Longman Publishing Co., Inc., 1989.

- [13] Shoaf J, Foster JA. "Efficient set ga for stock portfolios". Proceedings of the IEEE Conference on Evolutionary Computation, Anchorage, USA, 04-09 May 1998.
- [14] Lai KK, Yu L, Wang S, Zhou C. "A double-stage genetic optimization algorithm for portfolio selection". 13th International Conference on Neural Information Processing (ICONIP 2006), Hong Kong, China, 3-6 October 2006.
- [15] Moral-Escudero R, Ruiz-Torrubiano, R, Suarez, A. "Selection of optimal investment portfolios with cardinality constraints". IEEE Congress on Evolutionary Computation (CEC 2006), Vancouver, Canada, 16-21 July 2006
- [16] Rong X, Lu M, Deng L. "Multi-period model of portfolio investment and adjustment based on hybrid genetic algorithm". Transactions of Tianjin University, 15(6), 415-422, 2009.
- [17] Guo Q, Li J, Zou C, Guo Y, Yan W. "A class of multi-period semi-variance portfolio for petroleum exploration and development". *International Journal of Systems Science*, 43(10), 1883-1890, 2012.
- [18] Lu Z, Wang X. "Improved portfolio optimization with nonconvex and non-concave cost using genetic algorithms". International Conference on Mechatronic Sciences, Electric Engineering and Computer (MEC 2013), Shengyang, China, 20-22 December 2013.
- [19] hiangLin CY. "Applications of genetic algorithm to portfolio optimization with practical transaction constraints". 9th Joint Conference on Information Sciences, (JCIS 2006), Kaohsiung, Taiwan, ,8-11 October 2006.
- [20] Aranha C, Iba, H. "The memetic tree-based genetic algorithm and its application to portfolio optimization". *Memetic Computing*, 1(2), 139-151, 2009.
- [21] Branke J, Scheckenbach B, Stein M, Deb K, Schmeck H. "Portfolio optimization with an envelope-based multi-objective evolutionary algorithm". *European Journal of Operational Research*, 199(3), 684-693, 2009.
- [22] Chang TJ, Yang SC, Chang, KJ. "Portfolio optimization problems in different risk measures using genetic algorithm". *Expert Systems with Applications*, 36(7), 10529-10537, 2009.
- [23] Li YF, Guo W. "The stock portfolios simulated annealing genetic algorithm based on raroc". 2009 Chinese Control and Decision Conference (CCDC 2009), Guilin, China, 17-19 June 2009.

- [24] Loukeris N, Donelly D, Khuman A, Peng Y. "A numerical evaluation of meta-heuristic techniques in portfolio optimisation". Operational Research, 9(1), 81-103, 2009.
- [25] Pai GAV, Michel T. "Evolutionary optimization of constrained k-means clustered assets for diversification in small portfolios". *IEEE Transactions on Evolutionary Computation*, 13(5), 1030-1053, 2009.
- [26] Shaikh RA, Abbas, A. "Genetic algorithm and ms solver for portfolio optimization under exogenous influence". 2nd International Conference on Computer and Electrical Engineering (ICCEE 2009), Dubai, UAE, 28-30 December 2009.
- [27] Anagnostopoulos KP, Mamanis G. "A portfolio optimization model with three objectives and discrete variables". *Computers & Operations Research*, 37(7), 1285-1297, 2010.
- [28] Ruiz-Torrubiano R, Suarez, A. "Hybrid approaches and dimensionality reduction for portfolio selection with cardinality constraints". *IEEE Computational Intelligence Magazine*, 5(2), 92-107, 2010.
- [29] Anagnostopoulos KP, Mamanis G. "The mean–variance cardinality constrained portfolio optimization problem: An experimental evaluation of five multiobjective evolutionary algorithms". Expert Systems with Applications, 38(11), 14208-14217, 2011.
- [30] Anagnostopoulos K P, Mamanis, G. "Multiobjective evolutionary algorithms for complex portfolio optimization problems". *Computational Management Science*, 8(3), 259-279, 2011.
- [31] Fu TC, Ng CM, Wong KW, Chung FL. "Models for portfolio management on enhancing periodic consideration and portfolio selection". 7th International Conference on Natural Computation (ICNC 2011), Shangai, China, 26-28 July 2011.
- [32] Chen Y, Mabu S, Hirasawa K. "Genetic relation algorithm with guided mutation for the large-scale portfolio optimization". *Expert Systems with Applications*, 38(4), 3353-3363, 2011.
- [33] Kremmel T, Kubalík J, Biffl S. "Software project portfolio optimization with advanced multiobjective evolutionary algorithms". *Applied Soft Computing*, 11(1), 1416-1426, 2011.

- [34] Woodside-Oriakhi M, Lucas C, Beasley JE. "Heuristic algorithms for the cardinality constrained efficient frontier". *European Journal of Operational Research*, 213(3), 538-550, 2011.
- [35] Sadjadi SJ, Gharakhani M, Safari E. "Robust optimization framework for cardinality constrained portfolio problem". *Applied Soft Computing*, 12(1), 91-99, 2012.
- [36] Yi H, Yang J. "Multi-objective portfolio optimization based on fuzzy genetic algorithm". 9th International Conference on Computational Intelligence and Security (CIS 2013), Leshan, China, 14-15 December 2013.
- [37] Ackora-Prah J, Gyamerah SA, Andam PS. "A heuristic crossover for portfolio selection". *Applied Mathematical* Sciences, 8(65), 3215-3227, 2014.
- [38] Joglekar S. "Two-stage stock portfolio construction: Correlation clustering and genetic optimization". 27th International Florida Artificial Intelligence Research Society Conference (FLAIRS 2014), Pensacola Beach, USA, 21-23 May 2014.
- [39] Liagkouras K, Metaxiotis K. "A new probe guided mutation operator and its application for solving the cardinality constrained portfolio optimization problem". Expert Systems with Applications, 41(14), 6274-6290, 2014.
- [40] Lwin K, Qu R, Kendall G. "A learning-guided multiobjective evolutionary algorithm for constrained portfolio optimization". Applied Soft Computing, 24, 757-772, 2014.
- [41] Adebiyi Ayodele A, Ayo Charles K. "Portfolio selection problem using generalized differential evolution 3". Applied Mathematical Sciences, 9(41-44), 2069-2082, 2015.
- [42] Hadi AS, El Naggar AA, Abdel Bary MN. "New model and method for portfolios selection". *Applied Mathematical Sciences*, 10(5-8), 263-288, 2016.
- [43] Mashayekhi Z, Omrani H. "An integrated multi-objective markowitz-dea cross-efficiency model with fuzzy returns for portfolio selection problem". Applied Soft Computing, 38, 1-9, 2016.