

Available online at www.academicpaper.org

Academic @ Paper ISSN 2146-9067 International Journal of Automotive Engineering and Technologies Vol. 2, Issue 1, pp. 19 – 39, 2013

International Journal of Automotive Engineering and Technologies

http://www.academicpaper.org/index.php/IJAET

**Review Article** 

## **Clean Energies Development in Built Environment**

Abdeen Mustafa Omer

Energy Research Institute (ERI), Forest Road West, Nottingham NG7 4EU, UK

Received 28 December 2012; Accepted 11 February 2013

#### Abstract

The increased availability of reliable and efficient energy services stimulates new development alternatives. This article discusses the potential for such integrated systems in the stationary and portable power market in response to the critical need for a cleaner energy technology. Throughout the theme several issues relating to renewable energies, environment, and sustainable development are examined from both current and future perspectives. It is concluded that green energies like wind, solar, ground source heat pumps, and biomass must be promoted, implemented, and demonstrated from the economic and/or environmental point view. Biogas from biomass appears to have potential as an alternative energy source, which is potentially rich in biomass resources. This is an overview of some salient points and perspectives of biogas technology. The current literature is reviewed regarding the ecological, social, cultural and economic impacts of biogas technology. This article gives an overview of present and future use of biomass as an industrial feedstock for production of fuels, chemicals and other materials. However, to be truly competitive in an open market situation, higher value products are required. Results suggest that biogas technology must be encouraged, promoted, invested, implemented, and demonstrated, but especially in remote rural areas.

Keywords: Renewable energy technologies, built environment, sustainable development

\*Corresponding author E-mail: abdeenomer2@yahoo.co.uk

### **1. INTRODUCTION**

Over millions of years ago, plants have covered the earth converting the energy of sunlight into living plants and animals, some of which was buried in the depths of the earth to produce deposits of coal, oil and natural gas [1-3]. The past few decades, however, have experienced many valuable uses for these complex chemical substances and manufacturing from them plastics, textiles, fertiliser and the various end products of the petrochemical industry. Indeed, each decade sees increasing uses for these products. Coal, oil and gas, which will certainly be of great value to future generations, as they are to ours, are however non-renewable natural resources. The rapid depletion of these non-renewable fossil resources need not continue [4]. This is particularly true now as it is, or soon will be, technically and economically feasible to supply all of man's needs from the most abundant energy source of all, the sun. The sunlight is not only inexhaustible, but, moreover, it is the only energy source, which is completely non-polluting [5].

Industry's use of fossil fuels has been largely blamed for warming the climate. When coal, gas and oil are burnt, they release harmful gases, which trap heat in the atmosphere and cause global warming. However, there had been an ongoing debate on this subject, as scientists have struggled to distinguish between changes, which are human induced, and those, which could be put down to natural climate variability. Notably, human activities that emit carbon dioxide  $(CO_2)$ , most the significant contributor to potential climate change, occur primarily from fossil fuel production. Consequently, efforts to control  $CO_2$ emissions could have serious, negative consequences for economic growth, employment, investment, trade and the standard of living of individuals everywhere [5].

**Study design:** Anticipated patterns of future energy use and consequent environmental impacts (acid precipitation,

ozone depletion and the greenhouse effect or global warming) are comprehensively discussed in this article.

Place and Duration of Study: National Centre for Research, Energy Research Institute (ERI), between January 2011 and July 2011.

Methodology/Approach: An approach is needed to integrate renewable energies in a way to meet high building performance. However, because renewable energy sources are stochastic and geographically diffuse their ability to match demand is determined by adoption of one of the following two approaches: the utilization of a capture area greater than that occupied by the community to be supplied, or the reduction of the community's energy demands to a level commensurate with the locally available renewable resources.

**Results/Findings:** The adoption of green or sustainable approaches to the way in which society is run is seen as an important strategy in finding a solution to the energy problem. The key factors to reducing and controlling  $CO_2$ , which is the major contributor to global warming, are the use of alternative approaches to energy generation and the exploration of how these alternatives are used today and may be used in the future as green energy sources.

**Originality/Value:** This study highlights the energy problem and the possible saving that can be achieved through the use of renewable energy technologies. Also, this study clarifies the background of the study, highlights the potential energy saving that could be achieved through use of energy technologies renewable and describes the objectives, approach and scope of the study. The move towards a decarbonised world, driven partly by climate science and partly by the business opportunities it offers, will need the promotion of environmentally friendly alternatives, if an acceptable stabilisation level of atmospheric carbon dioxide is to be achieved. This requires the harnessing and use of natural resources that produce no air pollution or greenhouse gases and provides

comfortable coexistence of human, livestock, and plants. The increased availability of reliable and efficient energy stimulates new development services alternatives. We present and focus a comprehensive review of energy sources, development of sustainable and the technologies to explore these energy sources. We conclude that using renewable technologies, efficient energy energy systems, energy savings techniques and other mitigation measures necessary to reduce climate changes.

# 2. COMBINED HEAT AND POWER (CHP)

District Heating (DH), also known as community heating can be a key factor to achieve energy savings, reduce CO<sub>2</sub> emissions and at the same time provide consumers with a high quality heat supply at a competitive price. Generally, DH should only be considered for areas where the heat density is sufficiently high to make DH economical. In countries like Denmark for example, DH may today be economical even to new developments with lower density areas, due to the high level of taxation on oil and gas fuels combined with the efficient production of DH [6].

Most of the heat used for DH can be produced by large CHP plants (gas-fired combined cycle plants using natural gas, biomass, waste or biogas). DH is energy efficient because of the way the heat is produced and the required temperature level is an important factor. Buildings can be heated to a temperature of 21°C and domestic hot water (DHW) can be supplied at a temperature of 55°C using energy sources other than DH that are most efficient when producing low temperature levels (<95°C) for the DH [7]. Most of these heat sources are CO<sub>2</sub> neutral or emit low levels. However, only a few of these sources are available to small individual systems at a reasonable cost, whereas DH schemes because of the plant's size and location can have access to most of the heat sources and at a low cost. Low temperature DH, with return temperatures of around 30-40°C can utilise the following heat sources:

• Efficient use of CHP by extracting heat at low calorific value (CV).

• Efficient use of biomass or gas boilers by condensing heat in economisers.

• Efficient utilisation of geothermal energy.

• Direct utilisation of excess low temperature heat from industrial processes.

• Efficient use of large-scale solar heating plants.

Heat tariffs may include a number of components such as: a connection charge, a fixed charge and a variable energy charge. Also, consumers may be incentivised to lower the return temperature [8]. Hence, it is difficult to generalise but the heat practice for any DH company, no matter what the ownership structure is, can be highlighted as follows:

• To develop and maintain a development plan for the connection of new consumers.

• To evaluate the options for least cost production of heat.

• To implement the most competitive solutions by signing agreements with other companies or by implementing own investment projects.

• To monitor all internal costs and with the help of benchmarking, improve the efficiency of the company.

• To maintain a good relationship with the consumer and deliver heat supply services at a sufficient quality.

Also, installing DH should be pursued to meet the objectives for improving the environment through the improvement of energy efficiency in the heating sector [9]. At the same time DH can serve the consumer with a reasonable quality of heat at the lowest possible cost. The variety of possible solutions combined with the collaboration between individual companies, the district heating association, the suppliers and consultants can, as it has been in Denmark, be the way forward for developing DH in the United Kingdom. The modernization of the system components and their power ranges which allow easy expandability of the supply structure, the standardization of interfaces and the hybridization by integration of different energy converters in order to increase the power availability, represent the most important measures from the point of view of system technology [10].

### 3. HYDROGEN ENERGY AND FUEL CELLS APPLICATIONS 3.1 Fuel Cell Applications

Platinum is a catalyst for fuel cells and hydrogen-fuelled cars presently use about two ounces of the metal. There is currently no practicable alternative. Reserves are in South Africa (70%), and Russia (22%). Although there are sufficient accessible reserves in South Africa to increase supply by up to 5% per year for the next 50 years, there are significant environmental impacts associated with its mining and refining, such as groundwater pollution and atmospheric emissions of sulphur dioxide ammonia, chlorine and hydrogen chloride. The carbon cost of platinum use equates to 360 kg for a current fuel cell car, or 36 kg for a future car, with the target platinum loading of 0.2 oz, which is negligible compared to the  $CO_2$ emitted currently by vehicles [11]. Furthermore, Platinum is almost completely recyclable. At current prices and loading, platinum would cost 3% of the total cost of a fuel cell engine. Also, the likely resource costs of hydrogen as a transport fuel are apparently cheapest if it is reformed from natural gas with pipeline distribution, with or without carbon sequestration. However, this is not as sustainable as using renewable energy sources. Substituting hydrogen for fossils fuels will have positive a environmental impact in reducing both photochemical smog and climate change. There could also be an adverse impact on the ozone layer but this is likely to be small, though potentially more significant if hydrogen was to be used as aviation fuel [12].

### **3.2 Hydrogen Energy Production**

Hydrogen is now beginning to be accepted as a useful form for storing energy for reuse on, or for export off, the grid. Clean electrical power harvested from wind and wave power projects can be used to produce hydrogen by electrolysis of water. Electrolysers split water molecules into its constituent parts: hydrogen and oxygen. These are collected as gases; hydrogen at the cathode and oxygen at the anode. The process is quite simple. Direct current is applied to the electrodes to initiate the electrolysis process. Production of hydrogen is an elegant environmental solution. Hydrogen is the most abundant element on the planet, it cannot be destroyed (unlike hydrocarbons) it simply changes state (water to hydrogen and back to water) during consumption. There is no CO or  $CO_2$ generation in its production and consumption and, depending upon methods of consumption, even the production of oxides of nitrogen can be avoided too. However, the transition will be very messy, and will take many technological paths to convert fossil fuels and methanol to hydrogen, building hybrid engines and so on. Nevertheless, the future of hydrogen fuel cells is promising. Hydrogen can be used in internal combustion engines, fuel cells, turbines, cookers gas boilers, road-side lighting, traffic lights emergency or signalling where noise and pollution can be a considerable nuisance, but where traffic pedestrian safety and cannot be compromised. Measures to maximize the use of high-efficiency generation plants and on-site renewable energy resources are important for raising the overall level of energy efficiency [13].

Hydrogen is already produced in huge volumes and used in a variety of industries. Current worldwide production is around 500 billion Nm<sup>3</sup> per year [14]. Most of the hydrogen produced today is consumed onsite, such as at oil refineries, at a cost of around \$0.70/kg and is not sold on the market [14]. When hydrogen is sold on the

market, the cost of liquefying the hydrogen and transporting it to the user adds considerably to the production cost. The energy required to produce hydrogen via electrolysis (assuming 1.23 V) is about 33 kWh/kg. For 1 mole (2 g) of hydrogen the energy is about 0.066 kWh/mole [14]. The achieved efficiencies are over 80% and on this basis electrolytic hydrogen can be regarded as a storable form of electricity. Hydrogen can be stored in a variety of forms:

• Cryogenic; this has the highest gravimetric energy density.

• High-pressure cylinders; pressures of 10,000 psi are quite normal.

• Metal hydride absorbs hydrogen, providing a very low pressure and extremely safe mechanism, but is heavy and more expensive than cylinders, and

• Chemical carriers offer an alternative, with anhydrous ammonia

offering similar gravimetric and volumetric energy densities to ethanol and methanol.

One of the negative results of growing prosperity worldwide has been an increase in waste generation from year to year. In response, policy-makers and researchers are examining how best to decouple waste growth and economic growth [15].

Note that the atmosphere surrounding the earth, also, behaves as a large greenhouse around the world. Changes to the gases in the atmosphere, such as increased carbon dioxide content from the burning of fossil fuels, can act like a layer of glass and reduce the quantity of heat that the planet earth would otherwise radiate back into space. This particular greenhouse effect, therefore, contributes to global warming. The application of greenhouses for plants growth can be considered one of the measures in the success of solving this problem [16].

Tuble 1. Wohld Hydro potential and development [15]						
Continent	Africa	Asia	Australia and Oceania	Europe	North & Central America	South America
Gross theoretical hydropower potential (GWhy <sup>-1</sup> )	4x10 <sup>6</sup>	19.4x10 <sup>6</sup>	59.4x10 <sup>6</sup>	3.2x10 <sup>6</sup>	6x10 <sup>6</sup>	6.2x10 <sup>6</sup>
Technically feasible hydropower potential (GWhy <sup>-1</sup> )	1.75x10 <sup>6</sup>	6.8x10 <sup>6</sup>	2x10 <sup>6</sup>	10 <sup>6</sup>	1.66x10 <sup>6</sup>	2.7x10 <sup>6</sup>
Economically feasible hydropower potential GWhy <sup>-1</sup> )	1.1x10 <sup>5</sup>	3.6x10 <sup>6</sup>	90x10 <sup>4</sup>	79x10 <sup>4</sup>	10 <sup>6</sup>	1.6x10 <sup>6</sup>
Installed hydro capacity (MW)	21x10 <sup>3</sup>	24.5x10 <sup>4</sup>	13.3x10 <sup>4</sup>	17.7x10 <sup>4</sup>	15.8x10 <sup>4</sup>	11.4x10 <sup>4</sup>
Production by hydro plants in 2002 or average (GWhy <sup>-1</sup> )	83.4x10 <sup>3</sup>	80x10 <sup>4</sup>	43x10 <sup>3</sup>	568x10 <sup>3</sup>	694x10 <sup>3</sup>	55x10 <sup>4</sup>
Hydro capacity under construction (MW)	> 3024	>72.7x10 <sup>3</sup>	>177	>23x10 <sup>2</sup>	58x10 <sup>2</sup>	>17x10 <sup>3</sup>
Planned hydro capacity (MW)	77.5x10 <sup>3</sup>	>17.5x10 <sup>4</sup>	>647	>10 <sup>3</sup>	>15x10 <sup>3</sup>	>59x10 <sup>3</sup>

 Table 1. World hydro potential and development [15]

#### 4. CLEAN AND RENEWABLE ENERGY SOURCES 4.1 Hydropower Generation

Hydropower has a valuable role as a clean and renewable source of energy in meeting a variety of vital human needs. The recognition of the role of hydropower as one of the renewable and clean energy sources and that its potential should be realised in an environmentally sustainable and socially acceptable manner. Water is a basic requirement for survival: for drinking, for food, energy production and for good health. As water is a commodity, which is finite and cannot be created, and in view of the increasing requirements as the world population grows, there is no alternative but to store water for use when it is needed. However, the major challenges are to feed the increasing world population, to improve the standards of living in rural areas and to develop and manage land and water in a sustainable way. Hydropower plants are classified by their rated capacity into one of four regimes: micro (<50kW), mini (50-500 kW), small (500 kW-5 MW), and large (>5 MW) [16].

The total world installed hydro capacity today is around 1000 GW and a lot more are currently planned, principally in developing countries in Asia, Africa and South America as shown in Table 1, which is reproduced from (Bos, My, Vu, and Bulatao, 1994). However, the present production of hydroelectricity is only about 18 per cent of the technically feasible potential (and 32 per cent of the economically feasible potential); there is no doubt that a large amount of hydropower development lies ahead [16].

## 4.2 Wind Energy

Water is the most natural commodity for the existence of life in the remote desert areas. However, as a condition for settling and growing, the supply of energy is the close second priority. The high cost and the difficulties of mains power line extensions, especially to a low populated region can focus attention on the utilisation of different and more reliable and independent sources of energy like renewable wind energy [17]. Accordingly, the utilisation of wind energy, as a form of energy, is becoming increasingly attractive and is being widely used for the substitution of oil-produced eventually to minimise energy, and atmospheric degradation, particularly in areas. Indeed, utilisation remote of renewables, such as wind energy, has gained considerable momentum since the oil crises of the 1970s. Wind energy, though sitedependent, is non-depleting, non-polluting,

and a potential option of the alternative energy source. Wind power could supply 12% of global electricity demand by 2020, according to a report by the European Wind Energy Association and Greenpeace [18].

Wind energy can and will constitute a significant energy resource when converted into a usable form. As Figure 1 illustrates, information sharing is a four-stage process effective collaboration must and also provide ways in which the other three stages of the 'renewable' cycle: gather, convert and utilise, can be integrated. Efficiency in the renewable energy sector translates into lower gathering, conversion and utilisation (electricity) costs. A great level of installed capacity has already been achieved. Figure 2 clearly shows that the offshore wind sector is developing fast, and this indicates that wind is becoming a major factor in electricity supply with a range of significant technical, commercial and financial hurdles to be overcome. The offshore wind industry has the potential for a very bright future and to emerge as a new industrial sector, as Figure 3 implies. The speed of turbine development is such that more powerful models would supersede the original specification turbines in the time from concept to turbine order [19]. Levels of activities are growing at a phenomenal rate (Figure 4), new prospects developing, new players entering, existing players growing in experience; technology evolving and, quite significantly, politics appear to support the sector.

## 4.3 Ground Source Heat Pumps

The term "ground source heat pump" has become an all-inclusive term to describe a heat pump system that uses the earth, ground water, or surface water as a heat source and/or sink. Some of the most common types of ground source groundloop heat exchangers configurations are classified in Figure 5. The GSHP systems consist of three loops or cycles as shown in Figure 6. The first loop is on the load side and is either an air/water loop or a depending water/water loop. on the

The second loop is application. the refrigerant loop inside a water source heat pump. Thermodynamically, there is no difference between the well-known vapourcompression refrigeration cycle and the heat pump cycle; both systems absorb heat at a low temperature level and reject it to a higher temperature level. However, the difference between the two systems is that a refrigeration application is only concerned with the low temperature effect produced at the evaporator, while a heat pump may be concerned with both the cooling effect produced at the evaporator and the heating effect produced at the condenser. In these dual-mode GSHP systems, a reversing valve is used to switch between heating and cooling modes by reversing the refrigerant flow direction. The third loop in the system is the ground loop in which water or an antifreeze solution exchanges heat with the refrigerant and the earth [20-22].

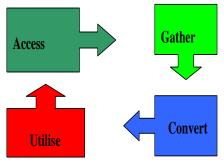


Figure 1. The renewable cycle

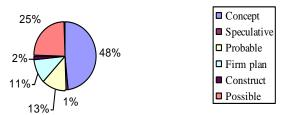


Figure 2. Global prospects of wind energy utilisation by 2003-2010

The GSHPs utilize the thermal energy stored in the earth through either vertical or horizontal closed loop heat exchange systems buried in the ground. Many geological factors impact directly on site characterization and subsequently the design and cost of the system. The solid geology of the United Kingdom varies significantly.

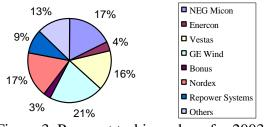


Figure 3. Prospect turbines share for 2003-2010

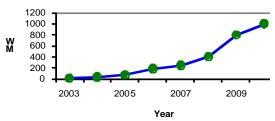


Figure 4. Average wind farm capacity 2003-2010

Furthermore there is an extensive and variable rock head cover. The geological prognosis for a site and its anticipated rock properties influence the drilling methods and therefore system costs. Other factors important to system design include predicted subsurface temperatures and the thermal and hydrological properties of strata. The GSHP technology is well established in Sweden, Germany and North America, but has had minimal impact in the United Kingdom space heating and cooling market. Perceived barriers to uptake include geological uncertainty, concerns regarding performance and reliability, high capital costs and lack of infrastructure. System performance concerns relate mostly to uncertainty in design input parameters, especially the temperature and thermal properties of the source. These in turn can impact on the capital cost, much of which is associated with the installation of the external loop in horizontal trenches or vertical boreholes. The climate in the United Kingdom makes the potential for heating in winter and cooling in summer from a ground source less certain owing to the temperature ranges being narrower than those encountered in continental climates. This project will develop an impartial GSHP function on the site to make available information and data on site-specific temperatures and key geotechnical characteristics.

The GSHPs are receiving increasing interest because of their potential to reduce primary energy consumption and thus reduce emissions of greenhouse gases. The technology is well established in North Americas and parts of Europe, but is at the demonstration stage in the United Kingdom. The information will be delivered from digital geoscience's themes that have been developed from observed data held in corporate records. This data will be available to GSHP installers and designers to assist the design process, therefore reducing uncertainties. The research will also be used to help inform the public as to the potential benefits of this technology.

The GSHPs play a key role in geothermal development in Central and Northern Europe. With borehole heat exchangers as heat source, they offer decentral geothermal heating with great flexibility to meet given demands at virtually any location. No space cooling is included in the vast majority of systems, leaving ground-source heat pumps with some economic constraints. Nevertheless, a development promising market first occurred in Switzerland and Sweden, and also in Austria and now Germany. Approximately 20 years of R and D focusing on borehole heat exchangers resulted in a well-established concept of sustainability for this technology, as well as in sound design and installation criteria. The market success brought Switzerland to the third rank worldwide in geothermal direct use. The future prospects are good, with an increasing range of applications including large systems with thermal energy storage for heating and cooling, ground-source heat pumps in densely populated development areas, borehole heat exchangers for cooling of telecommunication equipment, etc.

Loops can be installed in three ways: horizontally, vertically or in a pond or lake (Figure 7).

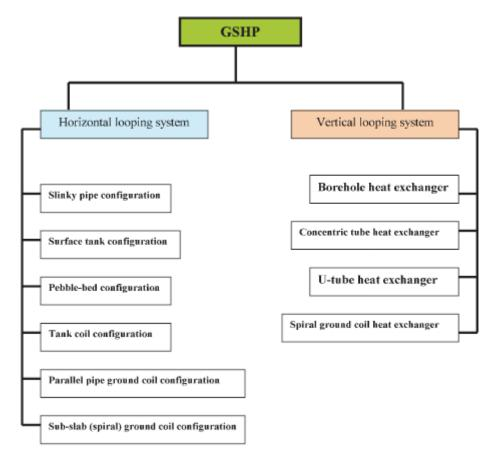


Figure 5. Common types of ground-loop heat exchangers

The type chosen depends on the available land area, soil and rock type at the installation site. These factors help to determine the most economical choice for installation of the ground loop. The GSHP delivers 3-4 times as much energy as it consumes when heating, and cools and dehumidifies for a lower cost than conventional air conditioning. It can cut homes or business heating and cooling costs by 50% and provide hot water free or with substantial savings. The GSHPs can reduce the energy required for space heating, cooling and service water heating in commercial/institutional buildings by as much as 50%.

Efficiencies of the GSHP systems are much greater than conventional air-source heat pump systems. A higher COP be (coefficient of performance) can achieved by a GSHP because the source/sink earth temperature is relatively constant compared to air temperatures. Additionally, heat is absorbed and rejected through water, which is a more desirable heat transfer medium because of its relatively high heat capacity. The GSHP systems rely on the fact that, under normal geothermal gradients of about 0.5°F/100 ft  $(30^{\circ}C/km)$ , the earth temperature is roughly constant in a zone extending from about 20 ft (6.1 m) deep to about 150 ft (45.7 m) deep. This constant temperature interval within the earth is the result of a complex interaction of heat fluxes from above (the sun and the atmosphere) and from below (the earth interior). As a result, the temperature of this interval within the earth is approximately equal to the average annual air temperature [23-28] in order to quantify the influence of these factors [29-30]. Above this zone (less than about 20 feet (6.1 m) deep), the earth temperature is a damped version of the air temperature at the earth's surface. Below this zone (greater than about 150 ft (45.7 m) deep), the earth temperature begins to rise according to the natural geothermal gradient. The storage concept is based on a modular design that will facilitate active control and optimisation of thermal input/output, and it can be adapted for simultaneous heating and cooling often needed in large service and institutional buildings [31]. Loading of the core is done by diverting warm and cold air from the heat pump through the core during periods with excess capacity compared to the current need of the building [32-34]. The cool section of the core can also be loaded directly with air during the night, especially in spring and fall when nights are cold and days may be warm.

The building sector is an important part of the energy picture. Note that the major function of buildings is to provide an acceptable indoor environment, which allows occupants to carry out various activities. Hence, the purpose behind this energy consumption is to provide a variety of building services, which include weather storage, communications, protection, thermal comfort, facilities of daily living, aesthetics, work environment, etc. However, the three main energy-related building services are space conditioning (for thermal comfort), lighting (for visual comfort), and ventilation (for indoor air quality). Pollution-free environments are a practical impossibility. Therefore, it is often useful to differentiate between unavoidable pollutants over which little source control is possible, and avoidable pollutants for which control is possible.

Ventilation is the building service most associated with controlling the indoor air quality to provide a healthy and comfortable environment. In large buildings ventilation is normally supplied through mechanical systems, but in smaller ones, such as single-family homes, it is principally supplied by leakage through the building envelope, i.e., infiltration, which is a renewable resource, albeit unintendedly so. Ventilation can be defined as the process by which clean air is provided to a space.

The design of windows in modern buildings in a warm, humid climate can be influenced either by their use to provide physiological and psychological comfort via providing air and daylight to interior spaces or by using them to provide aesthetically appealing fenestration. Most spaces in modern buildings are not adequately ventilated and it is recommended that effort should be directed towards the use of windows to achieve physiological comfort.

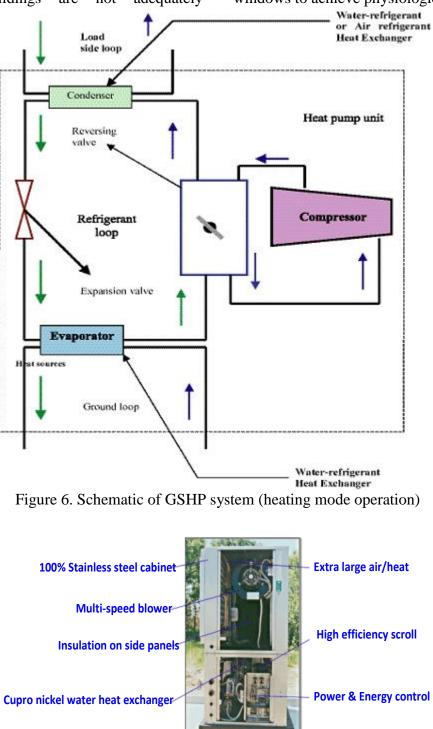


Figure 7. GSHPs extract solar heat stored in the upper layers of the earth

## 5. ENERGY AND SUSTAINABLE DEVELOPMENT

Sustainability is defined as the extent to which progress and development should meet the need of the present without compromising the ability of the future generations to meet their own needs [35]. This encompasses a variety of levels and scales ranging from economic development and agriculture, to the management of human settlements and building practices [36]. Tables (2-4) indicate the relationship between energy conservation, sustainable development and environment.

The following issues were addressed during the Rio Earth Summit in 1992:

• The use of local materials and indigenous building sources.

• Incentive to promote the continuation of traditional techniques, with regional resources and self-help strategies.

• Regulation of energy-efficient design principles.

• International information exchange on all aspects of construction related to the environment, among architects and contractors, particularly non-conventional resources.

• Exploration of methods to encourage and facilitate the recycling and reuse of building materials, especially those requiring intensive energy use during manufacturing, and the use of clean technologies.

And, the following action areas for producers were recommended:

• Management and measurement tools-adopting environmental management systems appropriate for the business.

• Performance assessment toolsmaking use of benchmarking to identify scope for impact reduction and greater ecoefficiency in all aspects of the business.

• Best practice tools - making use of free help and advice from government best practice programmes (energy efficiency, environmental technology, resource savings).

• Innovation and ecodesign-rethinking the delivery of 'value added' by the business, so that impact reduction and resource efficiency are firmly built in at the design stage.

• Cleaner, leaner production processes-pursuing improvements and savings in waste minimisation, energy and water consumption, transport and distribution, as well as reduced emissions.

• Supply chain managementspecifying more demanding standards of sustainability from 'upstream' suppliers, while supporting smaller firms to meet those higher standards.

• Product stewardship - taking the broadest view of 'producer responsibility' and working to reduce all the 'downstream' effects of products after they have been sold on to customers.

• Openness and transparency-publicly reporting on environmental performance against meaningful targets; actively using clear labels and declarations so that customers are fully informed; building stakeholder confidence by communicating sustainability aims to the workforce, the shareholders and the local community (Figure 8).

Maximizing the efficiency gained from a greenhouse can be achieved using various approaches, employing different techniques that could be applied at the design, construction and operational stages. The development of greenhouses could be a solution to farming industry and food security. At present, getting a proper naturally ventilated space seems to be a difficult task. This is partly due to the specific environmental problems of high temperature, high humidity, low wind velocity, and variable wind directionusually attributed to the warm humid climate, on the one hand, and the difficulty of articulating the design constraints of security, privacy and the desire of users for large spaces on the other hand.

This is the step in a long journey to encourage progressive economy, which continues to provide people with high living standards, but at the same time helps reduce pollution, waste mountains, other environmental degradation, and environmental rationale for future policymaking and intervention to improve market mechanisms. This vision will be accomplished by:

• 'Decoupling' economic growth and environmental degradation. The basket of indicators illustrated in Table 5 shows the progress being made. Decoupling air and water pollution from growth, making good headway with  $CO_2$  emissions from energy, and transport. The environmental impact of our own individual behaviour is more closely linked to consumption expenditure than the economy as a whole.

• Focusing policy on the most important environmental impacts associated with the use of particular resources, rather than on the total level of all resource use.

productivity Increasing the of that material and energy use are economically efficient by encouraging patterns of supply and demand, which are more efficient in the use of natural resources. The aim is to promote innovation and competitiveness. Investment in areas like energy efficiency, water efficiency and waste minimisation.

• Encouraging and enabling active and informed individual and corporate consumers.

The heating or cooling of a space to maintain thermal comfort is a highly energy intensive process accounting for as much as 60-70% of total energy use in non-industrial buildings. Of this, approximately 30-50% is lost through ventilation and air infiltration. However, estimation of energy impact of ventilation relies on detailed knowledge about air change rate and the difference in enthalpy between the incoming and outgoing air streams. In practice, this is a difficult exercise to undertake since there is much uncertainty about the value of these parameters.

Technological criteria	Energy and environment criteria	Social and economic criteria	
Primary energy saving in regional scale	Sustainability according to greenhouse gas pollutant emissions	Labour impact	
Technical maturity, and reliability	Sustainable according to other pollutant emissions	Market maturity	
Consistence of installation and maintenance requirements with local technical known-how	Land requirement	Compatibility with political, legislative and administrative situation	
Continuity and predictability of performance	Sustainability according to other environmental impacts	Cost of saved primary energy	

#### Table 2. Energy and sustainable environment

Table 3. Classification of key variables defining facility sustainability

Criteria	Intra-system impacts	Extra-system impacts	
Stakeholder satisfaction	Standard expectations met Relative importance of standard expectations	Covered by attending to extra-system resource base and ecosystem impacts	
Resource base impacts	Change in intra-system resource bases Significance of change	Resource flow into/out of facility system Unit impact exerted by flow on source/sink system Significance of unit impact	
Ecosystem impacts	Change in intra-system ecosystems Significance of change	Resource flows into/out of facility system Unit impact exerted by how on source/si system Significance of unit impact	

Table 4. Positive impact of durability, adaptability and energy conservation on economic,
social and environment systems

Economic system	Social system	Environmental system	
Durability	Preservation of cultural values	Preservation of resources	
Meeting changing needs of economic development	Meeting changing needs of individuals and society	Reuse, recycling and preservation of resources	
Energy conservation and saving	Savings directed to meet other social needs	Preservation of resources, reduction of pollution and global warming	



Structural change and innovation polices – designed to change the market conditions Sustainable consumption policies – primarily targeted at consumers

#### Figure 8. Link between resources and productivity

#### 6. HARMFUL CHEMICALS AND WASTES 6.1 Harmful Chemicals

Humans and wildlife are being contaminated by a host of commonly used chemicals in food packaging and furniture, according to the World Wildlife Federation (WWF) and European Union [37-38]. Currently, the chemical industry has been under no obligation to make the information public. However, the new proposed rules would change this. Future dangers will only be averted if the effects of chemicals are exposed and then the dangerous ones are never used. Indeed, chemicals used for jacket waterproofing, food packaging and non-stick coatings have been found in dolphins, whales, cormorants, seals, sea eagles polar from and bears the Mediterranean to the Baltic. The European Commission has adopted an ambitious action plan to improve the development and wider use of environmental technologies such as recycling systems for wastewater in industrial processes, energy-saving car engines and soil remediation techniques, using hydrogen and fuel cells used [39]. The legislation, which has not been implemented in time, concerns the incineration of waste, air quality limit, values for benzene and carbon monoxide, national emission ceilings for sulphur dioxide, nitrogen oxides, volatile organic compounds and ammonia and large combustion plants.

### 6.2 Wastes

Waste is defined as an unwanted material that is being discarded. Waste includes items being taken for further use, recycling or reclamation. Waste produced at household. commercial and industrial premises are control waste and come under the waste regulations. Waste Incineration Directive (WID) emissions limit values will efficient. inherently favour cleaner technologies that do not rely heavily on abatement. For existing plant. the requirements are likely to lead to improved control of:

• NO<sub>x</sub> emissions, by the adoption of infurnace combustion control and abatement techniques.

• Acid gases, by the adoption of abatement techniques and optimisation of their control.

• Particulate control techniques, and their optimisation, e.g., of bag filters and electrostatic precipitators.

The waste and resources action programme has been working hard to reduce demand for virgin aggregates and market uptake of recycled and secondary alternatives. The programme targets are:

• To deliver training and information on the role of recycling and secondary aggregates in sustainable construction for influences in the supply chain, and

• To develop a promotional programme to highlight the new information on websites.

The design of windows in modern buildings in a warm, humid climate can be influenced either by their use to provide physiological and psychological comfort via providing air and daylight to interior spaces or by using them to provide aesthetically appealing fenestration. Most spaces in modern buildings are not adequately ventilated and it is recommended that effort should be directed towards the use of windows to achieve physiological comfort. Evaluation of public housing has focused on four main aspects: economics, social and physical factors, and residents' satisfaction.

Table 5. The basket of indicators for sustainable consumption and production

Economy-wide decoupling indicators
1. Greenhouse gas emissions
2. Air pollution
3. Water pollution (river water quality)
4. Commercial and industrial waste arisings and household waste not cycled
Resource use indicators
5. Material use
6. Water abstraction
7. Homes built on land not previously developed, and number of households
Decoupling indicators for specific sectors
8. Emissions from electricity generation
9. Motor vehicle kilometres and related emissions
10.Agricultural output, fertiliser use, methane emissions and farmland bird populations
11. Manufacturing output, energy consumption and related emissions
12. Household consumption, expenditure energy, water consumption and waste generated

### 6.3 Global Warming

This results in the following requirements:

• Relevant climate variables should be generated (solar radiation: global, diffuse, direct solar direction, temperature, humidity, wind speed and direction) according to the statistics of the real climate.

• The average behaviour should be in accordance with the real climate.

• Extremes should occur in the generated series in the way it will happen in a real warm period. This means that the generated series should be long enough to capture these extremes, and series based on average values from nearby stations.

On some climate change issues (such warming). global there is as no disagreement among the scientists. The greenhouse effect is unquestionably real; it is essential for life on earth. Water vapour is the most important GHG; followed by carbon dioxide (CO<sub>2</sub>). Without a natural greenhouse effect, scientists estimate that the earth's average temperature would be -18°C instead of its present 14°C [39]. There is also no scientific debate over the fact that human activity increased has the concentration of the GHGs in the atmosphere (especially  $CO_2$ from combustion of coal, oil and gas). The greenhouse effect is also being amplified by increased concentrations of other gases, such as methane, nitrous oxide, and CFCs as a result of human emissions. Most scientists predict that rising global temperatures will raise the sea level and increase the frequency of intense rain or snowstorms [39]. Climate change scenarios sources of uncertainty and factors influencing the future climate are:

• The future emission rates of the GHGs (Table 6).

• The effect of this increase in concentration on the energy balance of the atmosphere.

• The effect of these emissions on GHGs concentrations in the atmosphere, and

• The effect of this change in energy balance on global and regional climate.

It has been known for a long time that urban centres have mean temperatures developed higher than their less surroundings. The urban heat increases the average and peak air temperatures, which in turn affect the demand for heating and cooling. Higher temperatures can be beneficial in the heating season, lowering fuel use, but they exacerbate the energy demand for cooling in the summer times. Neither heating nor cooling may dominate the fuel use in a building in temperate climates, and the balance of the effect of the heat is less. As the provision of cooling is expensive with higher environmental cost, ways of using innovative alternative systems, like the mop fan will be appreciated. The solar gains would affect energy consumption. Therefore, lower or higher percentages of glazing, or shading devices might affect the balance between annual heating and cooling loads. In addition to conditioning energy, the fan energy needed to provide mechanical ventilation can make a significant further contribution to energy demand. Much depends on the efficiency of design, both in relation to the performance of fans themselves and to the resistance to flow arising from the associated ductwork. Figure 9 illustrates the typical fan and thermal conditioning needs for a variety of ventilation rates and climate conditions [40].

The focus of the world's attention on environmental issues in recent years has stimulated response in many countries, which have led to a closer examination of energy conservation strategies for conventional fossil fuels. Buildings are important consumers of energy and thus important contributors to emissions of greenhouse gases into the global atmosphere. The development and adoption of suitable renewable energy technology in buildings has an important role to play. A review of options indicates benefits and some problems. There are two key elements the fulfilling of renewable energy to technology potential within the field of building design; first the installation of appropriate skills and attitudes in building design professionals and second the provision of the opportunity for such people to demonstrate their skills. This second element may only be created when the and population at large clients commissioning building design in particular, become more aware of what can be achieved and what resources are required. Terms like passive cooling or passive solar use mean that the cooling of a building or the exploitation of the energy of the sun is achieved not by machines but by the particular morphological building's organisation. Hence, the passive approach to themes of energy savings is essentially based on the morphological articulations of the constructions.

Country	1990	1999	Change	Reduction
			1990-99	target
Austria	76.9	79.2	2.6%	-13%
Belgium	136.7	140.4	2.8%	-7.5%
Denmark	70.0	73.0	4.0%	-21.0%
Finland	77.1	76.2	-1.1%	0.0%
France	545.7	544.5	-0.2%	0.0%
Germany	1206.5	982.4	-18.7%	-21.0%
Greece	105.3	123.2	16.9%	25.0%
Ireland	53.5	65.3	22.1%	13.0%
Italy	518.3	541.1	4.4%	-6.5%
Luxembourg	10.8	6.1	-43.3%	-28.0%
Netherlands	215.8	230.1	6.1%	-6.0%
Portugal	64.6	79.3	22.4%	27.0%
Spain	305.8	380.2	23.2%	15.0%
Sweden	69.5	70.7	1.5%	4.0%
United Kingdom	741.9	637.9	-14.4%	-12.5%
Total EU-15	4199	4030	-4.0%	-8.0%

Table 6. West European states GHG emissions

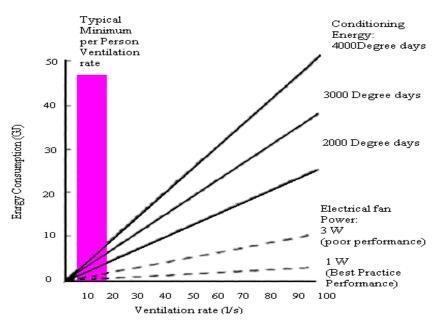


Figure 9. Energy impact of ventilation

•

# 6.4 Environmental Impacts of Vehicle Emissions

Motor vehicle emissions are composed of the by-product that comes out of the exhaust systems or other emissions such as gasoline evaporation. These emissions contribute to air pollution and are a major ingredient in the creation of smog in some large cities.

Emissions from an individual car are generally low, relative to the smokestack image many people associate with air pollution; however, in numerous cities across the country, the personal automobile is one of the single greatest sources of air pollution as emissions from millions of vehicles on the road add up. Vehicle emissions are responsible for up to 50 percent of the emissions that form groundlevel ozone and up to 90 percent of carbon monoxide in major metropolitan areas. Driving a private car is probably a typical citizen's most "polluting" daily activity.

The power to move a car comes from burning fuel in an engine. Pollution from cars comes from:

• by products of this combustion process (exhaust) and,

from evaporation of the fuel itself

Conventional heating or cooling systems require energy from limited resources, e.g., electricity and natural gas, which have become increasingly more expensive and are at times subjects to shortages. Much attention has been given to sources subject to sources of energy that exist as natural phenomena. Such energy includes geothermal energy, solar energy, tidal energy, and wind generated energy. While all of these energy sources have advantages and disadvantages, geothermal energy, i.e., energy derived from the earth or ground, has been considered by many as the most reliable, readily available, and most easily tapped of the natural phenomena. Ground source based geothermal systems have been used with heat pumps or air handling units building satisfy HVAC (heating, to ventilation, and air conditioning) loads.

These systems are favoured because geothermal systems are environmentally friendly and have low greenhouse emissions. The installation and operation of a geothermal system of the present invention may be affected by various factors. These factors include, but are not limited to, the field size, the hydrology of the site the thermal conductivity and thermal diffusivity of the rock formation, the number of wells, the distribution pattern of the wells, the drilled depth of each well, and the building load profiles. Undersized field installations require higher duty cycles, which may result in more extreme water temperatures and lower HVAC performance in certain cases. Table 7 listed methods of energy conversion.

Energy efficiency is the most costeffective way of cutting carbon dioxide emissions and improvements to households and businesses. It can also have many other additional social, economic and health benefits, such as warmer and healthier homes, lower fuel bills and company running costs and, indirectly, jobs. Britain wastes 20 per cent of its fossil fuel and electricity use. This implies that it would be cost-effective to cut £10 billion a year off the collective fuel bill and reduce  $CO_2$ emissions by some 120 million tones. Yet, due to lack of good information and advice on energy saving, along with the capital to finance energy efficiency improvements, this huge potential for reducing energy demand is not being realised. Traditionally, energy utilities have been essentially fuel providers and the industry has pursued profits from increased volume of sales. Institutional and market arrangements have favoured energy consumption rather than conservation. However, energy is at the centre of the sustainable development paradigm as few activities affect the environment as much as the continually increasing use of energy. Most of the used energy depends on finite resources, such as coal, oil, gas and uranium. In addition, more than three quarters of the world's consumption of these fuels is used, often inefficiently, by only one quarter of the population. Without world's even addressing these inequities or the precious, finite nature of these resources, the scale of environmental damage will force the reduction of the usage of these fuels long before they run out [40].

Muscle power	Man, animals
Internal combustion engines	
Reciprocating	Petrol- spark ignition
	Diesel- compression ignition
	Humphrey water piston
Rotating	Gas turbines
Heat engines	
Vapour (Rankine)	
Reciprocating	Steam engine
Rotating	Steam turbine
Gas Stirling (Reciprocating)	Steam engine
Gas Brayton (Rotating)	Steam turbine
Electron gas	Thermionic, thermoelectric
Electromagnetic radiation	Photo devices
Hydraulic engines	Wheels, screws, buckets, turbines
Wind engines (wind machines)	Vertical axis, horizontal axis
Electrical/mechanical	Dynamo/alternator, motor

Table 7. Methods of energy conversion

Table 8 shows estimates include not only the releases occuring at the power plant itself but also cover fuel extraction and treatment, as well as the storage of wastes and the area of land required for operations. Table 9 shows energy consumption in different regions of the world.

During the first couple of minutes after starting the engine of a car that has not been operated for several hours, the amount of emissions is very high. This occurs for two main reasons:

**Rich Air-Fuel ratio requirement in** cold engines: Right after starting the engine the walls as well as the fuel are cold. Fuel does not vaporise and it would be difficult to create enough combustible gaseous mixture. Therefore very rich operation is required at the beginning, sometimes even 1:1. The of fuel in the chambers is excess subsequently burned generating great amount of hydrocarbons, Nitrogen oxides and carbon monoxide.

Inefficient catalytic converter under cold conditions: Catalytic converters are very inefficient when cold. When the cold engine is started, it takes several minutes for the converter to reach operating temperature. Before that, gases are emitted directly into the atmosphere. There are many ways of reducing this effect: Locating the converter closer to the engine, Superinsulation, electric heating, thermal battery, chemical reaction preheating, and flame heating.

Primary source of energy	Emissions (x $10^3$ metric tones)		Waste (x $10^3$ metric tones)	Area (km <sup>2</sup> )
	Atmosphere	Water		
Coal	380	7-41	60-3000	120
Oil	70-160	3-6	negligible	70-84
Gas	24	1	-	84
Nuclear	6	21	2600	77

 Table 8. Annual greenhouse emissions from different sources of power plants

Region	Population (millions)	Energy (Watt/m <sup>2</sup> )
Africa	820	0.54
Asia	3780	2.74
Central America	180	1.44
North America	335	0.34
South America	475	0.52
Western Europe	445	2.24
Eastern Europe	130	2.57
Oceania	35	0.08
Russia	330	0.29

Table 9. Energy consumption in different continents

### 7. CONCLUSIONS AND RECOMMENDATIONS 7.1 Recommendations

Launching of public awareness campaigns among local investors particularly small-scale entrepreneurs and end users of RET to highlight the of renewable, importance and benefits particularly solar, wind, and biomass energies.

• Amendment of the encouragement of investment act, to include furthers concessions, facilities, tax holidays, and preferential treatment to attract national and foreign capital investment.

• Allocation of a specific percentage of soft loans and grants obtained by

governments to augment budgets of R and D related to manufacturing and commercialisation of RET.

• Governments should give incentives to encourage the household sector to use renewable energy instead of conventional energy. Execute joint investments between the private sector and the financing entities to disseminate the renewable information and literature with technical support from the research and development entities.

• Availing of training opportunities to personnel at different levels in donor countries and other developing countries to make use of their wide experience in application and commercialisation of RET particularly renewable energy.

• The governments should play a leading role in adopting renewable energy devices in public institutions, e.g., schools, hospitals, government departments, police stations, etc. for lighting, water pumping, water heating, communication and refrigeration.

• Encouraging the private sector to assemble, install, repair and manufacture renewable energy devices via investment encouragement and more flexible licensing procedures.

## 7.2 Conclusions

The adoption of green or sustainable approaches to the way in which society is run is seen as an important strategy in finding a solution to the energy problem. The key factors to reducing and controlling CO<sub>2</sub>, which is the major contributor to global warming, are the use of alternative approaches to energy generation and the exploration of how these alternatives are used today and may be used in the future as green energy sources. Even with modest assumptions about the availability of land, comprehensive fuel-wood farming programmes offer significant energy, economic and environmental benefits. These benefits would be dispersed in rural areas where they are greatly needed and can serve as linkages for further rural economic development.

by However, adopting coherent strategy for alternative clean sustainable energy sources, the world as a whole would benefit from savings in foreign exchange, improved energy security, and socioeconomic improvements. With a nine-fold increase in forest - plantation cover, every nation's resource base would be greatly improved while the international community would benefit from pollution reduction, climate mitigation, and the increased trading opportunities that arise from new income sources.

The non-technical issues related to clean energy, which have recently gained attention, include: (1) Environmental and ecological factors, e.g., carbon sequestration, reforestation and revegetation. (2) Renewables as a  $CO_2$ neutral replacement for fossil fuels. (3) Greater recognition of the importance of renewable energy, particularly modern biomass energy carriers, at the policy and planning levels. (4) Greater recognition of the difficulties of gathering good and reliable renewable energy data, and efforts to improve it. (5) Studies on the detrimental health efforts of biomass energy particularly from traditional energy users.

The present study is one effort in touching all these aspects.

## 8. REFERENCES

1. Abdeen, M.O. (2007) "Chapter 6: Energy, water and sustainable development", in: Focus on Sustainable Development Research Advances, Editor: Barton A. Larson, 2007 NOVA Science Publishers, Inc., p.189-205, New York, USA, 2007.

2. Abdeen, M.O. (2008a) "People, power and pollution", Renewable and Sustainable Energy Reviews, Vol.12 No.7, p.1864-1889, United Kingdom, September 2008.

3. Abdeen, M. O. (2008b) "Energy, environment and sustainable development", Renewable and Sustainable Energy Reviews, Vol.12, No.9, p.2265-2300, United Kingdom, December 2008.

4. Abdeen, M.O. (2008c) "Green energies and the environment", Renewable and Sustainable Energy Reviews, 12 (2008) 1789-1821.

5. Abdeen, M.O. (2009) "Chapter 3: Energy use, environment and sustainable development", in: Environmental Cost Management, Editors: Randi Taylor Mancuso, 2009 NOVA Science Publishers, Inc., p.129-166, New York, USA, 2009.

6. Abdeen, M.O. (2010) "A review of non-conventional energy systems and environmental pollution control", International Journal of Environmental Engineering, Vol.1, No.7, p.127-154, Nigeria, December 2010.

7. Abdeen, M.O. (2011) "Energy and environment: applications and sustainable development", British Journal of Environment & Climate Change, Vol.1, No.3, p.118-158, England, September 2011.

8. Abdeen M.O. (2012a) "Chapter 1: Energy systems, greenhouse gases and environmental pollution control", In: Advances in Environmental Research, Vol.26, Editors: Editor: Justin A. Daniels,, 2012 NOVA Science Publishers, Inc., p. 1-40, New York, USA.

9. Abdeen M.O. (2012b) "Environmental friendly systems: Earth heat pump system with vertical pipes for heat extraction for domestic heating and cooling", Cooling India, Vol.8, No.9, p. 56-65, India, December 2012.

ASHRAE. (1993) "Energy efficient 10. design of new building except new low-rise residential buildings", BSRIASHRAE proposed standards 90-2P-1993, alternative Society American GA: of Heating, Refrigerating, and Air Conditioning Engineers Inc., USA, 1993.

11. ASHRAE (1995) "Commercial/Institutional Ground Source Heat Pump Engineering Manual. American Society of heating, Refrigeration and Airconditioning Engineers", Inc. Atlanta, GA: USA.

12. Barabaro, S., Coppolino, S., Leone, C., and Sinagra, E. (1978) "Global solar radiation in Italy", Solar Energy 1978; 20: 431-38.

13. Baruah, D. (1995) "Utilisation pattern of human and fuel energy in the plantation", Journal of Agriculture and Soil Science 1995; 8(2): 189-92.

14. Bos, E., My, T., Vu, E. and Bulatao R. (1994) "World population projection: 1994-95", Baltimore and London: World Bank by the John Hopkins University Press; 1994.

15. CAEEDAC. (2000) "A descriptive analysis of energy consumption in agriculture and food sector in Canada", Final Report, February 2000.

16. Cantrell, J., and Wepfer, W. (1984)

"Shallow Ponds for Dissipation of Building Heat: A case Study", ASHRAE Transactions 90 (1): 239-246.

17. D'Apote, S.L. (1998) "IEA biomass energy analysis and projections", In: Proceedings of Biomass Energy Conference: Data, analysis and Trends, Paris: OECD; 23-24 March 1998.

18. Duchin, F. (1995) "Global scenarios about lifestyle and technology, the sustainable future of the global system", Tokyo: United Nations University; 1995.

19. Duffie J.A. and Beckman W.A. (1980) "Solar Engineering of Thermal Processes", New York: J. Wiley and Sons; 1980.

20. Dutt, B. (1982) "Comparative efficiency of energy use in rice production", Energy 1982; 6:25.

21. Givoni B. (1998) "Climate consideration in building and urban design", New York: Van Nostrand Reinhold; 1998.

22. Hall O. and Scrase J. (1998) "Will biomass be the environmentally friendly fuel of the future?", Biomass and Bioenergy 1998: 15: 357-67.

23. Kammerud R., Ceballos E., Curtis B., Place W., and Anderson B. (1984) "Ventilation cooling of residential buildings", ASHRAE Trans: 90 Part 1B, 1984.

24. Kavanaugh, S., Rafferty, K. (1997) "Ground source heat pumps. Design of Geothermal Systems for Commercial and Institutional Buildings", American Society of heating, Refrigeration and Airconditioning Engineers, Inc. Atlanta, GA: USA.

25. OECD/IEA. (2004) "Renewables for power generation: status and prospect", UK, 2004.

26. Pernille, M. (2004) "Feature: Danish lessons on district heating", (2004), Energy Resource Sustainable Management and Environmental March/April 2004: 16-17.

27. Rees W.E. (1999) "The built environment and the ecosphere: a global

perspective", Building Research and information 1999; 27(4): 206-20.

28. Shaviv E. (1989) "The influence of the thermal mass on the thermal performance of buildings in summer and winter", In: Steemers TC, Palz W., editors. Science and Technology at the service of architecture, Dordrecht: Kluwer Academic Publishers, 1989, p. 470-2.

29. Singh, J. (2000) "On farm energy use pattern in different cropping systems in Haryana", India, Germany: International Institute of Management-University of Flensburg, Sustainable Energy Systems and Management, Master of Science; 2000.

30. Sivkov S.I. (1964a) "To the methods of computing possible radiation in Italy", Trans. Main Geophys. Obs. 1964; 160.

31. Sivkov S.I. (1964b) "On the computation of the possible and relative duration of sunshine", Trans. Main Geophys Obs 160. 1964.

32. Thakur, C. Mistra, B. (1993) "Energy requirements and energy gaps for production of major crops in India", Agricultural Situation of India 1993; 48: 665-89.

33. The United Nations Framework Convention on Climate Change (UNFCCC). (2009) "The draft of the Copenhagen Climate Change Treaty", p. 3-181. 34. United Nations. (2003) "World urbanisation project: the 2002 revision", New York: The United Nations Population Division.

35. Wu, J. and Boggess, W. (1999) "The optimal allocation of conservation funds", Journal Environmental Economic Management. 1999; 38.

36. Yaldiz, O., Ozturk, H., Zeren, Y. (1993) "Energy usage in production of field crops in Turkey", In: 5<sup>th</sup> International Congress on Mechanisation and Energy Use in Agriculture. Turkey: Kusadasi; 11-14 October 1993.

37. S., and Fernando, Andrea. R. (2012). Identifying, developing, and moving sustainable communities through renewable energy, World Journal of Science. Technology and Sustainable Development, 9(4): 273-281.

38. ASHRAE. Handbook – Fundamentals (SI). American Society of Heating, Refrigerating, and Air Conditioning Engineers Inc., USA. 2010.

39. Bhatt, M. (2012). Energy efficient pumping systems for refrigerant and air conditioning plants. Cooling India Magazine, 8(9): 66-73.

40. Kothari, D. P., Singal, K. C., Rakesh, Ranjan (2011). Renewable energy sources and emerging technologies, 2<sup>nd</sup> Edition, Private Ltd, New Delhi, 2011.

## Biography

Abdeen Mustafa Omer (BSc, MSc, PhD) is a qualified Mechanical Engineer with a proven track record within the water industry and renewable energy technologies. He has been graduated from University of El Menoufia, Egypt, BSc in Mechanical Engineering. His previous experience involved being a member of the research team at the National Council for Research/Energy Research Institute in Sudan and working director of research and development for National Water Equipment Manufacturing Co. Ltd., Sudan. He has been listed in the WHO'S WHO in the World 2005, 2006, 2007 and 2010. He has published over 300 papers in peer-reviewed journals, 100 review articles, 5 books and 50 chapters in books.

