# **RESEARCH ARTICLE**

# Growth and reproduction of the greater weever (*Trachinus draco* L., 1758) along the eastern coast of the Black Sea

# Orhan Ak<sup>\*</sup>, Yasar Genç

Central Fisheries Research Institute, Vali Adil Yazar St. No: 4, 61250, Kasüstü, Yomra, Trabzon, TURKEY

\*Corresponding author: oak@sumae.gov.tr

#### Abstract

A total of 636 specimens of the greater weever, *Trachinus draco*, was collected monthly by bottom trawlers in the Eastern Black Sea. In order to identify some biological features of this species in the Black Sea, reproductive characteristics and growth parameters such as sex ratio, maturity stage, length at first maturity, spawning time, reproduction period, age, length-weight relationship, and condition factor were recorded. The female:male ratio was 1:1.04 ( $x^2$ : 0.27,  $x^2_{0.05,1}$ =3.84; P>0.05). Mean condition factors of females and males were 0.99055 and 0.95625, respectively. Taking into consideration of gonadosomatic index (GSI) and egg diameter, reproduction occurred in July and August. The age at first maturity was 1<sup>+</sup> year and the first reproduction length was 12.01 cm for females. The average diameter of mature egg was 0.91 ± 0.265 mm. Growth parameters of the von Bertalanffy equation were for females and males as follows:  $L\infty = 32.62$  cm, K= 0.18 y<sup>-1</sup>, to = -1.74 year, and  $W\infty = 232.54$  g, and  $L\infty = 29.31$  cm, K = 0.17 y<sup>-1</sup>, to = -2.28 year, and  $W\infty = 232.54$  g, respectively. The growth performance index ( $\Phi$ ) was 2.29, 2.17 and 2.36 for females, males and all specimens, respectively. The maximum age was 6+ years for females and 5+ years for males.

Key words: Greater weever, *Trachinus draco*, first maturity length, growth parameters, gonadosomatic index, Black Sea.

#### Introduction

The greater weever, *Trachinus draco*, is a venomous marine fish, lives near the eastern Atlantic coastline from Norway all the way to Morocco, even in the area extending to Madeira, Canary Islands, and the Mediterranean, Aegean, and Black Seas (Slastenenko 1956; Whitehead *et al.* 1984; Turan 2007). It's a

benthic species, living most of its life on sandy or muddy bottoms along the upper slope of the continental shelf from 15 to 150 m depth (Froese and Pauly 2007). Maximum length is 37.6 cm (Bagge 2004) and mainly brown individuals have poisonous spines on their first dorsal fin and gills. At night, this fish swim around freely, even pelagically. Spawning usually takes place from June to August (Muus and Nielsen 1999). It feeds on small invertebrates and fish; chiefly nocturnal (Morte *et al.* 1999).

The greater weever is caught mainly as bycatch in the Black Sea by purse seines, bottom trawl and gill nets. In Turkey, the greater weever is not of direct use to humans; however, this species has wide distribution and contributes to the biological richness of the fish fauna. Despite the wide distribution and the ecological importance of greater weever in the Black Sea, some aspects of its biology, such as reproduction traits, growth, distribution and feeding aspects are partially unknown. In the other areas of its distribution, the information on the greater weever comprises biological data such as length-weight relationship (Dorel 1986; Coull et al. 1989; Dulčić and Kraljević 1996; Merella et al. 1997; Goncalves et al. 1997; Moutopoulos and Stergiou 2002; Abdallah 2002; Mendes et al. 2004), distribution (Nelson 1994), feeding aspects (Morte et al. 1999), growth (Bagge 2004) and egg and larvae distribution (Ferreiro and Labarta 1988; Rodriguez et al. 2001; d'Elbée et al. 2009). In Turkey, the length-weight relationship of this species has been studied (Karakulak et al. 2006; Sangun et al. 2007; Kınacigil et al. 2008; Ak et al. 2009) as well as egg and larval distribution (Dehnik 1973; Yüksek 1993; Ak and Hossucu 2001; Satılmıs 2001; Ak 2004; Çoker 2003; Ak 2009).

Although, this species has no commercial value, its importance in the food chain and the Black Sea ecosystem is recognized. Undoubtedly, it is important to investigate also the population structure and changes of non-commercial fish species which are often taken as (partly unreported) bycatch. Knowledge on the sex ratio, spawning period, fecundity, condition factor, length frequency and growth aspects of the greater weever populations in the Black Sea is highly incomplete. Thus, this study aimed to elucidate some biological aspects of this species in the Black Sea.

# **Material and Methods**

A total of 636 individuals of the greater weever, *Trachinus draco*, was collected from the Eastern Black Sea monthly between January 2009 and December 2010 from the shore to a depth of 60 m (Figure 1) using a bottom trawl with 22.5 m width and 14 mm codend mesh size. All hauls were taken at durations ranging between 25 and 30 min during daytime. The trawling speed was around 2.5 knots, depending on the depth and the type of the substrate.

For each specimen, total length (TL,  $\approx 0.1$  cm) and total weight (W,  $\approx 0.01$  g) were measured. Age determination was carried out by reading whole otoliths (sagittal) against a black background under a reflected light in the stereoscopic microscope (Chilton and Beamish 1982) and assigned to age groups 0–6 years.

The growth equation,  $W = a^*L^b$ , was used to determine length-weight relationship (Ricker 1975) [W: total weight (g), L: fork length (cm), and "a" and "b": regression parameters]. The age-length and age-weight relationships were used to determine the formulas  $Lt = L\infty[1-e^{-k(t-to)}]$  and  $Wt = W\infty [1-e^{-k(t-to)}]^b$  respectively (Erkoyuncu 1995). The values of the compiled growth exponent were used for the calculation of condition factor (K), K=100\*W/L<sup>b</sup>, W= total body weight (g), L= total length (cm), b= growth exponent (Erkoyuncu 1995). The growth performance index ( $\Phi$  (cm.y<sup>-1</sup>) = lnk+2 ln  $L\infty$ .) was calculated according to Sparre *et al.* (1989).



Figure 1. Sampling area of the greater weever, *Trachinus draco*, along the Turkish coast of the Black Sea

Gonads were dissected and structural differences of the gonad were used to identify sex. Female: male ratio was calculated using mature individuals. Spawning period was established with monthly variations of the gonado somatic index GSI = [Wg/(Wt-Wg)]\*100, Wg: gonad weight (g), Wt : total weight (g) (Ricker 1975). The maturity stages were assessed according to Gunderson's (1993) scale: stage I juvenile; stage II resting; stage III developing; stage IV maturity; and stage V spent. Length at first maturity was defined as the length at which 50% of the population was near to spawning and it was calculated with the equations of r(1) = exp(-exp(-(a+bl))) and L50 = (-ln(-ln(0.5))-a)/b, where r(1) (%) is the proportion of matures in each length class, 1 (cm) is the fish length, L50 (cm) is the mean length at sexual maturity (50%), a is the intercept and b is the slope (King 1995).

#### Statistical Analysis

Differences in samples were presented based on the sample mean and standard error. Chi-square test was used to analyze differences in the sex ratio. All data sets were tested for normality and equal variances prior to further statistical analysis. T-test was used to elucidate the correlation between total lengths, weight (Zar 1996).

## Results

#### Length Frequency

A total of 636 individuals were sampled during the study period. All observed specimens varied in total length from 5.0 to 25.8 cm (Figure 2). The means, ranges and SE for total length and weight of male, female and immature fish are shown in Table 1.

While males were dominant in smaller size classes (10-16 cm), females were represented by larger length classes (17-22 cm). The maximum length (35 cm), however, was that of a male fish (Figure 2). In other words, the sex ratio of *T*. *draco* specimens in smaller length classes was in favour of males. The proportion of females increased in length classes greater than22 cm.

#### Sex Composition

The sex ratio was dominated by males. It attained its maximum value in November and December (m/f = 0.66 and 0.63, respectively).

The proportion of male, female and undetermined were 50.15% (n = 319), 48.11% (n = 306) and 1.72% (n = 11), respectively. The overall sex ratio did not significantly deviate from the hypothetical distribution of 1:1 ( $\chi^2_{0.05,1}$ =3.84; P>0.05), (Table 2).

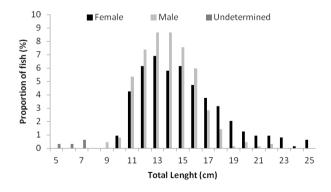


Figure 2. Length frequency distribution of females, males and undetermined of the greater weever, *Trachinus draco*, along the Turkish coast of the Black Sea

Cov	Z	<b>Min Length</b>	<b>Max Length</b>	Mean Length±Std. E	Min. Weight	Max. Weight	Mean Weight±Std. Dev
NOC Y	5	(cm)	(cm)	(cm)	(g)	(g)	(g)
Male	319	9,5	22,5	$14.31\pm0.121$	5,34	75,84	$22.08 \pm 0.601$
Female	306	10	25,8	$15.43\pm0.184$	6,96	131,76	$29.87 \pm 1.245$
Immature	11	5	7,5	$6.68 \pm 0.265$	1,01	2,93	$2.12\pm0.196$
All fish	636	5	25,8	$14.76\pm0.116$	1,01	131,76	$25.61 \pm 0.698$

 Table 1. Descriptive statistics for males, females and immature individuals of the greater weever, Trachinus draco, along the Turkish coast of the Black Sea

Table 2. Age composition and sex ratio of the greater weever, Trachinus draco, along the Turkish coast of the Black Sea

Age	Μ	Males	Fen	Females	To	Total	2
	Z	%		%	Z	%	x
0	ı	ı	ı	ı	ı	,	
1	170	53,29	161	52,61	331	52,96	0,24
7	116	36,36	92	30,07	208	33,28	2,77
З	23	7,21	28	9,15	51	8,16	0,49
4	9	1,88	14	4,58	20	3,2	3,20
5	4	1,25	7	2,29	11	1,76	0,82
9	0	0,00	4	1,31	4	0,64	4,00
Total	319	100	306	100	625	100	0,27
$\chi^{2} < \chi^{2}_{0.05}$	$c^{2}_{0.05,1}=3.84$						
Male/fer	male ration	o is not sigr	nificantly (	different in	the all a	t in the all age groups.	

#### Maturity Stages

The reproduction period of the greater weever occurred in the summer months. According to the monthly percentage composition of gonad maturity stages, immature fish were observed from early spring to late summer. In females, gonads started to mature in March and April. Within these months females were in juvenile and resting stages. In May and June, females were in juvenile, resting and developing stages. Mature stages peaked in July and August and were recorded until September (Figure 3).

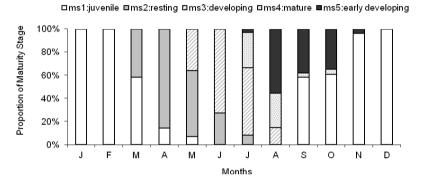


Figure 3. Monthly changes in the proportions of different maturity stages (ms) for female greater weever *Trachinus draco*, in 2008-2009, along the Turkish coast of the Black Sea

# Gonadosomatic Index (GSI)

Seasonal alternations in mean monthly gonadosomatic indices (GSI) of males and females are shown in Figure 4. Monthly variation in GSI followed that of maturity stages of gonads. The increase of GSI for females started in May until September with a peak in July ( $8.42 \pm 0.58$ ) with the minimum value of  $1.05 \pm$ 0.28 in December. For males the increase of GSI started in May until October with the maximum value of  $5.64 \pm 0.58$  in June and the minimum value of  $0.57 \pm 0.06$  in November and  $0.56 \pm 0.15$  in December.

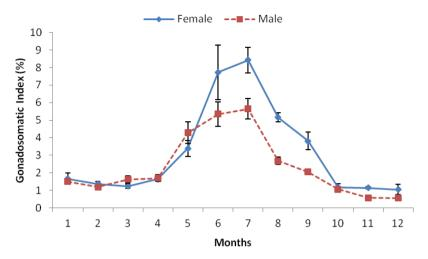


Figure 4. The monthly variation of GSI (means  $\pm$  SE) in the greater weever *Trachinus* draco for females and males, along the Turkish coast of the Black Sea

# Egg Diameter

The mean egg diameter at maturity was  $0.91 \pm 0.265$  mm. In this study, oocytes were recognized and the diameters thus ranged between 0.64 and 0.98 mm.

Length and Age at the First Sexual Maturity

Length at the first maturity (Lm50) was 12.01 for females (Figure 5). Age at first maturity was calculated by converting Lm50 to age by von Bertalanffy equation. There were no mature individuals observed in the age 0 group. Female reached the sexual maturity for the first time within one year.

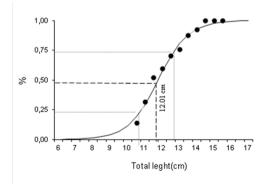


Figure 5. The length at first maturity (Lm50) in female of the greater weever *Trachinus* draco along the Turkish coast of the Black Sea

#### Condition Factor

For females, the monthly condition factor was the highest  $(0.79 \pm 0.02)$  during May (Figure 6). Compared to other months of the year, higher condition factors observed during the period from May to August. The same tendency was observed for males; the maximum value was  $0.82 \pm 0.02$  in May and the minimum was  $0.59 \pm 0.03$  in April.

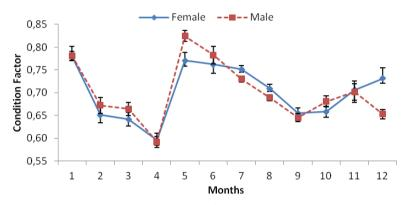


Figure 6. The monthly variation of condition factor (means  $\pm$  SE) in the greater weever, *Trachinus draco* for females and males, along the Turkish coast of the Black Sea

#### Length-Weight Relationship

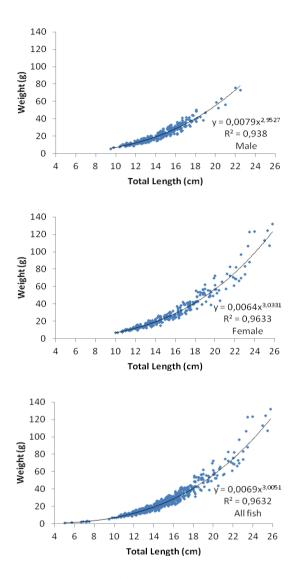
The length–weight relationship was estimated for the total samples and for both sexes separately (Figure 3). The mean total length and mean weight varied significantly between males and females (t-test; F <sub>Length</sub> = 38.411; F <sub>Weight</sub> = 63.423; n = 625; P<0.01). All sampled fish exhibited positive allometric growth (b<3). Male fish, however, showed negative allometric growth (b>3) (Figure 7).

# Age-Length

Six age classes ranging from 1 to 6 years for females and 1-5 years for males were determined (Table 3).

## Growth Parameters

Von Bertalanffy Growth Parameters as well as the growth performance index  $(\Phi)$  are shown for females, males and combined sexes in Table 4.



**Figure 7.** The length-weight relationships of the greater weever (*Trachinus draco*) for males, females and combined fish along the Turkish coast of the Black Sea

				Α	ge Class	es		
Length (cm)		I	П	ш	IV	V	VI	Total
9	Female Male	2						2
	Female	3 6						3 6
10	Male	5						5
	Female	27						27
11	Male	34						34
12	Female	36						36
12	Male	47						47
13	Female	43	1					44
15	Male	52	3					55
14	Female	27	10					37
	Male Female	24 19	31 10					55 39
15	Male	5	43					39 48
	Female	3	26	1				30
16	Male	5	35	3				38
	Female		21	3				24
17	Male		4	14				18
18	Female		11	9				20
18	Male			6	2	1		9
19	Female		2	10	1			13
17	Male				1			1
20	Female		1	4	3			8
	Male Female			1	3			3 6
21	Male			1	5	1		1
	Female				5	1		6
22	Male				U	2		2
22	Female					4	1	5
23	Male							
24	Female					1		1
24	Male							
25	Female					1	3	4
	Male	1(1	02	20	1.4	7	4	207
	n Mean	161	92	28	14	7	4	306
Female	Length	13,12	16,52	19,04	21,41	23,53	24,95	15,44
Female	SD	1,37	1,31	0,96	0,92	0,9	1,02	3,12
	SE	0,11	0,14	0,18	0,25	0,34	0,51	0,18
	n	170	116	23	6	4	. ,= -	319
	Mean							
Male	Length	12,73	15,53	17,48	19,37	21,08		14,32
	SD	1,18	0,83	0,51	1,12	1,64		2,17
	SE	0,09	0,08	0,11	0,46	0,82		0,12

**Table 3.** Age-length for the greater weever, *Trachinus draco* (females and males) along the Turkish coast of the Black Sea

	L∞ (cm)	<b>W∞ (g)</b>	K	t0	n	r2	Φ (cm.y-1)
Male	29,31	180,21	0,17	-2,28	319	0.994	2.176
Female	32,62	232,54	0,18	-1,74	306	0.996	2.298
All (add 0+ age)	28,62	164,55	0,28	-0,89	636	0.966	2.364

 Table 4. Von Bertalanffy growth parameters of the greater weever, Trachinus along the Turkish coast of the Black Sea

# Discussion

In this study, the maximum total length recorded for the biggest female was 25 cm. The maximum length in the Algarve coast (Southern Portugal) of Atlantic was reported 39.6 cm (Santos *et al.* 2002), in the water of the Kattegat (Denmark) as 38.3 cm (Bagge 2004), in the Western Mediterranean Coast as 26.5 cm (Morey *et al.* 2003), in the Turkish Northeastern Mediterranean Coast as 20 cm (Sangun *et al.* 2007), in the Aegean Sea as 36.6 cm (Kınacıgil *et al.* 2008and as 32 cm (Moutopolus and Stergiou 2002), in the Black Sea as 35 cm (Ak *et al.* 2009). Because of the fact that the Eastern Black Sea is closed to trawling and the greater weever is not targeted species, the maximum length value in our study were low. According to Bagge (2004), the greater weever is a long-lived species and the oldest males and females reach 13 and 14 years and maximum length 38 cm in the Kattegat (Denmark). These fish reached a length of 23.7 and 24.4 cm at the age of 6 years, comparable to the present study. Nevertheless males were not observed within this age group.

It is defined that the sexual development of the greater weever occured in the period between April and May and the spawning period was between June and August. Dekhnik (1973), Satılmış (2001) and Ak (2009) found the eggs of this species during the ichthyoplankton surveys carried out in the same region in July and August in the Black Sea. It is reported that the reproduction period of the greater weever is between April-September in the Aegean Sea (Ak and Hossucu 2001; Coker 2003), May-August in the Marmara Sea (Yüksek 1993) and July-October in the Mediterranean, (Ak 2004). The water temperature in the Aegean Sea starts increasingearlier than in the Black Sea, which may result in earlier induction of gonad development or faster gonad development. Bagge (2004) reported that both males and females reach spawning condition in June -August, peaking in July and >50% of both sexes were spent (post-spawning condition) in July. In September, no individuals in spawning condition were observed. Kinacigil et al. (2008) reported that the gonad of this species in the Aegean Sea developed at the total length of 15.3 cm in males and 16.2 cm in females.

The weight-length relationship which was calculated for the stock showed that female and all sampled fish exhibited positive allometric growth (Table 5). Even

though the change of b values depends primarily on the shape and fatness of the species, more specific factors may be responsible for the differences in parameters of the length-weight relationship among seasons and years, such as temperature, salinity, food (quantity, quality and size), sex, time of year and stage of maturity (Ricker 1973; Pauly 1984; Sparre 1992). The findings in this study were in good agreement with the findings in previous studies.

Dogion	Sov	Ν	Lmin-max	0	h	Source
Region	Sex	IN	Lmin-max	a	b	Source
Bay of Biscay, France	All	176	7.0-38.0	0,00927	2.874	Dorel 1986
Eastern Adriatic	All	22	9.2-26.8	0,0213	2.934	Dulčić and Kraljević 1996
Balearic Islands, Spain	All	14	9.6-24.2	0,0074	2.930	Merella <i>et al.</i> 1997
South coast, Portugal	All	497	14.0-34.0	0,0164	2.930	Gonçalves <i>et al.</i> 1997
Greece	All	85	14.5-32.0	0,00441	3.120	Stergiou and Moutopoulos 2001
Mediterranean Sea, Egypt	All	170	10.0-23.0	0,0114	2.800	Abdallah 2002
Portugal	All	65	22.0-36.8	0,0035	3.173	Mendes <i>et al.</i> 2004
Gökceada Island, Turkey	All	32	4.4-35.2	0,0243	2.578	Karakulak <i>et al.</i> 2006
Saros Bay, Turkey	All	1025	15.0-37.0	0,00366	3.202	İsmen et al. 2007
Mediterranean, Turkey	All	54	9–20	0,0052	3.090	Sangun et al. 2007
Mediterranean Sea, Turkey	All	2	20,6	0,0064	2.997	Gökçe et al. 2010
	All	94	15.3-36.6	0,005	3.137	YZ
Aegean Sea,	Female	52	-	0,004	3.138	Kınacigil <i>et al.</i>
Turkey	Male	36	-	0,004	3.211	2008
	All	336	5-25.8	0,0069	3.005	
Black Sea	Female	306	10-25.8	0,0064	3.033	This study
	Male	319	5-22.5	0,0079	2.952	-

 Table 5. Comparison of length-weight relationships for the greater weever, Trachinus draco in various areas

The sex ratio of this greater weever population (m:f = 1.04:1) was always in favour of males and this has been mentioned previously by Bagge (2004). However, Kınacigil *et al.* (2008) did not suggest any significant sex ratio differences in samples of greater weever in the Aegean Sea.

Both sexes mature already at the age of  $1^+$ .Bagge (2004), however, mentioned that female greater weever attain their sexual maturity at 14 cm standard length in the Kattegat (Denmark). This difference may be due to the fact that the sexual maturity is a function of the size and may be influenced by abundance and seasonal availability of food, temperature, photoperiod and by other environmental factors in different localities (King 1995).

# Doğu Karadeniz sahillerinde Trakonya balığının (*Trachinus draco* L., 1758) büyüme ve üreme özellikleri

# Özet

Doğu Karadeniz'de dip trolü ile aylık olarak yakalanan 636 adet Trakonya (*Trachinus draco*) balığının cinsiyet oranı, olgunlaşma safhası, ilk üreme boyu, üreme zamanı, ilk üreme yaşı, boy ağırlık ilişkisi, kondisyon faktörü gibi büyüme ve üreme özellikleri çalışılmıştır. Örneklerin %48.11 I dişi, %50.15'I erkek ve %1.72'si cinsiyeti belirlenemeyen bireylerden oluşmuştur. Dişi erkek oranı 1:1.04 (x<sup>2</sup>: 0.27, x<sup>2</sup><sub>0.05,1</sub>=3.84; P>0.05)'dır. Gonadosomatik Indeks (GSI) ve yumurta çaplarına göre üreme Temmuz ve Ağustos aylarında meydana gelmektedir. İlk üreme 1 yaşın sonunda ve dişiler için ilk üreme boyu 12.1 cm'dir. Olgunlaşmış yumurtaların ortalama çapı 0.91 ± 0.265 mm'dir. Kondisyon faktörünün aylık değişimi cinsiyetlere göre önemsiz bulunmuştur (P>0.01). Von Bertalanffy büyüme denklemleri dişi ve erkek bireyler için sırasıyla  $L\infty = 32.62$  cm,  $K = 0.18 y^{-1}$ , to = -1.74 yıl, ve  $W\infty = 232.54$  g, ve  $L\infty = 29.31$  cm,  $K = 0.17 y^{-1}$ , to = -2.28 yıl, ve  $W\infty = 232.54$  g. Büyüme performans indeksi dişi, erkek ve tüm bireyler için sırasıyla ( $\Phi$ ) 2.29, 2.17 ve 2.36 olarak hesaplanmıştır. Maksimum yaş dişiler için 6+ yıl ve erkekler için 5+ yıl olarak bulunmuştur.

## References

Abdallah, M. (2002) Length-weight relationship of fishes caught by trawl off Alexandria, Egypt. *Naga ICLARM Q.* 25 (1): 19-20.

Ak, O. (2009) Fish egg and larvae distribution with egg production and distribution of economic demersal fishes whiting (*Merlangius merlangus euxinus* Nordmann, 1840) and red mullet (*Mullus barbatus ponticus*, Ess. 1927) in Trabzon coast. Ph.D. Thesis. Ataturk University, Department of Aquaculture, Erzurum, 151 pp. (in Turkish).

Ak, O., Kutlu S., Aydın, İ. (2009) Length-weight relationship of fishes caught by bottom trawl off Trabzon coast (East Black Sea), Turkey. *Turkish Journal of Fisheries and Aquatic Sciences* 9 (1): 125-126 (in Turkish).

Ak, Y. (2004) The abundance and distribution of the pelagic eggs and larvae of some teleost fishes in off Erdemli, Mersin. PhD Thesis, Ege University, Fisheries Faculty, 387 pp. (in Turkish).

Ak, Y., Hoşsucu, B. (2001) The abundance and distribution of teleost fish larvae in İzmir Bay. *E.U. TrJFAS.* 18 (1-2): 155-173. (in Turkish).

Avşar, D. (1998) Fisheries Biology and Population Parametres No: 5. Baki Publisher. Adana, 303 p. (in Turkish).

Bagge, O. (2004) The biology of the greater weever (*Trachinus draco*) in the commercial fishery of the Kattegat. *ICES Journal of Marine Science* 61: 933-943.

Chilton, D. E., Beamish, R. J. (1982) Age determination methods for fishes studies by the groundfish program at the Pacific Biological Station. *Canadian Spec. Pub. Fis. Aqu. Sci.* 60: 102.

Coull, K. A., Jermyn, A. S., Newton, A. W., Henderson, G. I., Hall, W. B. (1989) Length-weight relationships for 88 species of fish encountered in the North Atlantic. *Scottish Fish. Res. Rep.* (43): 80 p.

Çoker, T. (2003) The abundance and distribition of the pelagic eggs and larvae of some teleost fishes in İzmir Bay. Ege Üniv., Fisheries Faculty, Doctoral Thesis, 539 p. (in Turkish).

d'Elbée, J., Castège, I., Hémery, G., Lalanne, Y., Mouchès, C., Pautrizel, F., D'Amico, F. (2009) Variation and temporal patterns in the composition of the surface ichthyoplankton in the southern Bay of Biscay (W. Atlantic). *Continental Shelf Research* 29 (8): 1136-1144.

Dehnik, T. V. (1973) Ichthyoplankton of the Black Sea, Cernova Moria Haukova, Kiev, 234 p.

Dorel, D. (1986) Poissons de l'Atlantique nord-est relations taille-poids. Institut Francais de Recherche pour l'Exploitation de la Mer. Nantes, France. 165 p.

Dulčić, J., Kraljević, M. (1996) Weight-length relationship for 40 fish species in the eastern Adriatic (Croatian waters). *Fish. Res.* 28 (3): 243-251.

Erkoyuncu, İ. (1995) Fisheries Biology and Population Parametres. Ondokuz Mayıs University, Publisher, Samsun, 265 p. (in Turkish).

Ferreiro, M. J., Labarta, U. (1988) Distribution and abundance of teleostean eggs and larvae on the NW coast of Spain. *Mar. Ecol. Prog. Ser.* 43: 189-199.

Froese, R., Pauly, D. (2007) FishBase version (2012-11) Available at http://www.fishbase.org (accessed 06 June. 2011).

Gonçalves, J. M. S., Bentes, L., Lino Ribeiro, P. G. J., Canário, A. V. M., Erzini, K. (1997) Weight-length relationships for selected fish species of the small-scale demersal fisheries of the south and south-west coast of Portugal. *Fish. Res.* 30: 253-256.

Gökçe, G., Çekiç, M., Filiz, H. (2010) Length-weight relationships of marine fishes off Yumurtalık coast (Iskenderun Bay), Turkey. *Turk J. Zool.* 34: 101-104.

Karakulak, F. S., Erk, H., Bilgin, B. (2006) Length-weight relationships for 47 coastal fish species from the northern Aegean Sea, Turkey. *J. Appl. Ichthyol.* 22: 274-278.

Kınacıgil, H. T., İlkyaz, A. T., Metin, G., Ulaş, A., Soykan, O., Akyol, O., Gurbet, R. (2008) Determining the first reproduction length, age and growth parameters of Aegean Sea demersal fish for the regulation of fisheries management. TÜBİTAK-ÇAYDAG. 327 pp. (in Turkish).

King, M. (1995) Fisheries Biology, Assessment and Management. Fishing News Books, Blackwell Scientific Publications Ltd, Oxford, 341 pp.

Mendes, B., Fonseca, P., Campos, A. (2004) Weight-length relationships for 46 fish species of the Portugese west coast. *J. Appl. Ichthyol.* 20: 355-361.

Merella, P., Quetglas, A., Alemany, F., Carbonell, A. (1997) Length-weight relationship of fishes and cephalopods from the Balearic Islands (western Mediterranean). *Naga ICLARM Q.* 20 (3/4): 66-68.

Morey, G., Moranta, J., Massut'i E., Grau, A., Linde, M., Riera, F., Morales-Nin, B. (2003) Weight–length relationships of littoral to lower slope fishes from the western Mediterranean. *Fisheries Research* 62: 89-96.

Morte, M. S., Redon, M. J., Sanz Brau, A. (1999) Feeding habits of *Trachinus draco* of the eastern coast of Spain (western Mediterranean). *Vie Milieu* 49: 287-291.

Moutopoulos, D. K., Stergiou, K. I. (2002) Length-weight and length-length relationships of fish species from the Aegean Sea (Greece). *Journal of Applied Ichthyology* 18: 200-203.

Muus, B. J., Nielsen, J. G. (1999) Sea fish. Scandinavian Fishing Year Book, Hedehusene, Denmark, 340 pp.

Nelson, J. S. (ed.) (1994) Fishes of the World. John Wiley and Sons, New York, 600 pp.

Pauly, D. (1984) Fish Population Dynamics in Tropical Waters: A Manual for Use with Programmable Calculators. ICLARM, Manila, Philippines, 325 pp.

Ricker, W. E. (1973) Linear regression in fisheries research. J. Fish. Res. Board Can. 30: 409-434.

Ricker, W.E. (1975) Computation and interpretation of biological statistics of fish populations. *Bull. Fish. Res. Bd. Can.*191: 382-391.

Rodríguez, J. M., Barton, E. D., Eve, L., Hernández-León, S. (2001) Mesozooplankton and ichthyoplankton distribution around Gran Canaria, an oceanic island an oceanic island in the NE Atlantic. *Deep-Sea Research I* 48: 2161-2183.

Sangun, L., Akamca, E., Akar, M. (2007) Weight-length relationships for 39 fish species from the North-Eastern Mediterranean coast of Turkey. *Turkish Journal of Fisheries and Aquatic Sciences* 7: 37-40.

Santos, M. N., Saldanha, H. J., Garcia, A. (2002) Observations on by-catch from a tuna trap off the Algarve (Southern Portugal). *Col. Vol. Sci. Pap., ICCAT* 54 (5): 1726-1732.

Satilmiş, H. H. (2001) The abundance and distribution of the pelagic eggs and larvae of some teleost fishes in Sinop. Ondokuz Mayıs University, Fisheries Faculty, Master Thesis, 90 pp. (in Turkish).

Slastenenko, E. P. (1956) Fishes of Black Sea Basin. E.B.K. Publisher, Istanbul, 711 pp.

Sparre, P. (1992) Introduction to Tropical Fish Stock Assessment. Part I Manual. FAO Fisheries Technical Paper 306/1. Rev 1. Rome, 376 pp.

Sparre, P., Ursin, E., Venema, S. C. (1989) Introduction to Tropical Fish stock Assessment. Part 1, Manual, FAO Fish. Tech. Paper, No. 306-1, FAO, Rome, 337 pp.

Stergiou, K. I., Moutopoulos, D. K. (2001) A review of length-weight relationships of fishes from Greek marine waters. *Naga ICLARM Q.* 24 (1/2): 23-39.

Turan, C. (2007) Atlas and Systematics of Marine Bony Fish of Turkey. Nobel Publisher, Adana, Turkey, 549 pp. (in Turkish).

Whitehead, P. J. P., Bauchot, M. L., Hureau, J. C., Nielsen, J., Tortonese, E., (1984) Fishes of the North-eastern Atlantic and the Mediterranean. UNESCO, Paris, 1473 pp.

Yüksek, A. (1993) Distribution and abundance of pelagic eggs and larvae of teleost fishes in a northern Marmara Sea. Ph.D. Thesis. Institute of Marine Sciences and Management, Istanbul University, 143 pp. (in Turkish).

Zar, J. H. (1996) Biostatistical Analysis. Prentice-Hall, Englewood Cliffs, NJ.

**Received:** 10.12.2012 **Accepted:** 10.01.2013