Hittite Journal of Science and Engineering, 2016, 3 (2) 111-116 ISSN NUMBER: 2149-2123 DOI: 10.17350/HJSE19030000040



An Edible Mushroom With Medicinal Significance; Auricularia polytricha

Emre Avcı¹, Gamze Çağatay¹, Gülçin Alp Avcı¹, Menderes Suiçmez¹ and Şule Coşkun Cevher² ¹ Hitit University, Faculty of Science and Arts, Department of Molecular Biology and Genetics, Çorum, TURKEY ² Gazi University, Faculty of Science and Arts, Department of Biology, Ankara, TURKEY

ABSTRACT

uricularia polytricha, also known as wood ear mushroom, is a macrofungus. The aim A of study was to determine the antioxidant and antimicrobial activities of A. polytricha extracts with two different solutions. We used ethanol and distilled water as a solvent in order to prepare mushroom extracts. The water and ethanol extracts were evaluated for the total antioxidant status according to the procedures described in TAS Assay Kit (Rel Assay Diagnostics®, Turkey). Antimicrobial activity was investigated with disc diffusion method against two gram positive bacteria, two gram negative bacteria and one yeast. TAS values of ethanol extracts were determined higher than that of in distilled water extracts. In addition, it was observed that ethanol extracts have antimicrobial activity whereas water extracts have no antimicrobial activity. Ethanol extracts were more effective against Candida albicans (15.6 ± 1.5 mm) than other microorganisms. Significantly, ethanol extracts of mushroom showed antifungal activity. Among other four test microorganisms, Pseudomonas aeroginosa (13.1 ± 1.9 mm) had higher antimicrobial activity. In conclusion, the investigation of antioxidant and antimicrobial activities of edible mushrooms have become important for the discovery of new antimicrobial agents. A. polytricha has both antioxidant and antimicrobial properties against to C. albicans, E. coli, E. faecalis, P. aeroginosa, and S. aureus. And also, other positive contributions to health of this mushroom will be determined by means of the other studies planned.

Article History:

Received: 2016/12/01 Accepted: 2016/12/20 Online: 2016/12/31

Correspondence to: Gamze Çağatay, Hiti University, Faculty of Science and Arts, Department of Molecular Biology and Genetics, Çorum, Turkey Tel: +90 (364) 226 7000-1716 Fax: +90 (364) 227 7005 E-Mail: gamzecagatay@hiti.edu.tr

Keywords:

Auricularia polytricha; Total Antioxidant Status; Antimicrobial Activity; extraction.

INTRODUCTION

Mushrooms play an important role in the carbonnitrogen cycle by breaking down organic substance in nature [1]. In addition to its existence for centuries, fungi have been used as nutritious food in daily meal and therapeutic agent in medicine because they are rich in protein, vitamins, and minerals [2].

Auricularia polytricha is a macrofungus that is a member of Basidiomycota class and belongs to Auriculariaceae family [3]. They grow in Asia, tropical America, and other regions of the world [4]. The spread of fungal spores of *A. polytricha* are present in high amount during late July [5]. Culturing of this fungus is not difficult but slow like some other fungi [6]. *A. polytricha* is edible mushroom. When the mushroom is fresh, the structure becomes rubbery, gelatinous, and ear-like. In contrast, it becomes shapeless and brittle if it is dried [7, 8]. As a consequence of its nutrient and medical value, the consumption and cultivation of *A. polytricha* have increased rapidly [9-12].

Up to now, some studies showed that lots of different mushroom species have antioxidant, cytotoxic, anti-proliferative, anti-diabetic, antimicrobial, and anti-inflammatory effects [13-18] In addition, since cell wall glucans of fungi indicates immunomodulatory properties, their secondary metabolites are active against bacteria and viruses [19, 20]. The aim of the present study is to evaluate the total antioxidant status and antimicrobial effects of *A. polytricha*.

MATERIALS AND METHODS

Preparation of Mushroom Extract

Auricularia polytricha was obtained commercially (Agroma Food, Turkey). Dried mushroom samples were grounded in a grinder using a 2 mm diameter mesh. Then, they (10 g) were extracted in a Soxhlet extractor sequentially with 250 ml of distilled water and ethanol for 12 h. All the solvent extracted fractions were subjected in a rotary vacuum evaporator (Stuart Rotary Evaporator, RE300P). The residues were incubated a bit more of dryness for a while in an oven at 40°C. The test residues were prepared as stocks using ultra-pure water and ethanol (1.5 mg/ml). After that, the extracts were filtered with 0.45 micrometer pore diameter to sterilize and tested for antimicrobial and the total antioxidant works. Extracts were kept in dark at 4^oC until executing the experiments.

Determination of Total Antioxidant Status (TAS)

The water and ethanol extracts were evaluated for the total antioxidant status according to the procedures described in TAS Assay Kit (Rel Assay Diagnostics', Turkey). The data were calculated as a novel automated measurement method developed by Erel in 2004 [28]. In this method, the Fenton reaction forms a hydroxyl radical which was reacted with colorless substrate o-dianisidine. As a result of this reaction, a bright yellowish-brown dianisyl radical was obtained. The results were expressed as micromolar Trolox equivalents per liter (μmol Trolox Eq/L).

Determination of Antimicrobial Activity

Microorganisms and Growth Conditions

Enterococcus faecalis (ATCC-29212), Staphylococcus aureus (ATCC-25923) as gram-positive bacteria, Pseudomonas aeroginosa (ATCC-27853) and Escherichia coli (ATCC-25922) as gram-negative bacteria, and Candida albicans (ATCC-10231) as fungus were grown in order to investigate the antibacterial and antifungal effects of A. polytricha. Nutrient broth and agar (Diffco) were used for all microorganism culture. All strains were obtained from culture collection at -20°C in an appropriate medium containing 10% glycerol at Hitit University, Faculty of Science and Arts, Department of Molecular Biology and Genetic, Microbiology Research Laboratory Culture Collection.

Disc Diffusion Method

The antimicrobial activity of mushrooms extracts was evaluated through disc diffusion method. Microorganisms were activated two times in nutrient broth and incubated at 37°C for 16-24 hours. After the activation for two times, optical density (OD) was adjusted to approximately 0.600 (OD $_{600}\,\approx\,600)$ for all microorganisms. 100 µl of culture suspensions were inoculated on Mueller Hinton Agar (MHA). Sterile prepared discs from Whatman Filter paper were placed into petri dishes. 10 µL of extracts dissolved previously within respective solvents (ultra-pure water and ethanol) were poured and incubated at 37°C for 24 hours. All inhibition zones were measured.

Statistical Analysis

Statistical analysis was performed on the data by SPSS 20.0 Bivariate Correlation Analysis (SPSS Inc., Chicago) with statistical significance determined at P < 0.05. All experiments were done in duplicate, and mean values are presented. The results were expressed as means ± standard deviations (SD).

RESULTS AND DISCUSSION

Determination of Total Antioxidant Status (TAS) of Extracts

In recent years, the antioxidant properties of mushrooms have been widely reported by many authors [22-25]. Researchers reported that Auricularia polytricha has lowering blood-fat, antioxidant, antitumor, and immunomodulatory activities [26-28]. In the present study, antioxidant activity of A. polytricha mushroom extracts with ethanol and distilled water investigated by TAS method is presented in Table 1. The antioxidant activity of distilled water extract was found to be 0.91 µmol Trolox Eqv./L. In contrast, ethanol extract was found as 0.73 µmol Trolox Eqv./L. When the antioxidant capacities of the extracts were compared, the distilled water extract of A. polytricha displayed higher capacity than ethanol extract.

In the literature, several studies related to the antioxidant activities of A. polytricha are present. In these studies, both ethanol and water extracts of A. polytricha have significant antioxidant activities determined using different methods such as in vitro free radical scavenging assays, DPPH assay and TAS assay [29-30]. In a previously reported work, A. polytricha had high DPPH scavenging activity [31]. Another study showed that A. polytricha, which is among the edible mushrooms, had the strongest radical scavenging and metal chelating activities in addition to the highest polyphenolic and flavonoid contents [32].

Table 1. Antioxidant activities of A. polytricha extracts in water and ethanol solvents.

Total Antioxidant Status were calculated as umol Trolox Egy./L

Determination of Antimicrobial Activity of *A. polytricha* Extracts

Until now, antimicrobial activities of A. polytricha have been studied in different solvents such as ethanol and methanol. In a study, it was reported that A. polytricha has moderate inhibition against gram-positive S. aureus and gram-negative P. aeroginosa [32]. When using methanol as solvent for extraction process, antifungal activities of mushroom extract were inactive against C. albicans whereas A. polytricha inhibited the growth of E. coli and S. aureus [33]. In our study, antimicrobial activity of distilled water and ethanol extracts of A. polytricha was investigated against the test organisms. Antimicrobial activity results of mushroom extracts are summarized at Table 2. Ethanol extracts of A. polytricha had antimicrobial activity while no antimicrobial activity of distilled water extracts was observed against any of the organisms. The diameters of inhibition growth zones were measured as mm. As tested organisms, two species of gram positive bacteria (S. aureus and E. faecalis), two species of gram negative bacteria (P. aeroginosa and E. coli) and one species of fungi (C. albicans) were used. In ethanol mushroom extracts, the maximum inhibitory zone was determined against C. albicans (15.6 ± 1.5 mm) followed by P. aeroginosa (13.1 ± 1.9 mm), E. coli $(10.6 \pm 1.9 \text{ mm})$, and E. faecalis $(10.3 \pm 0.5 \text{ mm})$. In contrast, the minimum zone of inhibition was obtained against S. aureus (9.6 ± 0.8 mm). All microorganisms used in this study were found to have various degrees of zone. Additionally, the inhibition zones of tested

microorganisms are shown in Figure 1 and 2. It could be concluded that A. polytricha had a significant antifungal activity and also was very active especially against Gramnegative bacteria in contrast to Gram-positive bacteria. All these results indicated that different extracts prepared in various solvents including ethanol, water, and methanol can have various degree of antimicrobial activity of A. polytricha. This situation could stem from different antimicrobial activity on the microorganisms of each solvent.

CONCLUSIONS

Currently, the investigation of antioxidant and antimicrobial activities of edible mushrooms has become significant. We studied the antioxidant and antimicrobial properties of ethanol and water extracts of A. polytricha. Results showed that both water and ethanol extracts have antioxidant activity. In addition, ethanol extracts had antimicrobial activity on tested organisms; but, antimicrobial properties were not determined in the distilled water extracts. In conclusion, the investigation of antioxidant and antimicrobial activities of edible mushrooms have become important for the discovery of new antimicrobial agents. A. polytricha has both antioxidant and antimicrobial properties against to C. albicans, E. coli, E. faecalis, P. aeroginosa, and S. aureus. And also, other positive contributions to health of this mushroom will be determined by means of the other studies planned.

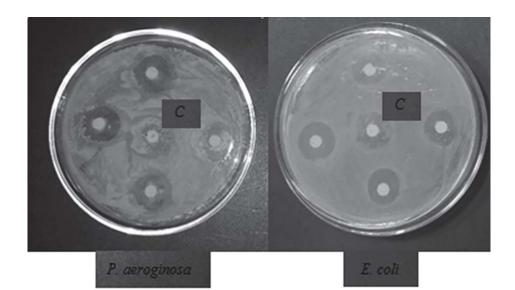
Table 2. Antimicrobial effects of ethanol extract obtained from A. polytricha

Mushrooms Extracts		S. aureus ATCC 25923	E. faecalis ATCC 29212	P. aeroginosa ATCC 27853	E. coli ATCC 25922	C. albicans ATCC 10231
Ethanol extract	IZ	9.6±0.8	10.3 ± 0.5	13.1 ± 1.9	10.6 ± 1.9	15.6 ± 1.5
	AI	1.0	1.01	1.13	1.08	1.15
Water extract		ND	ND	ND	ND	ND
Antibiotic		7.0 ± 1.0	9.5 ± 2.0	8.7 ± 2.2	10.5 ± 2.5	ND
Antifungal		ND	ND	ND	ND	10.5 ± 1.5

Values are mean of duplicate readings (mean \pm S.D).

Antibiotic: Gentamycin; Antifungal: Flucanozole; ND: Not Determinate

IZ= Inhibition zone (in mm) includes the diameter of disc (6 mm); Al (activity index) = IZ of test sample / IZ of standard. Standards: Distilled Water (10µl/disc), Sodium hypochloride 3% (10µl/disc), Hydrogen peroxide 1% (10µl/disc)



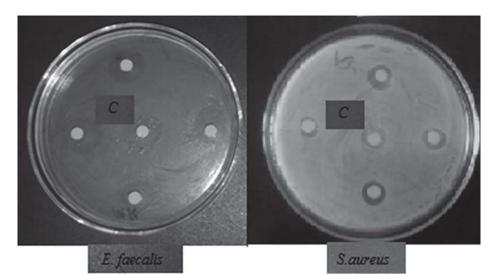




Figure 1. Zones of inhibition of ethanol extract (10 µl) which is obtained from A. polytricha. C; Control- ethanol without extract.

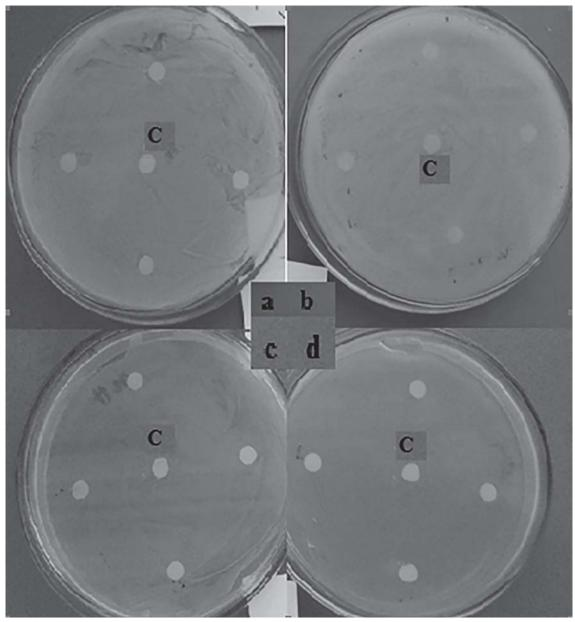


Figure 2. Zones of inhibition of water extract (10 µl) which is obtained from *A. polytricha*. a; *S. aureus* (ATCC-65389), b; *E. faecalis* (ATCC-29212), c; *P. aeroginosa* (ATCC-27853) and d; *E. coli* (ATCC-25922), C; Control- ethanol without extract.

REFERENCES

- 1. Stern KR, Bidlack JE, Jansky SH. Kingdom Fungi. In: Stern KR, ed. Introductory plant biology. 11th ed. 2008.
- Hung PV, Nhi NNY. Nutritional composition and antioxidant capacity of several edible mushrooms grown in the Southern Vietnam. International Food Research Journal (2012) 19(2): 611–615.
- 3. Lowy B. A Morphological Basis for Classifying the Species of Auricularia. Mycologia (1951) 43: 351–358.
- Yu M, Bo M, Luo X, Zheng L, Xu X. Molecular Diversity of Auricularia polytricha Revealed by Inter–Simple Sequence Repeat and Sequence–Related Amplified Polymorphism Markers. Current Microbiology (2008) 56:240-245.
- Jonathan S.G. Vegetative growth requirements and antimicrobial activities of some higher fungi in Nigeria. Ph.D Thesis. University of Ibadan (2002).
- Irawati D, Hayashi C, Takashima Y, Wedatama S, Ishiguri F, Lizuka K, Yoshizawa N, Yokota S. Cultivation of the edible mushroom Auricularia polytricha using saw dust based substrate made of three Indonesian commercial plantation species, Falcataria moluccana, Shorea sp., and Tectona grandis. Micologia Aplicada International (2012) 24 (2): 33–41.
- Zoberi M.H. Tropical Macrofungi. Macmillan. Press London (1972) pp: 158.

- Jonathan SG, Bawo DD, Adejoye DO, Briyai OF. Studies on Biomass Production in Auricularia polytricha Collected from Wilberforce Island, Bayelsa State, Nigeria. American Journal of Applied Science (2009) 6: 182–186.
- Wu CM, Chen QH. Anticoagulation and antihyperlipidemia action of the polysaccharide from Auricularia polytricha. J China Pharm Univ (1991) 22:164-166.
- Sheu F, Chien PJ, Chien AL. Isolation and characterization of an immunomodulatory protein (APP) from the Jew's Ear mushroom Auricularia polytricha. Food Chem (2004) 87:593-600.
- 11. Koyama K, Akiba M, Imaizumi T. Antinociceptive constituents of Auricularia polytricha. Planta Med (2002) 68:284-285.
- Mau JL, Chao GR, Wu KT. Antioxidant properties of ethanolic extracts from several ear mushrooms. J Agric Food Chem (2001) 49:5461-5467.
- Thohinung S, Kanokmedhakul S, Kanokmedhakul K, Kukongviriyapan V, Tusskorn O, Soytong K. Cytotoxic 10-(indol-3-yl)-[13]cytochalasans from the fungus Chaetomium elatum ChEO1. Archives of Pharm Research (2010) 33: 1135-1141.
- Jiang J, Sliva D. Novel medicinal mushroom blend suppresses growth and invasiveness of human breast cancer cells. International Journal of Oncology (2010) 37: 1529 - 1536.
- Fortes RC, Novaes MRCG. Effects of dietary supplementation with Agaricales mushrooms and other fungi in medicinal therapy against cancer. Revista Brasileira de Cancerologia. (2006) 52: 363 - 371.
- Barros L, Baptista P, Estevinho LM, Ferreira ICFR. Bioactive properties of the medicinal mushroom Leucopaxillus giganteus mycelium obtained in the presence of different nitrogen sources. Food Chemistry (2007) 105: 179 - 186.
- Luo KW, Yu ZM, Co NN, Wu SH, Wu P, Fung KP, Kwok TT. Suillin from the mushroom Suillus placidus as potent apoptosis inducer in human hepatoma HepG2 cells. Chemico-Biological Interactions (2009) 181: 168 - 174.
- Kim SH, Song YS, Kim SK, Kim BC, Lim CJ, Park EH. Antiinactivities of the n - BuOH subfraction of mushroom Phellinuslinteus. Journal of Ethnopharmacology (2004) 93: 141 - 146.
- Kupra J, Anke T, Oberwinkler G, Schramn G, Steglich W. Antibiotics from basidiomycetes VII. Crinipellis stripitaria (Fr.) Pat. Journal of Antibiotics (1979) 32: 130–135.
- Brandt CR, Piriano F. Mushroom antivirals. Recent Research Developments for Antimicrobial Agents and Chemotherapy (2000) 4: 11–26.

- 21. Erel O. A novel automated method to measure total antioxidant response against potent free radical reactions. Clin Biochem (2004) 37:112–119.
- Alves MJ, Ferreira I, Dias J, Teixeira V, Martins A, Pintado M. A Review on Antimicrobial Activity of Mushroom (Basidiomycetes) Extracts and Isolated Compounds. Planta Med (2012) 78: 1707-1718.
- Parrilla AE, Aguilar GAG, de la Rosa la, Martínez NR, Aguilar G. Total phenols and antioxidant activity of commercial and wild mushrooms from Chihuahua, Mexico. Cienc Tecnol Aliment (2007) 5: 329–334.
- Kosanić M, Ranković B, Dašić M. Mushrooms as possible antioxidant and antimicrobial agents. Iranian Journal of Pharmaceutical Research (2012) 11: 1095–1102.
- Yıldırım NC, Turkoglu S,Yıldırım N, Ince OK. Antioxidant properties of wild edible mushroom Pleurotus Eryngı collected from Tunceli. Journal of Nanomaterials and Biostructures (2012) 74: 647–1654.
- Luo X, Yu M.Y, Jiang N, Xu XY, Zeng, J, Zheng LY. Effects of Auricularia polytricha polysaccharide on mouse macrophage cytokine and iNOS gene expression. Jun Wu Xi Tong (2009) 28: 435-439.
- Mau JL, Chao GR, Wu KT. Antioxidant properties of methanolic extracts from several ear mushrooms. Journal of Agricultural and Food Chemistry (2001) 49: 5461-5467.
- Yang BK, Ha JY, Jeong SC, Jeon YJ, Ra KS, Das S. Hypolipidemic effect of an exo-biopolymer produced from submerged mycelial culture of Auricularia polytricha in rats. Biotechnology Letters (2002) 24: 1319-1325.
- Packialakshmi B, Sudha G, Charumathy. Bioactive constituents and antioxidant efficacy of Auricularia polytricha. Asian J Pharm Clin Res (2016) 91: 125–129.
- Sun YX, Liu JC, Kennedy JF. Purification, composition analysis and antioxidant activity of different polysaccharide conjugates (APPs) from the fruiting bodies of Auricularia polytricha. Carbohydrate Polymers (2010) 82: 299-304.
- Park KM, Kwon KM, Lee SH. Evaluation of the antioxidant activities and tyrosinase inhibitory property from mycelium culture extracts. Evidence-Based Complementary and Alternative Medicine (2015) 19:111–118.
- Wong FC, Chai TT, Tan SL, Yong AL. Evaluation of bioactivities and phenolic content of selected edible mushrooms in Malaysia. Trop J Pharm Res (2013) 12 (6): 1011–1016.
- Gbolagade SJ, Fasidi IO. Antimicrobial activities of some selected Nigerian mushrooms. African Journal of Biomedical Research (2005) 8; 83–87.