

# Genetic Variation in Drought Linked Morpho-physiological Characters and Microsatellite DNA Loci in Rice (*Oryza sativa* L.)

Pankaj BHATIA<sup>1\*</sup> Rajinder JAIN<sup>1</sup> Sunita JAIN<sup>2</sup> Machiavelli SINGH<sup>3</sup> Vijay CHOWDHURY<sup>1</sup>

<sup>1</sup> Department of Molecular Biology & Biotechnology, College of Basic Sciences & Humanities, CCS Haryana Agricultural University, Hisar-125004, Haryana, India.

<sup>2</sup> Department of Biochemistry, College of Basic Sciences & Humanities, CCS Haryana Agricultural University, Hisar-125004, Haryana, India.

<sup>3</sup> Amity Institute of Biotechnology, Amity University Haryana, Manesar, Gurgaon-122413, Haryana, India.

\* Corresponding author e-mail: drpkbhatia@gmail.com

#### Citation:

Bhatia P., Jain R., Jain S., Singh M., Chowdhury V., 2017. Genetic Variation in Drought Linked Morpho-physiological Characters and Microsatellite DNA Loci in Rice (*Oryza sativa* L.). Ekin J. 3(1):25-40.

Received: 10.10.2016 Accepted: 14.12.2016

Published Online: 29.01.2017

Printed: 31.01.2017

# ABSTRACT

Evaluation for drought tolerance and SSR (microsatellite) markers based molecular polymorphism were investigated in  $F_6$  plant population raised via single seed descent method from a cross between drought tolerant *japonica* rice variety Azucena and drought sensitive premium traditional Basmati rice variety Taraori Basmati HBC 19. A total of 50  $F_6$  plants were evaluated individually for drought tolerance on 1-9 scale on the basis of agronomic characteristics, root and shoot traits, relative water content and visual observations; the average score ranged between 1 to 8.3. Fourteen plants each in the category of drought tolerant and drought sensitive were selected from  $F_6$  population for SSR marker analysis using 30 SSR markers covering all the chromosomes. The 28 Azucena × HBC19  $F_6$  plants had an allele from either of the two parental lines (homozygous condition) or alleles from both the parental rice varieties (heterozygous condition). Frequency of HBC19 specific alleles was higher in comparison to Azucena in selected drought tolerant and drought sensitive Azucena x HBC19  $F_6$  plants, which may be indicative of segregation distortion. At ten SSR loci new/recombinant alleles were obtained which indicate the active recombination between genomes of two rice varieties. Cluster tree analysis and principal component analysis demonstrate high level of diversity between Azucena and HBC19 with the clustering of 28 Azucena × HBC19  $F_6$  plants with HBC19.

Keywords: Genetic diversity; drought stress; microsatellite; Oryza sativa; root traits; recombinant inbred lines

# Introduction

Rice (*Oryza sativa* L.) is a staple food for almost half of the world's population and it is grown in tropical, subtropical and temperate regions of the world. More than 90% of the world's rice is grown and consumed in Asia, where rice is cultivated on 135 million ha with an annual production of 516 million tonnes. In India, area under low land rice is about 14.4 million hactares which accounts to 32.4 percent of the total rice crop area in the country. Yields of rainfed lowland rice are drastically reduced by drought due to unpredictable, insufficient and uneven rainfall during the growing period. Further, upland rice which accounts for 13% of the total area is always prone to drought during a part of the growing season. In developing countries like India, rainfall is the main source of water available to crops and irrigation facilities are often lacking, so the problem of water stress is more acute in these countries. Thus, emphasis has been given to alleviate this problem in recent years.

Under drought conditions, the performance of crops may be improved by number of morphological, physiological and phenological characters (Hemamalini *et al.*, 2000). Several scientists have suggested adaptive mechanisms of plants in response to water stress (Fukai and Cooper, 1995; Nguyen *et al.*, 1997). Root system is one

of the most significant components of drought tolerance. Nguyen et al., (1997) reported that traits such as root thickness, depth of rooting, and deep root to shoot ratio have been found to be associated with this mechanism. Maximum root depth and dry weight of roots below 30 cm were good indicators of drought resistance in rice (Ahmadi, 1983). Desirable root characteristics could be useful in selecting rice genotypes for drought resistance breeding. However, phenotypic selection for most root traits is challenging and labor intensive. Molecular marker technology is a powerful tool to overcome these drawbacks. It has been successfully utilized for molecular dissection of complex agronomical traits, marker assisted breeding and in linkage mapping (for review see Flowers et al., 2000). Molecular marker technology can significantly enhance the efficiency and accuracy of breeding process. A number of genes have been mapped which include genes/QTLs for several agronomically important traits such as yield, quality and resistance against abiotic stresses including salinity and water stress (Forster et al., 2000; Zhang et al., 1999). Among abiotic stresses maximum progress has been made towards the salinity tolerance and there have been only a few studies to map QTLs for drought tolerance (Babu et al., 2003). Several types of marker such as RFLP, RAPD and AFLP, microsatellites (SSRs) have been used for drought tolerance in rice (Hemamalini et al., 2000). However, PCR based markers such as AFLPs and microsatellites have revealed a great potential in the analysis of genetic diversity, gene tagging and genome mapping studies because they are very informative, technically simple, require less time, and need small amounts of DNA. Microsatellites are tandemly repeated short sequences of DNA with repeat unit of less than 6 bp in length. They exhibit high level of polymorphisms and have been successfully applied in the study of genetic diversity in wheat (Plaschke et al., 1995), barley (Saghai-Maroof *et al.*, 1984) and rice (Xiao et al., 1996). Rice grain yield under drought conditions may be improved with the help of marker-assisted breeding approaches due to the availability of genome wide molecular markers, inexpensive genotyping platforms and sequence information of rice genome.

In this paper, we report the genetic evaluation and microsatellite marker analysis of  $F_6$  advance population derived from a cross between a drought tolerant *japonica* rice variety (Azucena) and Taraori Basmati and its application in linkage mapping for drought tolerance and Basmati rice breeding.

### **Material and Methods**

# **Plant Materials**

A population of 211 Azucena x HBC19  $F_6$  plants was raised through single seed descent method of which



50 were used for drought tolerance analysis. Azucena is a drought tolerant *japonica* rice variety and HBC19 (Taraori Basmati) is a commercially important traditional Basmati variety, which is quite sensitive to drought.

## **Evaluation for drought tolerance**

The dehusked F<sub>5</sub> plant seeds along with parental genotypes were germinated in large size pots in the green house of the CCS Haryana Agricultural University, Hisar. Two sets of 50 Azucena x HBC19 F<sub>6</sub> lines were taken for recording observations. Each set contained four plants per line. Water stress was given to one set of plants by with-holding water at 60 days after sowing while the other set comprised plants under control conditions and these plants were regularly irrigated. Observations consisted of plant height (PH) in cm, tiller number (TN), grain yield (GY) in g/plant, thousand grain weight (TGW) in g, maximum root length (MRL) in cm, shoot and root fresh weight (SFW, RFW) in g, shoot and root dry weight (SDW, RDW) in g, root:shoot ratio (RSR), harvest index (HI), relative water content (RWC), leaf drying(LD) and recovery of water stressed plants (RWSP). RWC of youngest expanded leaf was calculated as suggested by Weatherly (1950). Drought tolerant index (DTI) was then calculated for agronomic characteristics (PH, TN, GY, TGW), shoot and root trait (SFW, RFW, SDW, RDW, MRL, RSR), HI and RWC (Ribaut et al., 1997) and on the basis of DTI all the F<sub>6</sub> plants were individually grouped under 1,3,5,7 and 9 score categories for drought tolerance. Further, grouping of these F<sub>6</sub> plants was done on the basis of visual symptoms of leaf drying and recovery on a 1-9 scale as per IRRI's standard evaluation system, where lower score stated for tolerant and higher scale for sensitive (Gregorio et al., 1997). Average scores were calculated for each of the  $F_6$  plants and data was used for the selection of drought tolerant and drought sensitive surviving plants.

# DNA isolation and microsatellite DNA loci amplification

Genomic DNA was extracted from leaf samples using modified CTAB method (Saghai-Maroof *et al.*, 1984) from parents and fourteen  $F_6$  plants each selected for the both extremes i.e. most drought sensitive and most drought tolerant plants. Thirty microsatellite primer pairs (Table 1, Research Genetics, Inc.) were used to amplify microsatellite DNA loci using genomic DNAs as templates. PCR reaction was conducted in a volume of 20 µl containing 50 ng template DNA, 1X Taq DNA polymerase buffer, 100 µM of each of four dNTPS, 0.4 µM each primer, 1.2 mM MgCl<sub>2</sub> and 1 unit Taq DNA polymerase (Perkin Elmer). The PCR amplifications were performed on a PTC100 (MJ Research) thermal cycler under the following conditions- a hot start at 95°C for five minutes; followed by 35 amplification cycles of denaturing at 94°C for 1 minute, annealing at 55°C for 1 minute, extension at 72°C for 2 minutes and final extension at 72°C for 7 minutes. Amplification products were resolved on 4% polyacrylamide gels using aluminium backed sequencing system model # 535 (Owl Scientific, Inc., USA) with silver staining.

Molecular weights of electromorphs were estimated using 10 bp DNA ladder from Gibco BRL, Md.

#### Data Analysis

The band patterns were scored for each microsatellite primer pair in each rice genotype. Presence and absence of each band in each rice genotype was coded as 1 and 0, respectively. The 0/1 matrix was used to calculate similarity genetic distance using simqual sub-program of NTYSYS-pc program (Rohlf, 1990). The resultant distance matrix was employed to construct dendrograms by the cluster tree analysis sub-program of NTYSYS-pc.

#### Results

# Evaluation of Azucena x HBC19 $F_6$ population for drought tolerance

It has been suggested that traits, particularly RFW, RDW, RSFW, RSDW, MRL, RWC and visual symptoms (LD and RWSP) are more important for drought resistance in rice. In this study, some shoot traits such as PH, TN, TGW, GY, SFW and SDW were also recorded as summarized in Table 2. Significant variation in all the investigated traits indicated the presence of high genetic diversity among of Azucena x HBC19 F<sub>6</sub> genotypes. Mean drought tolerant index (DTI) which is the average of DTI values calculated on the basis of agronomic characteristics, shoot and root traits and RWC ranged from 42.1% (F<sub>6</sub> genotype no. 9) to 90.6%(Azucena). Regarding MRL, thirteen  $F_6$  genotypes were observed to have higher DTI than Azucena. All the 52 genotypes (Azucena, HBC19 and 50 F<sub>6</sub> genotypes) were further scored for drought tolerance. Mean score values were calculated on the basis of scores given to DTI values and visual symptoms and it was found to be varied between 1 to 8.3. Out of 50  $F_6$  genotypes, two genotypes (genotype no. 14 and 46) were as tolerant as Azucena (mean score value -1.6). Genotype 48 was highly susceptible to drought conditions. Maximum numbers of plants (20 plants) were found to be moderately tolerant with mean score values of 4-5, followed by 12 plants in tolerant category with mean score values in the range of 3-4.

#### Microsatellite Marker Analysis

Microsatellite (SSR) DNA fingerprint database was generated for 28 selected plants (14 drought tolerant and 14 drought sensitive plants) from a population of Azucena  $\times$  HBC19 F<sub>6</sub> lines using 30 SSR markers covering all the 12 chromosomes. The 28 Azucena  $\times$  HBC19 F<sub>6</sub> plants had an allele from either of the two parental lines (homozygous condition) or alleles from both the parental rice varieties (heterozygous condition). Silver stained gels displaying allelic polymorphism among selected F<sub>6</sub> plants for SSR markers RM 332 and RM 247 have been shown in Fig 1a, b. Number of of F<sub>6</sub> plants with parental alleles in heterozygous condition varied from 1 (RM 170, RM 21, RM 232, RM 218, RM 332, RM 316, RM 24, and RM 247) to maximum of 6 (RM 169 and RM 180). 27 of 28 selected  $F_6$  plants amplified HBC19 specific alleles at RM 207 locus, while 14 F<sub>6</sub> plants showed Azucena specific alleles with RM 18. In some cases, new (rare) alleles were also observed in combination with a parental allele or in the homozygous state. 10 (RM 304, RM 171, RM 241, RM 335, RM 180, RM 22, RM 332, RM 247, RM 204 and RM 310) of 30 SSR markers amplified rare (new) alleles, which were different to those present in two parental rice varieties. Number of  $F_6$  plants with rare allele(s) varied from 1 (RM 304) to 10 (RM 22 and RM 332). At 5 SSR loci (RM 304, RM 241, RM 180, RM 247 and RM 204) rare alleles were present alone, while for rest of SSR loci rare allele was present alone as well as an allele from either of the parents.

The frequency distribution of Azucena and HBC19 specific alleles in 28 selected plants is shown in the Figure 2). Plant number 5 showed maximum number of Azucena specific alleles with Azucena alleles present at 9/30 loci in homozygous condition while the maximum number of Azucena alleles (sum of homozygous and heterozygous state) were observed at as many as 11 of 30 loci in plant number 5 and 6. While plant no. 15 and 25 had as many as 26 HBC19 specific alleles (sum of homozygous and heterozygous state), the plant no. 8 and 25 had maximum no. (25 alleles) HBC19 specific alleles in homozygous condition. All 28  $F_6$  plants had higher number. (>15 alleles) of HBC19 specific alleles.

SSR allelic database for 28 Azucena x HBC19  $F_6$  plants and the two parental rice varieties was used for generating similarity matrices data (Table 3) and UPGMA tree cluster/PCA analysis. The similarity coefficient ranged from 0.39 to 0.86 and dendrogram resolved 28  $F_6$  plants and their parents into two groups (Fig. 3). Group 1 was further divided into two subgroups. Subgroups- II had plant numbers 14 and 23. Subgroup– I had HBC19 and rest of  $F_6$  plants. Group 2 had a lone parent plant Azucena which merged with group 1 at similarity coefficient of 0.37. The groups identified by PCA were very similar to those linked by cluster analysis (Fig.4).

## Discussion

Molecular marker technologies have revolutionized the genetic analysis of crop plants and its application has been suggested for the molecular dissection of complex physiological traits such as drought tolerance (Steele et al., 2013; Sehgal et al., 2012). Using DNA markers, comprehensive molecular marker/ linkage maps have been developed in variety of crops. However, a mapping population such as recombinant inbred lines (RILs), double haploid lines (DHLs) and backcross/  $F_2$ /  $F_3$  families is a prerequisite for the development of most of the maps. The main objective of the present study was to develop the mapping population,  $F_6$  lines and RILs, to increase the efficiency of QTLs mapping for drought tolerance.  $F_{6}$ lines were derived from the cross between Azucena (drought tolerant japonica rice variety with good root growth) and HBC19 (drought sensitive indica rice variety with poor root growth). Drought tolerant and drought sensitive plants were selected on the basis of agronomic characteristics (plant height, number of productive tillers per plant, 1000 grain weight and single plant yield), shoot and root related traits (root length, root weight, shoot weight and root: shoot weight ratio), relative water content, harvest index and visual symptoms like leaf drying and recovery from drought. Ingran et al., (1990) reported that among the selection indices used to screen rice, visual scoring of stressed plants was the best method of scoring for drought resistance. DeDatta et al., (1988) used visual scoring method to evaluate rice germplasm during the vegetative stage. Malabuyoc et al., (1985) reported that drought recovery ability is more important than drought tolerance. Various parameters used to assess the drought tolerance clearly showed tremendous variation for drought tolerance in Azucena x HBC19  $F_{c}$  population.

This was evident from the variation in the overall mean score of individual  $F_6$  line (1-8.3) calculated on the basis of score given to each parameter. Yogameenakshi *et al.*, (2003) evaluated rice varieties for drought tolerance on the basis of yield and drought tolerant traits viz., days to 50 per cent flowering, plant height, number of productive tillers per plant, panicle length, 100 grain weight, proline content, relative water content, root length, dry root weight, root: shoot weight ratio, harvest index and single plant



yield. Kanbar *et al.*, (2004) also evaluated transgresant backcrosses of rice for drought resistance on the basis of root morphological traits. Most of  $F_6$  plants were moderately drought tolerant, followed by 12 plants in tolerant category. Two plants were as tolerant as parental drought tolerant rice variety Azucena. These studies indicate that it should be feasible to improve the drought tolerance by developing new elite combinations of genes/QTLs from different sources by marker-assisted selection in plant breeding programs.

SSR markers have been preferably employed for DNA fingerprinting and varietal identification (Olufowote et al., 1997; Bligh et al., 1999), linkage mapping and marker-assisted selection (Guvvala et al., 2013; Joseph et al., 2004;), assessment of genetic diversity and phylogenetic relationships (Jain et al., 2004), detection of cases of adulteration (Bligh, 2000) in Oryza species. In this study, a total of 30 polymorphic SSR markers were tested on 28 selected F<sub>6</sub> plants comprising of 14 drought tolerant and 14 drought sensitive plants. The two parental rice varieties, Azucena and HBC19 had a similarity coefficient of 0.21, which indicates that two parents are considerably genetically divergent. Evaluation of population of Azucena x HBC19  $F_6$  plants derived through single seed descent method, showed considerable variation for drought tolerance. Selected 28  $F_6$  plants had alleles from either or both the parental rice varieties, Azucena and HBC19. Most of the selected  $F_6$  plants (24 plants) had both the parental alleles at one or more (up to 5) of the 30 SSR loci. Frequency of HBC19 specific alleles was higher in comparison to Azucena in selected drought tolerant and drought sensitive Azucena x HBC19 F<sub>6</sub> plants, which may be indicative of segregation distortion. However, it is difficult to be conclusive since only limited number of markers/F<sub>6</sub> plants were analyzed for SSR diversity. Segregation distortion has been frequently reported in wide crosses of rice (Maekawa and Kita, 1985). A number of genetic markers have been found to show segregation distortion in wide crosses. Many instances of segregation distortion have been reported through studies of isozymes (Wu et al., 1988; Guiderdoni et al., 1989) and RFLP alleles (McCouch et al., 1988; Saito et al., 1991). The genetic basis of the segregation distortion may be the abortion of male or female gametes or selective fertilization of particular gametic genotypes. Lin et al., (1992) studied segregation distortion via male gametes in hybrids between indica and japonica or wide-compatibility varieties of rice (Oryza sativa L.). Notably several new/rare alleles also appeared in selected  $F_{\alpha}$  plants, which were entirely different from those present in parental rice genotypes. The origin of these rare alleles may be another interesting area to

work on. Occurrence of such new or rare (recombinant) alleles may have resulted from crossing over. Some of the microsatellite loci are hot spots because here mutations occur up to 100 times more frequently than the normal mutation rate, a hotspot is a center of high activity within a larger area of low activity, a hot spot can be a position on the DNA where mutations occur with an unusual high frequency or a position on the DNA where recombination occur with an unusual high frequency or a position on the DNA where recombination occur with an unusual high frequency. Brar *et al.*, (1996) also detected some non-parental bands for some of the RFLP markers during their studies on the molecular characterization of introgression of genes for brown plant hopper and bacterial blight resistance, which have been transferred from wild *Oryza* species to cultivated rice.

However, both morpho-physiological traits and SSR markers provided independent, yet different estimates of genetic variation among  $F_6$  rice plants. However, both markers were proficient at distinguishing the genotypes. It was evident from the present

study that the genetic relationships estimated from SSR-based markers enhanced the resolution of diversity and thus provided an improved representation of variability. Analysis of genetic diversity suggested differentiation that is more ecotypic. Appropriate parents with regard to drought – resistance components (e.g. root traits, RWC) may be selected using such estimates of diversity at morpho-physiological and DNA levels so as to develop a population for mapping QTLs of interest. Research can be pursued to look for marker association with important genes/traits/QTLs using appropriate population.

# Acknowledgement

This research is a part of Ph.D thesis submitted to CCS Haryana Agricultural University, Hisar. All co-authors listed have made substantial, direct, and intellectual contribution to the work. The authors are grateful to Dr. Seema Bhutani, Dr. Poonam Rana and Dr. Vikram Singh for their contributions during research project.

| nalysis                        |
|--------------------------------|
| $\overline{\sigma}$            |
| SSR                            |
| l for                          |
| ısed                           |
| markers ı                      |
| tellite                        |
| ription of microsatellite marl |
| description e                  |
| A brief (                      |
| e 1. A                         |
| Table                          |

|                                 | Table 1. A | brief descrip | tion of m       | Table 1. A brief description of microsatellite markers used for | for SSR analysis            |                             |                    |
|---------------------------------|------------|---------------|-----------------|---|-----------------------------|-----------------------------|--------------------|
| bitki ıslahçıları<br>www.bisab  | Marker     | Clone no.     | Map<br>position | Repeat type & length  | Forward primer              | Reverse primer              | Size range<br>(bp) |
| ab<br>alt birliği<br>b. org. tr | RM 1       | GA12          | 8               | $(GA)_{18}$   | GGAAAGAATGATCTTTTCATCC      | CTACCATCAAACCAATGTTC        | 77-113             |
|                                 | RM 17      | GA56          | 12              | $(GA)_{21}$   | TGCCCTGTTATTTTCTTCTCTC      | AACACAGCAGGTACGCGC          | 168-184            |
|                                 | RM 18      | GA97          | ٢               | $(GA)_4AA(GA)(AG)_{16}$   | TTCCCTCTCATGAGCTCCAT        | GAGTGCCTGGCGCTGTAC          | 151-163            |
|                                 | RM 21      | GA275         | 11              | (GA) <sub>21</sub>  | ACAGTATTCGGTAGGCAGG         | GCTCCATGAGGGTGGTAGAG        | 133-164            |
|                                 | RM 22      | GA580         | 3               | $(GA)_{22}$   | GGTTTGGGAGCCCATAATCT        | CTGGGCTTCTTTCACTCGTC        | 187-197            |
|                                 | RM 24      | GA5           | 1               | $(GA)_{29}$   | GAAGTGTGATCACTGTAACC        | TACAGTGGACGGCGAAGTCG        | 152-198            |
|                                 | RM 31      | GA257         | 5               | (GA) <sub>15</sub>  | GATCACGATCCACTGGAGCT        | AAGTCCATTACTCCTCCC          | 141-153            |
|                                 | RM 38      | GA334         | 8               | (GA) <sub>16</sub>  | ACGAGCTCTCGATCAGCCTA        | TCGGTCTCCATGTCCCAC          | 250-260            |
|                                 | RM 42      | GA376         | 8               | $(GA)_{26}$   | ATCCTACCGCTGACCATGAG        | TTTGGTCTACGTGGCGTACA        | 159-165            |
|                                 | RM48       | GA479         | 7               | (GA) <sub>17</sub>  | TGTCCCACTGCTTTCAAGC         | CGAGAATGAGGGACAAATAAC       | 199-219            |
|                                 | RM169      | 69MSO         | 5               | $(GA)_{12}$   | TGGCTGGCTCCGTGGGTAGCTG      | TCCCGTTGGCCGTTCATCCCTCC     | 164-194            |
|                                 | RM170      | D15716        | 9               | $(CCT)_{7}$   | TCGCGCTTCTTCCTCGTCGACG      | CCCGCTTGCAGAGGAAGCAGCC      | 106-119            |
|                                 | RM171      | 0SM71         | 10              | (GATG) <sub>5</sub>   | AACGCGAGGACACGTACTTC        | ACGAGATACGTACGCCTTTG        | 318-343            |
|                                 | RM174      | D48756        | 7               | ${\rm (AGG)}_7{\rm (GA)}_{10}$                                  | AGCGACGCCAAGACAAGTCGGG      | TCCACGTCGATCGACACGACGG      | 207-222            |
|                                 | RM180      | M2            | 7               | $(ATT)_{10}$  | CTACATCGGCTTAGGTGTGGCAACACG | ACTTGCTCTACTTGTGGTGAGGGACTG | 107-204            |

|        |           |                 |                                      |                        | Contir                | Continuing table 1 |
|--------|-----------|-----------------|--------------------------------------|------------------------|-----------------------|--------------------|
| Marker | Clone no. | Map<br>position | Repeat type & length                 | Forward primer         | Reverse primer        | Size range<br>(bp) |
| RM204  | CT19      | 9               | (CT) <sub>25</sub>                   | GTGACTTGGTCATAGGG      | GCTAGCCATGCTCTCGTACC  | 146-174            |
| RM207  | CT41      | 7               | $(GA)_{25}$                          | CCATTCGTGAGAAGATCTGA   | CACCTCATCCTCGTAACGCC  | 123-142            |
| RM218  | CT125     | ю               | $(TC)_{24}ACT(GT)_{11}$              | TGGTCAAACCAAGGTCCTTC   | GACATACATTCTACCCCCGG  | 125-153            |
| RM232  | CT339     | 3               | $(GA)_{24}$                          | CCGGTATCCTTCGATATTGC   | CCGACTTTTCCTCCTGACG   | 143-166            |
| RM235  | CT368     | 12              | $(GA)_{24}$                          | AGAAGCTAGGGCTAACGAAC   | TCACCTGGTGGAAAATGAG   | 90-132             |
| RM241  | CT404     | 4               | (GA) <sub>31</sub>                   | GAGCCAAATAAGATCGCTGA   | TGCAAGCAGCAGATTTAGTC  | 104-149            |
| RM247  | CT462     | 12              | (GA) <sub>16</sub>                   | TAGTGCCGATCGATGTAACG   | CATATGGTTTTGACAAAGCG  | 127-178            |
| RM252  | CT206     | 4               | $(GA)_{19}$                          | TTCGCTGATCCCGAGAACG    | ATGACTTGATCCCGAGAACG  | 184-267            |
| RM257  | CT522     | 6               | $(GA)_{24}$                          | CAGTTCCGAGCAAGAGTACTC  | GGATCGGACGTGGCATATG   | 104-192            |
| RM259  | CT550     | 1               | (GA) <sub>17</sub>                   | TGGAGTTTGAGAGGAGGG     | CTTGTTGCATGGCGCCCATGT | 152-174            |
| RM304  | GT25      | 10              | $(GT)_2(AT)_{10}(GT)_{33}$           | TCAAACCGGCACATATAAGAC  | GATAGGGAGCTGAAGGAGATG | 138-175            |
| RM310  | GT137     | 8               | $(GT)_{19}$                          | CCAAAACATTTAAAATATCATG | GCTTGTTGGTCATTACCATTC | 85-120             |
| RM316  | GT264     | 6               | $(GT)_{8}(TG)_{9}(TTTG)_{4}(TG)_{4}$ | CTAGTTGGGCATACGATGGC   | ACGCTTATATGTTACGTCAAC | 150-290            |
| RM332  | CTT38     | 11              | (CTT)5-12-(CTT) <sub>14</sub>        | GCGAGGCGAAGGTGAAG      | CATGAGTGATCTCACTCACCC | 162-183            |
| RM335  | CTT50     | 4               | $(CTT)_{25}$                         | GTACACACCACATCGAGAAG   | GCTCTATGCGAGTATCCATGG | 104-155            |

|           |      |      |      |      | Dı       | ought To | Drought Tolerant Index (DTI) | ldex (D7 | (1)   |       |      |      |      |             |                                      |    |               |                |
|-----------|------|------|------|------|----------|----------|------------------------------|----------|-------|-------|------|------|------|-------------|--------------------------------------|----|---------------|----------------|
| Genotypes | PHw  | NL   | TGW  | GY   | SFW      | SDW      | RFW                          | RDW      | RSFW  | RSDW  | MRL  | E    | RWC  | Mean<br>DTI | Score on<br>the basis of<br>mean DTI | LD | RWSP<br>Score | Mean<br>Score  |
| Azucena   | 79.3 | 82.4 | 79.9 | 89.6 | 93       | 77       | 95                           | 83.2     | 97.7  | 108.2 | 106  | 112  | 75.1 | 90.6        | -                                    | e  | -             | 1.6            |
| HBC19     | 82.6 | 41.2 | 67.1 | 50.2 | 36       | 56       | 50.4                         | 62.3     | 154   | 106.5 | 71.2 | 87   | 62.1 | 71.3        | 5                                    | 6  | 6             | 7.6            |
| *[        | 93.8 | 66.7 | 78   | 59.8 | 91       | 80       | 34.1                         | 45.2     | 41.7  | 53.4  | 94.5 | 98.5 | 70.4 | 69.7        | 7                                    | L  | S             | 6.3            |
| 2         | 76.2 | 54.5 | 88.7 | 54.2 | 65       | 37       | 62.6                         | 41.4     | 66    | 125.2 | 88.8 | 128  | 72.6 | 76.3        | Э                                    | L  | ŝ             | 4.3            |
| С         | 79.5 | 75   | 6.69 | 70.9 | 06       | 76       | 64.8                         | 91.7     | 68.9  | 118.7 | 86.4 | 88.7 | 59.2 | 75.5        | С                                    | L  | б             | 4.3            |
| 4*        | 73   | 66.7 | 89.1 | 49.8 | 74       | 70       | 93.9                         | 81.9     | 132   | 117.8 | 97.2 | 67.6 | 53.8 | 70.7        | 5                                    | L  | 5             | 5.6            |
| 5         | 88.2 | 63.6 | 93.4 | 68.1 | 92       | 61       | 76.4                         | 54       | 81.3  | 72.7  | 111  | 111  | 78.2 | 80.8        | 1                                    | 5  | 5             | 3.6            |
| 6         | 75.9 | 61.5 | LL   | 72.6 | 84       | 76       | 43.8                         | 86.3     | 65.9  | 110.5 | 123  | 95.5 | 48.3 | 71.9        | 5                                    | 5  | б             | 4.3            |
| 7         | 83.2 | 66.7 | 77.3 | 61.1 | 70       | 47       | 91.2                         | 85.5     | 114   | 182.6 | 70.9 | 118  | 60.5 | 71.7        | 5                                    | 5  | 5             | 5              |
| 8*        | 64.5 | 68.8 | 75.9 | 56.6 | 84       | 73       | 67.4                         | 63.7     | 75.4  | 76.5  | 125  | 76.3 | 83.6 | 76.1        | 3                                    | ŝ  | б             | $\mathfrak{c}$ |
| 6         | 46.1 | 57.1 | 78   | 50.2 | 44       | 55       | 86.4                         | 85       | 196   | 166.2 | 70.7 | 86   | 79.1 | 42.1        | 6                                    | 1  | 1             | 3.6            |
| 10        | 68.2 | 62.5 | 81.2 | 25.7 | 58       | 62       | 82.7                         | 65.1     | 112   | 117.8 | 79.6 | 42.6 | 35.8 | 72.7        | 5                                    | 5  | 5             | 5              |
| 11*       | 76.1 | 50   | 75.7 | 39.8 | LL<br>LL | 51       | 46.9                         | 64.6     | 69.69 | 126.9 | 61.3 | 77.3 | 71.8 | 68.3        | 7                                    | 5  | 5             | 5.6            |
| 12        | 9.77 | 57.1 | 82.6 | 73.5 | 86       | 70       | 91.6                         | 74.3     | 94.2  | 131.5 | 50.6 | 98.8 | 61.1 | 73.9        | 5                                    | З  | б             | 3.6            |

Table 2. Overall mean score of  $F_{\rm 6}$  rice plants for drought tolerance



| Generytes         HW         TN         Generytes         HW         TN         Generytes         HW         TN         Generytes         FW         FW <th></th> <th></th> <th></th> <th></th> <th></th> <th>Dı</th> <th>ought To</th> <th>Drought Tolerant Index (DTI)</th> <th>l(D) T</th> <th>(E</th> <th></th> <th></th> <th></th> <th></th> <th></th> <th></th> <th></th> <th></th> <th></th>      |           |      |      |      |      | Dı  | ought To | Drought Tolerant Index (DTI) | l(D) T | (E   |       |      |      |      |             |                                      |   |   |               |
|---|-----------|------|------|------|------|-----|----------|------------------------------|--------|------|-------|------|------|------|-------------|--------------------------------------|---|---|---------------|
| 869         714         879         709         94         70         30.3         72         54         93.4         94.7         90         63.7         73.7         5         3         1           70         66.7         77.4         50.9         64         44         88.3         792         98.4         103         62.9         85.9         1         3         1           65.2         37.5         85.6         6.1         40         31         91.4         54         169         168.3         48         164         61.2         9         7         3         1         3         1         3         3         3         33.1         99.4         131         63.2         74.7         5         3 <th>Genotypes</th> <th></th> <th>NL</th> <th>TGW</th> <th>GY</th> <th>SFW</th> <th>SDW</th> <th>RFW</th> <th>RDW</th> <th>RSFW</th> <th></th> <th>MRL</th> <th>Ħ</th> <th>RWC</th> <th>Mean<br/>DTI</th> <th>Score on<br/>the basis of<br/>mean DTI</th> <th></th> <th></th> <th>Mean<br/>Score</th> | Genotypes |      | NL   | TGW  | GY   | SFW | SDW      | RFW                          | RDW    | RSFW |       | MRL  | Ħ    | RWC  | Mean<br>DTI | Score on<br>the basis of<br>mean DTI |   |   | Mean<br>Score |
|   | 13*       | 86.9 | 71.4 | 87.9 | 70.9 | 94  | 70       | 30.3                         | 72     | 54   | 93.4  | 94.7 | 60   | 63.7 | 73.7        | 5                                    | 3 |   | 3             |
|   | 14*       | 70   | 66.7 | 77.4 | 50.9 | 64  | 44       | 88.3                         | 79.2   | 98.4 | 236.3 | 75.8 | 103  | 62.9 | 85.9        | 1                                    | 3 | 1 | 1.6           |
| 81.7 $50$ $77.6$ $71.8$ $94$ $61.5$ $51.8$ $54.7$ $52.5$ $54.7$ $55.5$ $57.5$ <td>15*</td> <td>65.2</td> <td>37.5</td> <td>85.6</td> <td>6.1</td> <td>40</td> <td>31</td> <td>91.4</td> <td>54</td> <td>169</td> <td>168.3</td> <td>48</td> <td>16.4</td> <td>61.9</td> <td>61.2</td> <td>6</td> <td>L</td> <td>ŝ</td> <td>6.3</td>  | 15*       | 65.2 | 37.5 | 85.6 | 6.1  | 40  | 31       | 91.4                         | 54     | 169  | 168.3 | 48   | 16.4 | 61.9 | 61.2        | 6                                    | L | ŝ | 6.3           |
| 73.7 $71.4$ $64.6$ $76.6$ $81$ $96.4$ $67.9$ $131$ $83.2$ $104$ $68.8$ $84.4$ $1$ $7$ $5$ $90.7$ $60$ $88.1$ $65$ $45$ $52$ $51.8$ $39.4$ $134$ $87.1$ $86.7$ $1$ $7$ $5$ $93.6$ $76.5$ $84.5$ $70.9$ $83$ $81$ $90.3$ $82.9$ $97.9$ $96.2$ $138$ $81.3$ $86.7$ $1$ $7$ <   | 16        | 81.7 | 50   | 77.6 | 71.8 | 94  | 64       | 21.5                         | 32.9   | 35   | 53.1  | 99.4 | 131  | 63.2 | 74.7        | 5                                    | 5 | б | 4.3           |
| 90.7 $60$ $88.1$ $65$ $45$ $52$ $51.8$ $39.4$ $134$ $87.1$ $86.7$ $1$ $7$ $5$ $33.6$ $76.5$ $84.5$ $70.9$ $83$ $81$ $90.3$ $82.9$ $97.9$ $96.2$ $138$ $81.3$ $75.7$ $3$ $3$ $3$ $73$ $63.6$ $54$ $68.4$ $80$ $97.3$ $82.9$ $110$ $112$ $111$ $90.1$ $82.7$ $3$ $3$ $86.7$ $70.7$ $79.3$ $84$ $87.3$ $90.7$ $102$ $112$ $117$ $117$ $70.9$ $3$ $3$ $3$ $74$ $69.2$ $87.3$ $97.1$ $80.7$ $81.5$ $91.7$ $80.7$ $110$ $70.3$ $81.7$ $7$ $3$ $3$ $74$ $69.2$ $88.8$ $87.1$ $92.5$ $97.4$ $52.6$ $77.6$ $82.3$ $1$ $7$ $3$  | 17        | 73.7 | 71.4 | 64.6 | 76.6 | 76  | 81       | 96.4                         | 6.79   | 131  | 83.2  | 104  | 104  | 68.8 | 84.4        | 1                                    | ٢ | S | 4.3           |
| 93.6         76.5         84.5         70.9         83         81         90.3         82.9         97.9         96.2         138         87         81.3         75.7         3         3         3           73         63.6         54         68.4         79         64         86         46.4         89         132.1         122         101         67.9         81.9         1         7         3         3           86.7         72.7         70.7         79.3         84         80         97.3         80         132.1         122         101         67.9         81.9         1         7         3         3           86.7         72.7         70.7         79.3         84         80         97.3         80         111.4         117         111         90.1         82.7         1         7         3         3           74         69.2         87.9         91.7         90.2         131         125.5         87.4         52.6         76.7         3         7         5           53.8         58.8         87.1         42.4         57.7         50.7         50.7         51         17         7  | 18        | 90.7 | 60   | 88.1 | 65   | 45  | 52       | 51.8                         | 39.4   | 134  | 87.1  | 86.5 | 130  | 83.1 | 86.7        | 1                                    | L | 5 | 4.3           |
| 7363.65468.479648666.489132.112210167.981.91773 $86.7$ 72.770.779.3848097.380108111.411711190.182.7133 $74$ 69.287.981.591528487.597.1133.911911776.976.737553.858.887.142.4577394.790.2171125.587.452.677.682.317564.155.665.548.4456176.279.6153132.414076.376.737583.966.771.455.14393.613494.611610949.477.735373.171.48058.74396.84411495.494.412958.376.93775   | 19        | 93.6 | 76.5 | 84.5 | 70.9 | 83  | 81       | 90.3                         | 82.9   | 97.9 | 96.2  | 138  | 87   | 81.3 | 75.7        | Э                                    | З | б | б             |
| 86.7         72.7         70.7         79.3         84         80         97.3         80         108         111.4         117         111         90.1         82.7         1         3         3           74         69.2         87.9         81.5         91         52         84         87.5         97.1         133.9         119         117         76.9         76.7         3         7         5           53.8         87.1         42.4         57         73         94.7         90.2         171         125.5         87.4         52.6         77.6         82.3         1         7         5           64.1         55.6         65.5         48.4         45         91.7         92.5         87.4         52.6         77.6         82.3         1         7         5           64.1         55.6         65.5         48.4         45         153         132.4         140         76.3         76.7         60.1         7         5         7         5         3         1         7         5         7         5         7         7         7         7         7         7         7         7         7 <t< td=""><td>20</td><td>73</td><td>63.6</td><td>54</td><td>68.4</td><td>79</td><td>64</td><td>86</td><td>66.4</td><td>89</td><td>132.1</td><td>122</td><td>101</td><td>67.9</td><td>81.9</td><td>1</td><td>٢</td><td>б</td><td>3.6</td></t<>  | 20        | 73   | 63.6 | 54   | 68.4 | 79  | 64       | 86                           | 66.4   | 89   | 132.1 | 122  | 101  | 67.9 | 81.9        | 1                                    | ٢ | б | 3.6           |
| 74         69.2         87.9         81.5         91         52         84         87.5         97.1         133.9         119         117         76.9         76.7         3         7         5<           53.8         58.8         87.1         42.4         57         73         94.7         90.2         171         125.5         87.4         52.6         77.6         82.3         1         7         5           64.1         55.6         65.5         48.4         45         61         76.2         79.6         153         132.4         140         76.3         60.1         9         3         1         7         5           63.1         55.6         65.5         48.4         45         61         76.2         79.6         153         132.4         140         76.3         76.7         90.1         7         7         7         3         1           83.9         66.7         71.4         55.1         43         53.6         140         169.4         76.7         60.1         9         3         7         7         3         7         3         7         3         3         3         7         3  | 21*       | 86.7 | 72.7 | 70.7 | 79.3 | 84  | 80       | 97.3                         | 80     | 108  | 111.4 | 117  | 111  | 90.1 | 82.7        | 1                                    | ю | б | 2.3           |
| 53.8         58.8         87.1         42.4         57         73         94.7         90.2         171         125.5         87.4         52.6         77.6         82.3         1         7         5           64.1         55.6         65.5         48.4         45         61         76.2         79.6         153         132.4         140         76.3         60.1         9         3         1           83.9         66.7         71.4         55.1         43         53         43.9         134         94.6         116         109         49.4         77.7         3         5         3           73.1         71.4         80         58.7         42         43         94.4         114         95.4         94.4         129         58.3         76.9         3         7         5         3  | 22*       | 74   | 69.2 | 87.9 | 81.5 | 91  | 52       | 84                           | 87.5   | 97.1 | 133.9 | 119  | 117  | 76.9 | 76.7        | 3                                    | L | 5 | 5             |
| 64.1         55.6         65.5         48.4         45         61         76.2         79.6         153         132.4         140         76.3         60.1         9         3         1           83.9         66.7         71.4         55.1         43         53         35.8         43.9         134         94.6         116         109         49.4         77.7         3         5         3           73.1         71.4         80         58.7         42         43         91.4         95.4         94.4         129         58.3         70.9         3         7         5         3   | 23        | 53.8 | 58.8 | 87.1 | 42.4 | 57  | 73       | 94.7                         | 90.2   | 171  | 125.5 | 87.4 | 52.6 | 77.6 | 82.3        | 1                                    | ٢ | 5 | 4.3           |
| 83.9         66.7         71.4         55.1         43         53         35.8         43.9         134         94.6         116         109         49.4         77.7         3         5         3           73.1         71.4         80         58.7         42         43         96.8         44         114         95.4         94.4         129         58.3         76.9         3         7         5         5  | 24        | 64.1 | 55.6 | 65.5 | 48.4 | 45  | 61       | 76.2                         | 79.6   | 153  | 132.4 | 140  | 76.3 | 76.7 | 60.1        | 6                                    | 3 | 1 | 4.3           |
| 73.1 71.4 80 58.7 42 43 96.8 44 114 95.4 94.4 129 58.3 76.9 3 7 5   | 25        | 83.9 | 66.7 | 71.4 | 55.1 | 43  | 53       | 35.8                         | 43.9   | 134  | 94.6  | 116  | 109  | 49.4 | <i>T.T</i>  | Э                                    | 5 | б | 3.6           |
|   | 26*       | 73.1 | 71.4 | 80   | 58.7 | 42  | 43       | 96.8                         | 44     | 114  | 95.4  | 94.4 | 129  | 58.3 | 76.9        | ю                                    | ٢ | 5 | S             |

© Plant Breeders Union of Turkey (BİSAB)

| Hu         Tro,         Gray and the basis of the basis |           |      |      |      |      | Dr  | ought Tc | Drought Tolerant Index (DTI) | ndex (D1 | (E          |       |      |      |      |             |                                      |   |               |               |
|---|-----------|------|------|------|------|-----|----------|------------------------------|----------|-------------|-------|------|------|------|-------------|--------------------------------------|---|---------------|---------------|
| 93.6         50         78.7         50.5         73         63         76.7         82.2         104         123.4         102         73         85.4         89.6         1         7         5           68.7         63.6         75         36.8         41         37         43.3         53.9         129         123.8         61.6         111         53.3         78.7         3         7         5           88.4         44.4         76.4         47.7         88         73         67.9         72.8         96.7         199         113         72.5         59.9         9         7         5         3           63.9         57.1         78.2         79.3         76         67.7         72.8         96.7         192         113         72.1         63.9         9         7         3         7         5         3         7         5         3         7         5         3         7         5         3         7         5         3         7         5         3         7         5         3         7         5         3         7         5         3         7         5         3         7  | Genotypes |      | NL   | TGW  | GY   | SFW | SDW      | RFW                          | RDW      | RSFW        | RSDW  | MRL  | H    | RWC  | Mean<br>DTI | Score on<br>the basis of<br>mean DTI |   | RWSP<br>Score | Mean<br>Score |
| 63.6         75         36.8         41         37         43.3         53.9         129         132.8         61.6         111         53.3         78.7         3         7         5           44.4         76.4         47.7         88         73         67.7         72.8         96.7         99.6         113         72.1         63         77         3         5         3           57.1         78.2         79.3         76         67         77.8         70         13         72.5         59.9         9         7         5         3           60         83.4         57.1         45         63         91.1         53.4         102         13         72.5         59.9         9         7         5         3           70         83.4         57.1         44.3         41.1         53.4         102         74.7         85.1         1         7         5         3         3         7         5         3         3         7         5         3         3         7         5         3         3         7         7         1         7         7         1         7         3         3   | 27        | 93.6 | 50   | 78.7 | 50.5 | 73  | 63       | 76.7                         | 82.2     | 104         | 123.4 | 102  | 73   | 85.4 | 89.6        | -                                    | L | S             | 4.3           |
| 884         414         764         47.7         88         72         72.8         96.7         72.8         96.7         72.8         96.7         133         72.1         63         77         3         5         3           63.9         57.1         782         79.3         76         67         77.8         79         127         139         113         72.5         59.9         9         7         5           56.1         60         83.4         57.1         45         63         92.5         81.6         101         135.7         102         96         47.9         70         7         7         7         7         7         7           73.2         70         85.6         46.3         80         71         48.6         41.1         53.4         106         73.5         73.5         66.6         7   | *         | 68.7 | 63.6 | 75   | 36.8 | 41  | 37       | 43.3                         | 53.9     | 129         | 152.8 | 61.6 | 111  | 53.3 | 78.7        | 3                                    | Г | S             | 2             |
|   | 6         | 88.4 | 44.4 | 76.4 | 47.7 | 88  | 73       | 67.7                         | 72.8     | 96.7        | 9.66  | 113  | 72.1 | 63   | LL          | Э                                    | 5 | ю             | 3.6           |
| 56.1 $60$ $83.4$ $57.1$ $45$ $63$ $92.5$ $81.6$ $210$ $155.7$ $102$ $96$ $47.9$ $79.7$ $3$ $7$ $5$ $73.2$ $70$ $85.6$ $46.3$ $80$ $71$ $48.6$ $44.3$ $41.1$ $53.4$ $106$ $73.5$ $66.6$ $7$ $7$ $1$ $89.1$ $44.4$ $76.6$ $87$ $56$ $45.5$ $22.9$ $63.9$ $46.1$ $68$ $76.7$ $80.7$ $11$ $7$ <t< td=""><td>*0</td><td>63.9</td><td>57.1</td><td>78.2</td><td>79.3</td><td>76</td><td>67</td><td>77.8</td><td>62</td><td>127</td><td>122.7</td><td>139</td><td>113</td><td>72.5</td><td>59.9</td><td>6</td><td>٢</td><td>S</td><td>٢</td></t<>  | *0        | 63.9 | 57.1 | 78.2 | 79.3 | 76  | 67       | 77.8                         | 62       | 127         | 122.7 | 139  | 113  | 72.5 | 59.9        | 6                                    | ٢ | S             | ٢             |
| 7327085.646.3807148.644.341.153.410673.573.566.6777189.144.468.476.6875667.522.963.946.16816774.785.115391.544.472.455.9596191.960.812898.190.510080.780.715379.233.377.643.4595920.253.742.5105.195.474.366.962.393368.230.477.323282053.742.5105.195.474.366.962.393352.223.377.643.45959107.177.856.953.742.5165.195.474.366.962.393352.222.278.331.6272511.777.854.555.716366.281.777392.64087.168.171718.648.390.9109.310310310467.87773381.754.568.154.781.771.971.87773773737373737373 <td>[*</td> <td>56.1</td> <td>60</td> <td>83.4</td> <td>57.1</td> <td>45</td> <td>63</td> <td>92.5</td> <td>81.6</td> <td>210</td> <td>155.7</td> <td>102</td> <td>96</td> <td>47.9</td> <td>79.7</td> <td>e.</td> <td>٢</td> <td>5</td> <td>5</td>   | [*        | 56.1 | 60   | 83.4 | 57.1 | 45  | 63       | 92.5                         | 81.6     | 210         | 155.7 | 102  | 96   | 47.9 | 79.7        | e.                                   | ٢ | 5             | 5             |
| 89.1 $44.4$ $68.4$ $76.6$ $87$ $56$ $45.5$ $22.9$ $63.9$ $46.1$ $68$ $167$ $74.7$ $85.1$ $1$ $5$ $3$ $91.5$ $44.4$ $72.4$ $55.9$ $59$ $61$ $91.9$ $60.8$ $128$ $98.1$ $90.5$ $100$ $80.7$ $1$ $5$ $5$ $792$ $33.3$ $77.6$ $43.4$ $59$ $59$ $53.7$ $42.5$ $105.1$ $90.5$ $100$ $80.7$ $1$ $5$ $5$ $792$ $33.3$ $77.6$ $43.4$ $59$ $59$ $17.1$ $77.8$ $105.4$ $74.3$ $66.2$ $62.3$ $9$ $3$ $3$ $682$ $30.4$ $77.3$ $23$ $24.7$ $86.7$ $76.7$ $102$ $72.9$ $64.2$ $9$ $3$ $3$ $3$ $3$ $3$ $3$ $3$ $3$ $3$ $3$ $3$ $3$ <  | 5*        | 73.2 | 70   | 85.6 | 46.3 | 80  | 71       | 48.6                         | 44.3     | 41.1        | 53.4  | 106  | 73.5 | 73.5 | 66.6        | 7                                    | ٢ | 1             | 5             |
| 91.5         44.4         72.4         55.9         59         61         91.9         60.8         128         98.1         90.5         100         80.7         1         5         5           792         33.3         77.6         43.4         59         59         59.2         53.7         42.5         105.1         95.4         74.3         66.9         62.3         9         3         3           682         30.4         77.3         23         28         20         13.5         17.1         77.8         67.8         76         102         72.9         64.2         9         3         3         3           52.2         28.1         31.6         27         25         11.7         86         46.3         34.5         55.7         163         66.2         9         5         3         3           52.2         28.2         78.3         31.6         27         25         163         163         161         17         7         3         1         1         7         3         3         3         5         3         3         1         103         103         103         103         103 <t< td=""><td>*</td><td>89.1</td><td>44.4</td><td>68.4</td><td>76.6</td><td>87</td><td>56</td><td>45.5</td><td>22.9</td><td>63.9</td><td>46.1</td><td>68</td><td>167</td><td>74.7</td><td>85.1</td><td>1</td><td>5</td><td>3</td><td>б</td></t<>   | *         | 89.1 | 44.4 | 68.4 | 76.6 | 87  | 56       | 45.5                         | 22.9     | 63.9        | 46.1  | 68   | 167  | 74.7 | 85.1        | 1                                    | 5 | 3             | б             |
| 79.2 $33.3$ 77.6 $43.4$ 595920.2 $53.7$ $42.5$ $105.1$ $95.4$ 74.3 $66.9$ $62.3$ 9333 $68.2$ $30.4$ 77.3 $23$ $28$ $26$ $13.5$ $17.1$ 77.8 $67.8$ 76 $102$ 72.9 $64.2$ 953 $52.2$ $22.2$ $78.3$ $31.6$ $27$ $25$ $11.7$ $8.6$ $46.3$ $34.5$ $55.7$ $163$ $66.2$ $81.7$ $1$ 7 $3$ $92.6$ $40$ $87.1$ $68.6$ $76$ $50.6$ $48.9$ $90.9$ $109.3$ $103$ $141$ $62.5$ $78.8$ $3$ $5$ $3$ $81.7$ $54.5$ $68.1$ $54.7$ $81$ $78$ $90.9$ $109.3$ $103$ $141$ $62.5$ $78.8$ $3$ $7$ $7$ $88.9$ $50$ $87.7$ $88.1$ $71.7$ $72.3$ $88$ $57$ $104.5$ $88.6$ $143$ $77.7$ $3$ $7$ $7$ $3$ $7$   | *         | 91.5 | 44.4 | 72.4 | 55.9 | 59  | 61       | 91.9                         | 60.8     | 128         | 98.1  | 90.5 | 100  | 80.7 | 80.7        | 1                                    | 5 | 5             | 3.6           |
| 68.2         30.4         77.3         23         28         26         13.5         17.1         77.8         67.8         76         102         72.9         64.2         9         5         3           52.2         78.3         31.6         27         25         11.7         8.6         46.3         34.5         55.7         163         64.2         9         5         3           92.6         40         87.1         68.6         76         56.6         48.9         90.9         109.3         103         141         62.5         78.8         3         5         3           81.7         54.5         68.1         54.7         81         78         97.1         70.3         70.3         70.4         77.7         3         7         5         3           81.7         54.5         68.1         71.4         77.7         70.3         70.4         77.7         3         7         5         3         3         7         5         3         7         5         3         3         7         5         3         7         5         3         7         5         3         7         5         3   | *2        | 79.2 | 33.3 | 77.6 | 43.4 | 59  | 59       | 20.2                         | 53.7     | 42.5        | 105.1 | 95.4 | 74.3 | 6.99 | 62.3        | 6                                    | З | 3             | 5             |
| 52.2         78.3         31.6         27         25         11.7         8.6         46.3         34.5         55.7         163         66.2         81.7         1         7         3           92.6         40         87.1         68.6         76         56.6         48.9         90.9         109.3         103         141         62.5         78.8         3         5         3           81.7         54.5         68.1         54.7         81         78         93.7         86.1         111         91.1         75.2         68.3         71.4         77.7         3         7         5           88.9         50         87.7         79.9         104.5         88.6         143         67.2         82.7         1         3         7         5         3  | *0        | 68.2 | 30.4 | 77.3 | 23   | 28  | 26       | 13.5                         | 17.1     | 77.8        | 67.8  | 76   | 102  | 72.9 | 64.2        | 6                                    | 5 | ŝ             | 5.6           |
| 92.6         40         87.1         68.6         76         50         56.6         48.9         90.9         109.3         103         141         62.5         78.8         3         5         3           81.7         54.5         68.1         54.7         81         78         98.7         86.1         111         91.1         75.2         68.3         71.4         77.7         3         7         5           88.9         50         87.7         72.3         88         57         83         47.7         79.9         104.5         88.6         143         67.2         82.7         1         3 <t< td=""><td>2</td><td>52.2</td><td>22.2</td><td>78.3</td><td>31.6</td><td>27</td><td>25</td><td>11.7</td><td>8.6</td><td>46.3</td><td>34.5</td><td>55.7</td><td>163</td><td>66.2</td><td>81.7</td><td>1</td><td>٢</td><td>ŝ</td><td>3.6</td></t<>   | 2         | 52.2 | 22.2 | 78.3 | 31.6 | 27  | 25       | 11.7                         | 8.6      | 46.3        | 34.5  | 55.7 | 163  | 66.2 | 81.7        | 1                                    | ٢ | ŝ             | 3.6           |
| 81.7         54.5         68.1         54.7         81         78         98.7         86.1         111         91.1         75.2         68.3         71.4         77.7         3         7         5           88.9         50         87.7         72.3         88         57         83         47.7         79.9         104.5         88.6         143         67.2         82.7         1         3         3         3         3  | ~         | 92.6 | 40   | 87.1 | 68.6 | 76  | 50       | 56.6                         | 48.9     | 6.06        | 109.3 | 103  | 141  | 62.5 | 78.8        | С                                    | 5 | ŝ             | 3.6           |
| 88.9 50 87.7 72.3 88 57 83 47.7 79.9 104.5 88.6 143 67.2 82.7 1 3 3   | *(        | 81.7 | 54.5 | 68.1 | 54.7 | 81  | 78       | 98.7                         | 86.1     | 111         | 91.1  | 75.2 | 68.3 | 71.4 | 77.7        | ŝ                                    | ٢ | 5             | 5             |
|   | *(        | 88.9 | 50   | 87.7 | 72.3 | 88  | 57       | 83                           | 47.7     | <i>2</i> .9 | 104.5 | 88.6 | 143  | 67.2 | 82.7        | 1                                    | б | ŝ             | 2.3           |



|                                    |            |          |      |      | Dr  | Drought To | olerant Index (DTI) | ndex (D7 | (E   |       |      |      |      |             |                                      |    |                |               |
|------------------------------------|------------|----------|------|------|-----|------------|---------------------|----------|------|-------|------|------|------|-------------|--------------------------------------|----|----------------|---------------|
| Genotypes                          | PHw        | NL       | TGW  | GY   | SFW | SDW        | RFW                 | RDW      | RSFW | RSDW  | MRL  | H    | RWC  | Mean<br>DTI | Score on<br>the basis of<br>mean DTI | LD | RWSP<br>Score  | Mean<br>Score |
| 41*                                | 83.9       | 42.9     | 81.8 | 61.2 | 38  | 30         | 19.5                | 33.7     | 63.5 | 139.8 | 44   | 197  | 75.7 | 70          | 7                                    | -  | -              | ε             |
| 42*                                | 59.1       | 66.7     | 69.4 | 51.7 | 38  | 39         | 10                  | 49       | 58.6 | 112   | 30.2 | 127  | 46.7 | 55.1        | 6                                    | 1  | 1              | 3.6           |
| 43*                                | 52.2       | 60       | 81.5 | 66.5 | 35  | 25         | 22.6                | 54       | 85.5 | 219.3 | 60.6 | 244  | 64.4 | 83.7        | 1                                    | З  | б              | 2.3           |
| 44                                 | 61.7       | 66.7     | 74.3 | 51.9 | 42  | 49         | 25.6                | 53.4     | 67.1 | 110.8 | 77.2 | 98.6 | 72.4 | 65.3        | ٢                                    | З  | б              | 4.3           |
| 45                                 | 61.7       | 42.9     | 73.2 | 48   | 61  | 55         | 84.4                | 84.3     | 115  | 173.8 | 94.2 | 81.1 | 75.1 | 57.7        | 6                                    | З  | $\mathfrak{c}$ | 5             |
| 46*                                | 67.9       | 42.9     | 70.7 | 77.9 | 48  | 56         | 95.1                | 82.5     | 170  | 138.8 | 48.5 | 127  | 65   | 84.7        | 1                                    | 1  | 1              | 1             |
| 47*                                | 66.4       | 57.1     | 64.6 | 61.3 | 68  | 44         | 82.4                | 100      | 128  | 246.8 | 60.5 | 124  | 6.69 | 90.2        | 1                                    | З  | 1              | 1.6           |
| 48*                                | 55.5       | 42.9     | 64.6 | 59.7 | 37  | 37         | 105                 | 69.7     | 197  | 195.9 | 91   | 136  | 82.6 | 51.5        | 6                                    | 6  | Ζ              | 8.3           |
| 49*                                | 82.5       | 76.9     | 80.4 | 87.3 | 62  | 71         | 115                 | 80.1     | 114  | 95.4  | 151  | 116  | 59   | 85.7        | 1                                    | 5  | 5              | 3.6           |
| 50*                                | 78.9       | 66.7     | 90.9 | 77.3 | 83  | 63         | 98.9                | 80.5     | 107  | 127.3 | 84.4 | 115  | 84.5 | 88.9        | 1                                    | S  | 5              | 3.6           |
| * Plants selected for SSR analysis | ed for SSR | analysis |      |      |     |            |                     |          |      |       |      |      |      |             |                                      |    |                |               |

Figure 1a. A silver stained gel showing allelic polymorphism among selected  $F_6$  plants of cross Azucena × HBC19 and parental lines at RM 332 locus. L represent the 10 base pair ladder, lanes 1-30 represents drought tolerant  $F_6$  plants (1-14), drought sensitive  $F_6$  plants (15-28), Azucena (29) and HBC19 (30).

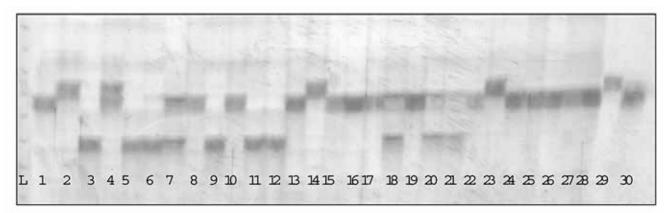
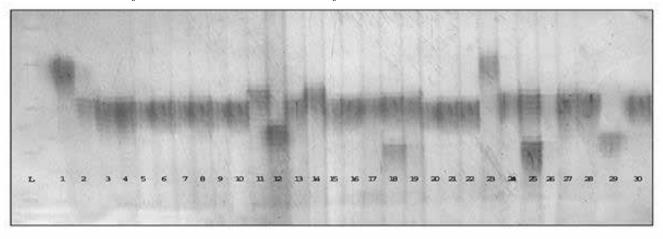


Figure 1b. A silver stained gel showing allelic polymorphism among selected F<sub>6</sub> plants of cross Azucena × HBC19 and parental lines at RM 247 locus. L represent the 10 base pair ladder, lanes 1-30 represents drought tolerant F<sub>6</sub> plants (1-14), drought sensitive F<sub>6</sub> plants (15-28), Azucena (29) and HBC19 (30).



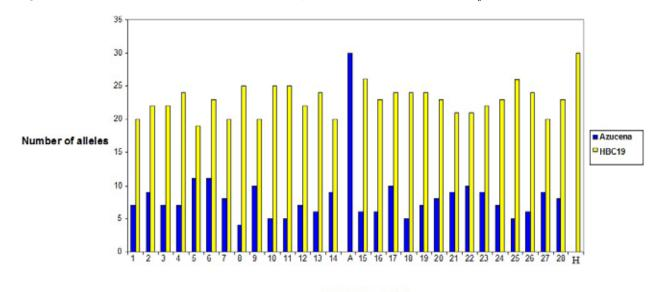


Figure 2. Distribution of Azucena and HBC19 specific alleles in 28 selected F<sub>6</sub> plants of Azucena x HBC19

Selected F<sub>6</sub> plants





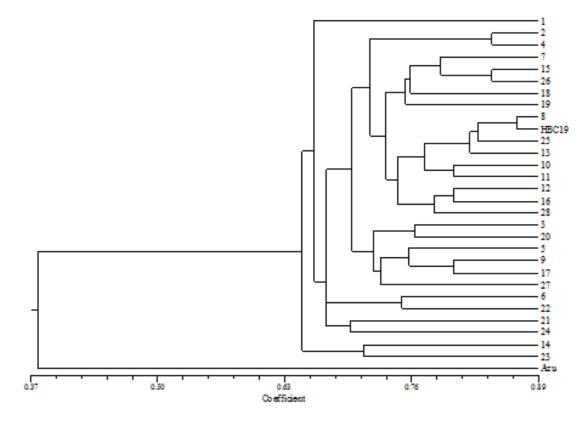
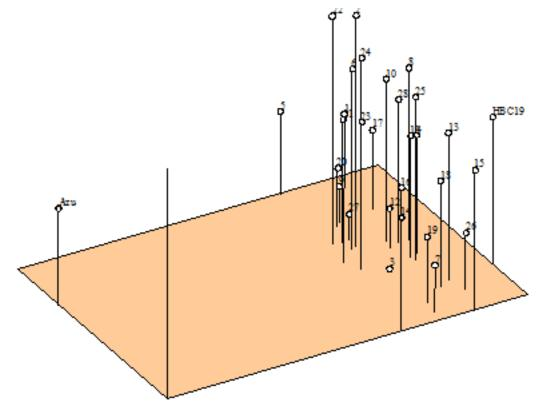


Figure 4. Three dimensional PCA scaling of selected Azucena x HBC19 F<sub>6</sub> plants using SSR diversity data at 30 loci.



| 1         10           3         02 <th></th> <th>1</th> <th>7</th> <th>3</th> <th>4</th> <th>ŝ</th> <th>9</th> <th>٢</th> <th>×</th> <th>6</th> <th>10</th> <th>Π</th> <th>12</th> <th>13</th> <th>14</th> <th>15</th> <th>Azu H</th> <th>HBC19</th> <th>16</th> <th>17</th> <th>18</th> <th>19</th> <th>20</th> <th>21</th> <th>22 2</th> <th>23 2</th> <th>24 2</th> <th>25 2</th> <th>26 27</th> <th>7 28</th>   |       | 1    | 7    | 3    | 4    | ŝ    | 9    | ٢    | ×    | 6    | 10   | Π    | 12   | 13   | 14   | 15   | Azu H | HBC19 | 16   | 17   | 18   | 19   | 20   | 21  | 22 2 | 23 2 | 24 2 | 25 2 | 26 27 | 7 28    |
|---|-------|------|------|------|------|------|------|------|------|------|------|------|------|------|------|------|-------|-------|------|------|------|------|------|-----|------|------|------|------|-------|---------|
| 100 101   | -     | 1.00 |      |      |      |      |      |      |      |      |      |      |      |      |      |      |       |       |      |      |      |      |      |     |      |      |      |      |       |         |
| 10 1      10 1     1                        | 2     | 0.68 | 1.00 |      |      |      |      |      |      |      |      |      |      |      |      |      |       |       |      |      |      |      |      |     |      |      |      |      |       |         |
| [10] 103 103 103 103 103 103 103 103 103 103  | ŝ     | 0.67 | 0.62 | 1.00 |      |      |      |      |      |      |      |      |      |      |      |      |       |       |      |      |      |      |      |     |      |      |      |      |       |         |
| [63] 05 05 05 05 01 01 (54) 05 05 05 05 01 01 (54) 05 05 05 05 05 01 01 (54) 05 05 05 05 05 05 01 01 (54) 05 05 05 05 05 05 05 01 01 (54) 05 05 05 05 05 05 05 05 01 01 (54) 05 05 05 05 05 05 05 05 01 01 (54) 05 05 05 05 05 05 05 05 01 01 (54) 05 05 05 05 05 05 05 05 01 01 (54) 05 05 05 05 05 05 05 05 01 01 (54) 05 05 05 05 05 05 05 05 01 01 (54) 05 05 05 05 05 05 05 05 01 01 (54) 05 05 05 05 05 05 05 01 01 (54) 05 05 05 05 05 01 01 (54) 05 05 05 05 01 01 (54) 05 05 05 05 01 01 (54) 05 05 05 01 01 (54) 05 05 01 01 (54) 05 01 01 (54) 05 01 01 (54) 05 01 01 (54) 05 01 01 (54) 05 01 01 (54) 05 01 01 (54) 05 01 01 (54) 05 01 01 (54) 05 01 01 (54) 05 01 01 (54) 05 01 01 (54) 05 01 01 (54) 05 01 01 (54) 05 01 01 (54) 05 01 01 (54) 05 01 01 (54) 05 01 01 (54) 05 01  | 4     | 0.71 | 0.84 | 0.75 | 1.00 |      |      |      |      |      |      |      |      |      |      |      |       |       |      |      |      |      |      |     |      |      |      |      |       |         |
| [10] 10] 10 10 10 10 10 10 [11] 10 10 10 10 [12] 10 10 10 10 10 [13] 10 10 10 10 [14] 10 10 10 [15] 10 10 10 10 [15] 10 10 10 [15] 10 10 10 [15] 10 10 10 [15] 10 10 10 [15] 10 10 10 [15] 10 10 10 [15] 10 10 10 [15] 10 10 10 [15] 10 10 10 [15] 10 10 10 [15] 10 10 10 [15] 10 10 10 [15] 10 10 10 [16] 10 10 <p[16] 10="" 10<="" p=""> [16] 10 10 [16] 10 10</p[16]>  | 5     | 0.59 | 0.67 | 0.68 | 0.67 | 1.00 |      |      |      |      |      |      |      |      |      |      |       |       |      |      |      |      |      |     |      |      |      |      |       |         |
| 03         03<  | 9     | 0.61 | 0.71 | 0.67 | 0.66 | 0.70 | 1.00 |      |      |      |      |      |      |      |      |      |       |       |      |      |      |      |      |     |      |      |      |      |       |         |
| 07         07<  | 7     | 0.59 | 0.57 | 0.74 | 0.67 | 0.61 | 0.70 | 1.00 |      |      |      |      |      |      |      |      |       |       |      |      |      |      |      |     |      |      |      |      |       |         |
| 10         01         02         03<  | 8     | 0.72 | 0.70 | 0.63 | 0.70 | 0.76 | 0.70 | 0.66 | 1.00 |      |      |      |      |      |      |      |       |       |      |      |      |      |      |     |      |      |      |      |       |         |
| 0           | 6     | 0.61 | 0.66 | 0.72 | 0.68 | 0.72 | 0.66 | 0.64 | 0.72 | 1.00 |      |      |      |      |      |      |       |       |      |      |      |      |      |     |      |      |      |      |       |         |
| 0 0         0 0         0 0         0 0         0 0         0 0         0 0           0 0   | 10    | 0.70 | 0.67 | 0.61 | 0.72 | 0.71 | 0.70 | 0.66 | 0.84 | 0.67 | 1.00 |      |      |      |      |      |       |       |      |      |      |      |      |     |      |      |      |      |       |         |
| 04         01         01         01         02         01         02         01         02         01         02<  | 11    | 0.76 | 0.71 | 0.67 | 0.74 | 0.67 | 0.71 | 0.72 | 0.78 | 0.74 | 0.80 | 1.00 |      |      |      |      |       |       |      |      |      |      |      |     |      |      |      |      |       |         |
| 0.100.  | 12    | 0.64 | 0.64 | 0.74 | 0.75 | 0.71 | 0.64 | 0.74 | 0.68 | 0.72 | 0.71 | 0.75 | 1.00 |      |      |      |       |       |      |      |      |      |      |     |      |      |      |      |       |         |
| 050         051 <td>13</td> <td>0.72</td> <td>0.72</td> <td>0.71</td> <td>0.78</td> <td>0.63</td> <td>0.78</td> <td>0.79</td> <td>0.82</td> <td>0.67</td> <td>0.76</td> <td>0.75</td> <td>0.71</td> <td>1.00</td> <td></td>   | 13    | 0.72 | 0.72 | 0.71 | 0.78 | 0.63 | 0.78 | 0.79 | 0.82 | 0.67 | 0.76 | 0.75 | 0.71 | 1.00 |      |      |       |       |      |      |      |      |      |     |      |      |      |      |       |         |
| 0.0         0.1         0.8         0.7         0.4         0.2         0.7 <td>14</td> <td>0.50</td> <td>0.61</td> <td>0.62</td> <td>0.63</td> <td>0.57</td> <td>0.61</td> <td>0.67</td> <td>0.67</td> <td>0.61</td> <td>0.62</td> <td>0.66</td> <td>0.62</td> <td>0.67</td> <td>1.00</td> <td></td>   | 14    | 0.50 | 0.61 | 0.62 | 0.63 | 0.57 | 0.61 | 0.67 | 0.67 | 0.61 | 0.62 | 0.66 | 0.62 | 0.67 | 1.00 |      |       |       |      |      |      |      |      |     |      |      |      |      |       |         |
| 03         03         03         043         043         0  | 15    | 0.64 | 0.75 | 0.74 | 0.80 | 0.58 | 0.72 | 0.76 | 0.74 | 0.62 | 0.74 | 0.72 | 0.68 | 0.82 | 0.75 | 1.00 |       |       |      |      |      |      |      |     |      |      |      |      |       |         |
| 0.730.740.840.650.740.870.840.870.840.740.750.840.750.840.740.750.840.740.750.840.740.750.840.740.750.840.740.750.840.740.750.840.740.750.840.740.750.840.750.840.750.750.840.740.750.840.750.840.750.750.840.740.750.840.750.840.760.840.840.840.840.750.840.750.840.840.840.840.750.840.750.840.  | Azu   | 0.38 | 0.43 | 0.39 | 0.38 | 0.47 | 0.43 | 0.42 | 0.32 | 0.41 | 0.34 | 0.30 | 0.37 | 0.37 | 0.41 | 0.34 | 1.00  |       |      |      |      |      |      |     |      |      |      |      |       |         |
| 068         017         074         073         074         073         074         073         074         073         074         073         074         073         074         073         074         074         074         074         074         074         074         074         075         074         074         073         074         073         074         073         074         073         074         073         074 <td>IBC19</td> <td></td> <td>0.78</td> <td>0.76</td> <td>0.83</td> <td>0.68</td> <td>0.75</td> <td>0.74</td> <td>0.87</td> <td>0.75</td> <td>0.82</td> <td>0.80</td> <td>0.76</td> <td>0.84</td> <td>0.72</td> <td>0.87</td> <td></td> <td>1.00</td> <td></td>  | IBC19 |      | 0.78 | 0.76 | 0.83 | 0.68 | 0.75 | 0.74 | 0.87 | 0.75 | 0.82 | 0.80 | 0.76 | 0.84 | 0.72 | 0.87 |       | 1.00  |      |      |      |      |      |     |      |      |      |      |       |         |
| 057         056         0.76         0   | 16    | 0.68 | 0.61 | 0.72 | 0.74 | 0.72 | 0.55 | 0.75 | 0.83 | 0.74 | 0.75 | 0.71 | 0.80 | 0.75 | 0.61 | 0.67 |       |       | 1.00 |      |      |      |      |     |      |      |      |      |       |         |
| 066         063         076         064         053         073 <td>17</td> <td>0.67</td> <td>0.67</td> <td>0.76</td> <td>0.75</td> <td>0.79</td> <td>0.72</td> <td>0.66</td> <td>0.76</td> <td>0.80</td> <td>0.74</td> <td>0.70</td> <td>0.79</td> <td>0.74</td> <td>0.57</td> <td>0.68</td> <td></td> <td></td> <td></td> <td>00.1</td> <td></td>   | 17    | 0.67 | 0.67 | 0.76 | 0.75 | 0.79 | 0.72 | 0.66 | 0.76 | 0.80 | 0.74 | 0.70 | 0.79 | 0.74 | 0.57 | 0.68 |       |       |      | 00.1 |      |      |      |     |      |      |      |      |       |         |
| 0.59         0.61         0.71         0.76 <th< td=""><td>18</td><td>0.66</td><td>0.63</td><td>0.70</td><td>0.68</td><td>0.64</td><td>0.63</td><td>0.78</td><td>0.78</td><td>0.71</td><td>0.72</td><td>0.79</td><td>0.75</td><td>0.67</td><td>0.68</td><td>0.75</td><td></td><td></td><td></td><td></td><td>1.00</td><td></td><td></td><td></td><td></td><td></td><td></td><td></td><td></td><td></td></th<>   | 18    | 0.66 | 0.63 | 0.70 | 0.68 | 0.64 | 0.63 | 0.78 | 0.78 | 0.71 | 0.72 | 0.79 | 0.75 | 0.67 | 0.68 | 0.75 |       |       |      |      | 1.00 |      |      |     |      |      |      |      |       |         |
| 0.67         0.76         0.76         0.67         0.66         0.88         0.71         0.73         0.67         0.64         0.66         0.68         0.71         0.73         0.74         0.71         0.66         0.71         0.67         0.76         0.71         0.76         0.74         0.71         0.66         0.71         0.66         0.71         0.66         0.71         0.67         0.71         0.67         0.71         0.67         0.71         0.67         0.71         0.67         0.71         0.67         0.71         0.67         0.71         0.76         0.71         0.76         0.71         0.76         0.71         0.76         0.71         0.76         0.71         0.67         0.71         0.76         0.71         0.76         0.71         0.76         0.71         0.76         0.71         0.76         0.71         0.76         0.71         0.76         0.71         0.76         0.71         0.76         0.71         0.76         0.71         0.76         0.71         0.76         0.71         0.76         0.71         0.76         0.71         0.76         0.71         0.76         0.71         0.76         0.71         0.76         0.71 <th< td=""><td>19</td><td>0.59</td><td>0.62</td><td>0.71</td><td>0.72</td><td>0.61</td><td>0.59</td><td>0.71</td><td>0.68</td><td>0.67</td><td>0.63</td><td>0.64</td><td>0.66</td><td>0.71</td><td>0.67</td><td>0.76</td><td></td><td></td><td></td><td></td><td></td><td>1.00</td><td></td><td></td><td></td><td></td><td></td><td></td><td></td><td></td></th<>   | 19    | 0.59 | 0.62 | 0.71 | 0.72 | 0.61 | 0.59 | 0.71 | 0.68 | 0.67 | 0.63 | 0.64 | 0.66 | 0.71 | 0.67 | 0.76 |       |       |      |      |      | 1.00 |      |     |      |      |      |      |       |         |
| 0.58         0.64         0.68         0.70         0.70         0.71         0.70         0.63         0.67         0.74         0.75         0.67         0.71         0.75         0.76         0.77         0.70         0.70         0.70         0.70         0.71         0.70         0.71         0.70         0.76         0.76         0.76         0.77         0.76         0.70         0.70         0.70         0.70         0.70         0.70         0.70         0.70         0.70         0.76         0.76         0.76         0.76         0.76         0.76         0.76         0.76         0.76         0.70         0.70         1.00           0.50         0.51         0.56         0.71         0.52         0.63         0.56         0.54         0.53         0.54         0.71         0.45         0.70         0.70         0.70         1.00           0.51         0.56         0.74         0.52         0.56         0.54         0.53         0.56         0.54         0.56         0.54         0.57         0.50         0.71         0.70         1.00           0.51         0.74         0.56         0.54         0.53         0.56         0.56         0.56 <td>20</td> <td>0.67</td> <td>0.67</td> <td>0.76</td> <td>0.75</td> <td>0.74</td> <td>0.67</td> <td>0.66</td> <td>0.68</td> <td>0.72</td> <td>0.71</td> <td>0.72</td> <td>0.68</td> <td>0.71</td> <td>0.62</td> <td>0.68</td> <td></td> <td></td> <td></td> <td></td> <td></td> <td></td> <td>1.00</td> <td></td> <td></td> <td></td> <td></td> <td></td> <td></td> <td></td>   | 20    | 0.67 | 0.67 | 0.76 | 0.75 | 0.74 | 0.67 | 0.66 | 0.68 | 0.72 | 0.71 | 0.72 | 0.68 | 0.71 | 0.62 | 0.68 |       |       |      |      |      |      | 1.00 |     |      |      |      |      |       |         |
| 0.59 $0.51$ $0.66$ $0.56$ $0.56$ $0.56$ $0.56$ $0.57$ $0.56$ $0.71$ $0.59$ $0.71$ $0.56$ $0.71$ $0.56$ $0.71$ $0.56$ $0.71$ $0.70$ $0.66$ $0.71$ $0.70$ $0.71$ $0.72$ $0.61$ $0.66$ $0.71$ $0.57$ $0.71$ $0.72$ $0.67$ $0.67$ $0.67$ $0.72$ $0.67$ $0.67$ $0.70$ $0.70$ $0.70$ $1.00$ $0.70$ $0.70$ $0.64$ $0.67$ $0.61$ $0.67$ $0.67$ $0.67$ $0.67$ $0.70$ $0.70$ $0.70$ $1.00$   | 21    | 0.58 | 0.68 | 0.64 | 0.68 | 0.70 | 0.66 | 0.67 | 0.70 | 0.71 | 0.70 | 0.68 | 0.67 | 0.59 | 0.63 | 0.67 |       |       |      |      |      |      |      | 00. |      |      |      |      |       |         |
| $ \begin{array}{ ccccccccccccccccccccccccccccccccccc$   | 22    | 0.59 | 0.72 | 0.61 | 0.67 | 0.66 | 0.75 | 0.63 | 0.71 | 0.59 | 0.71 | 0.62 | 0.63 | 0.68 | 0.54 | 0.71 |       |       |      |      |      |      |      |     | 00.1 |      |      |      |       |         |
| $\begin{array}{{(-2)}{(-2)}} 0.57 & 0.58 & 0.64 & 0.53 & 0.65 & 0.54 & 0.65 & 0.54 & 0.63 & 0.53 & 0.58 & 0.55 & 0.74 & 0.67 & 0.68 & 0.55 & 0.70 & 0.71 & 0.67 & 1.00 \\ 0.71 & 0.74 & 0.70 & 0.79 & 0.64 & 0.68 & 0.64 & 0.80 & 0.74 & 0.72 & 0.71 & 0.67 & 0.64 & 0.71 & 0.62 & 0.71 & 0.67 & 0.70 \\ 0.67 & 0.70 & 0.79 & 0.66 & 0.66 & 0.64 & 0.72 & 0.74 & 0.72 & 0.79 & 0.82 & 0.56 & 0.76 & 0.78 & 0.76 & 0.76 & 0.64 & 0.71 & 0.67 & 0.63 & 0.72 & 1.00 \\ 0.61 & 0.70 & 0.70 & 0.76 & 0.76 & 0.76 & 0.76 & 0.76 & 0.76 & 0.76 & 0.76 & 0.76 & 0.71 & 0.62 & 0.71 & 0.72 & 1.00 \\ 0.61 & 0.70 & 0.70 & 0.76 & 0.76 & 0.76 & 0.64 & 0.72 & 0.79 & 0.72 & 0.79 & 0.81 & 0.74 & 0.72 & 0.79 & 0.76 & 0.76 & 0.61 & 0.61 & 0.63 & 0.70 & 0.70 \\ 0.63 & 0.63 & 0.66 & 0.64 & 0.72 & 0.76 & 0.72 & 0.70 & 0.71 & 0.70 & 0.41 & 0.75 & 0.74 & 0.72 & 0.63 & 0.57 & 0.61 & 0.54 & 0.66 & 0.72 & 0.66 & 0.74 & 0.72 & 0.74 & 0.72 & 0.63 & 0.77 & 0.61 & 0.54 & 0.66 & 0.72 & 0.64 & 0.72 & 0.64 & 0.74 & 0.72 & 0.64 & 0.72 & 0.64 & 0.72 & 0.66 & 0.74 & 0.72 & 0.74 & 0.72 & 0.64 & 0.72 & 0.64 & 0.72 & 0.64 & 0.72 & 0.64 & 0.72 & 0.64 & 0.74 & 0.72 & 0.64 & 0.74 & 0.72 & 0.64 & 0.74 & 0.76 & 0.74 & 0.76 & 0.76 & 0.76 & 0.74 & 0.76 & 0.76 & 0.76 & 0.74 & 0.76 & 0.74 & 0.76 & 0.74 & 0.76 & 0.76 & 0.74 & 0.76 & 0.76 & 0.74 & 0.76 & 0.66 & 0.54 & 0.66 & 0.74 & 0.76 & 0.76 & 0.74 & 0.76 & 0.76 & 0.76 & 0.74 & 0.76 & 0.76 & 0.74 & 0.76 & 0.74 & 0.76 & 0.76 & 0.74 & 0.76 & 0.76 & 0.74 & 0.76 & 0.76 & 0.74 & 0.76 & 0.76 & 0.74 & 0.76 & 0.76 & 0.76 & 0.76 & 0.76 & 0.76 & 0.76 & 0.74 & 0.76 $ | 23    | 0.55 | 0.71 | 0.59 | 0.68 | 0.64 | 0.66 | 0.64 | 0.67 | 0.71 | 0.62 | 0.61 | 0.78 | 0.70 | 0.71 | 0.62 |       |       |      |      |      |      |      |     |      | 00.  |      |      |       |         |
| 0.71       0.74       0.70       0.74       0.64       0.81       0.64       0.88       0.72       0.36       0.86       0.76       0.76       0.67       0.64       0.71       0.72       1.00         0.67       0.70       0.79       0.66       0.67       0.74       0.71       0.70       0.79       0.76       0.76       0.76       0.76       0.71       0.70       0.72       1.00         0.67       0.79       0.66       0.67       0.74       0.70       0.79       0.78       0.79       0.76       0.71       0.67       0.61       0.70       1.00         0.63       0.64       0.76       0.74       0.79       0.76       0.78       0.79       0.76       0.71       0.67       0.67       0.61       0.70       0.70       1.00         0.63       0.66       0.64       0.72       0.68       0.70       0.71       0.75       0.74       0.72       0.63       0.76       0.61       0.67       0.64       0.74       0.75       0.63       0.77       0.61       0.76       0.74       0.75       0.63       0.77       0.61       0.76       0.74       0.75       0.63       0.77 <td< td=""><td>24</td><td>0.62</td><td>0.70</td><td>0.58</td><td>0.64</td><td>0.63</td><td>0.62</td><td>0.66</td><td>0.74</td><td>0.62</td><td>0.66</td><td>0.64</td><td>0.63</td><td>0.68</td><td>0.59</td><td>0.63</td><td></td><td></td><td></td><td></td><td></td><td></td><td></td><td></td><td></td><td></td><td>00</td><td></td><td></td><td></td></td<>  | 24    | 0.62 | 0.70 | 0.58 | 0.64 | 0.63 | 0.62 | 0.66 | 0.74 | 0.62 | 0.66 | 0.64 | 0.63 | 0.68 | 0.59 | 0.63 |       |       |      |      |      |      |      |     |      |      | 00   |      |       |         |
| 0.67       0.70       0.79       0.80       0.66       0.67       0.78       0.79       0.78       0.79       0.76       0.61       0.67       0.68       0.78       0.72       1.00         0.63       0.63       0.67       0.76       0.74       0.79       0.70       0.79       0.76       0.67       0.61       0.78       0.71       0.79       0.76       0.67       0.68       0.72       1.00         0.63       0.67       0.76       0.76       0.70       0.70       0.71       0.70       0.41       0.75       0.63       0.77       0.61       0.74       0.72       0.63       0.57       0.61       0.54       0.66       0.72       0.54       0.66       0.74       0.74       0.72       0.63       0.77       0.66       0.54       0.66       0.75       0.64       0.54       0.66       0.74       0.74       0.75       0.63       0.77       0.66       0.66       0.67       0.66       0.76       0.74       0.76       0.77       0.66       0.67       0.68       0.76       0.74       0.75       0.66       0.61       0.76       0.74       0.70       0.68       0.76       0.66       0.67       <  | 25    | 0.71 | 0.74 | 0.70 | 0.79 | 0.64 | 0.68 | 0.64 | 0.80 | 0.74 | 0.72 | 0.71 | 0.67 | 0.80 | 0.68 | 0.72 |       |       |      |      |      |      |      |     |      |      |      | 00   |       |         |
| 0.63 0.63 0.67 0.76 0.70 0.66 0.64 0.72 0.76 0.72 0.68 0.70 0.70 0.61 0.70 0.41 0.75 0.74 0.72 0.63 0.70 0.75 0.63 0.57 0.61 0.54 0.66 0.72 0.70 0.72 0.68 0.80 0.68 0.70 0.76 0.77 0.71 0.59 0.71 0.59 0.74 0.82 0.78 0.76 0.75 0.66 0.56 0.59 0.74 0.70 0.68 0.75 0.74 0.70 0.58 0.75 0.74 0.70 0.58 0.75 0.74 0.70 0.58 0.75 0.74 0.70 0.58 0.75 0.74 0.70 0.58 0.75 0.74 0.70 0.58 0.75 0.74 0.70 0.58 0.75 0.74 0.70 0.58 0.75 0.58 0.75 0.58 0.74 0.75 0.58 0.75 0.58 0.75 0.58 0.75 0.58 0.75 0.58 0.75 0.58 0.75 0.58 0.75 0.75 0.75 0.75 0.75 0.75 0.75 0.75   | 26    | 0.67 | 0.70 | 0.79 | 0.80 | 0.66 | 0.67 | 0.82 | 0.74 | 0.70 | 0.74 | 0.72 | 0.79 | 0.82 | 0.64 | 0.84 |       |       |      |      |      |      |      |     |      |      |      |      | 00    |         |
| 0.70 0.72 0.68 0.80 0.68 0.70 0.66 0.76 0.76 0.72 0.79 0.71 0.59 0.76 0.34 0.82 0.78 0.76 0.75 0.66 0.59 0.74 0.70 0.68 0.75 0.74   | 27    | 0.63 | 0.63 | 0.67 | 0.76 | 0.70 | 0.66 | 0.64 | 0.72 | 0.76 | 0.72 | 0.68 | 0.70 | 0.70 | 0.61 | 0.70 |       |       |      |      |      |      |      |     |      |      |      |      |       | 00      |
|   | 28    | 0.70 | 0.72 | 0.68 | 0.80 | 0.68 | 0.70 | 0.66 | 0.76 | 0.67 | 0.76 | 0.72 | 0.79 | 0.71 | 0.59 | 0.76 |       |       |      |      |      |      |      |     |      |      |      |      |       | 75 1.00 |



# References

- Ahmadi N (1983) Variabilite genetique et heredite de mecanismes de tolerance a` la secheresse chez le riz *Oryza sativa* L.: I. Development du syste`me racinaire. Agronomia Tropical 38: 110-117.
- Babu RC, Nguyen BD, Chamarerek V, Shanmugasundram P, Chezhian P, Jeyaprakash P, Ganesh SK, Palchamy A, Sadasivam S, Sarkarung S, Wade LJ, Nguyen HT (2003) Genetic analysis of drought resistance in rice by molecular markers: association between secondary traits and field performance. Crop Science 43: 1457-1469.
- Bligh HFJ (2000) Detection of adulteration of Basmati rice with non-premium long-grain rice. International Journal of Food Science and Technology 35: 257-265.
- Bligh HFJ, Blackhall NW, Edwards KJ, McClung AM (1999) Using Amplified Fragment length polymorphisms and Simple Sequence Length Polymorphisms to identify cultivars of Brown and White Milled Rice. Crop Science 39: 1715-1721.
- Brar DS, Dalmacio R, Elloran R, Aggarwal R, Angeles R, Khush GS (1966) Gene transfer and molecular characterization of introgression from wild *Oryza* species into rice. In: Khush GS (ed) Rice genetics III, Proceedings of 3<sup>rd</sup> International Rice Genetics Symposium, 16-20 Oct., 1995, IRRI, Manila, Philippines.
- De Datta SK, Malabuyoc JA, Aragon EL (1988) A field screening technique for evaluating rice germplasm for drought tolerance during the vegetative stage. Field Crops Research 19: 123-134.
- Flowers TJ, Koyama ML, Flowers SA, Chinta Sudhakar Singh KP, Yeo AR (2000) QTL: their place in engineering tolerance of rice to salinity. Journal of Experimental Botany 51(342): 99-106.
- Forster BP, Ellis RP, Thomas WTB, Newton AC, Tuberosa R, This D, ES- Enein RA, Bahri MH, Ben-Salem M (2000) The development and application of molecular markers for abiotic stress tolerance in barley. Journal of Experimental Botany 51: 19-27.
- Fukai S, Cooper M (1995) Development of drought-resistant cultivars using physio-morphological traits in rice. Field Crops Research 40: 67-86.
- Gregorio GB, Senadhira D, Mendoza RD (1997) Screening rice for salinity tolerance. IRRI Discussion Paper Series no. 22. Manila (Philippines): International Rice Research Institute: 1-30.

- Guiderdoni E, Corutois B, Glaszmann JC (1989) Use of isozyme markers to monitor recombination and assess gametic selection among anther culture derivatives of remote crosses of rice (*Oryza sativa* L.). In: Mujeeb-Kazi A. Sitch LA (ed) Review of advances in plant biotechnology. 1985-88: 2<sup>nd</sup> International Symposium on Genetic Manipulation of Crops. CIMMYT and IRRI, Mexico, D.F., Mexico and Manila, Philippines. pp 43-55.
- Guvvala LD, Koradi P, Vinay S, Marella LS (2013) Making an Indian traditional rice variety Mahsuri, bacterial blight resistant using marker-assisted selection. Journal of Crop Science and Biotechnology 16: 111-121.
- Hemamalini GS, Shashidhar HE, Hittalmani S (2000) Molecular marker assisted tagging of morphological and physiological traits under two contrasting moisture regimes at peak vegetative stage in rice (*Oryza sativa* L.). Euphytica 112: 69-78.
- Ingran KT, Real JG, Maguling MA, Obien MA, Loresto GC (1990) Comparison of selection indices to screen lowland rice for drought resistance. Euphytica 48: 253-260.
- Jain S, Jain RK, McCouch SR (2004) Genetic analysis of Indian aromatic and quality rice (*Oryza sativa* L.) germplasm using panels of fluorescently-labeled microsatellite markers. Theoretical and Applied Genetics 109: 965-977.
- Joseph M, Gopalakrishnan S, Sharma RK, Singh VP, Singh AK, Singh NK, Mohapatra T (2004) Combining bacterial blight resistance and Basmati quality characteristics by phenotypic and molecular marker-assisted selection in rice. Molecular Breeding 13: 377-387.
- Kanbar A, Chandrashekara M, Manjunatha K, Vinod MS, Hittalmani S, Janamatti M, Shashidhar HE (2004) Molecular markers for root morphological traits under low-moisture stress using transgresant backcrosses of rice (*Oryza sativa* L.). Indian Journal of Genetics and Plant Breeding 64(3): 185-188.
- Lin SY, Ikehashi H, Yanagihara S, Kawashima A (1992) Segregation distortion via male gametes in hybrids between *indica* and *japonica* or wide-compatibility varieties of rice (*Oryza sativa* L). Theoretical and Applied Genetics 84: 812-818.
- Maekawa M, Kita F (1985) New gametophyte genes located in the third linkage group (chromosome 3) of rice. Japanese Journal of Breeding 35: 25-31.

- Malabuyoc JA, Aragon EL, De Datta SK (1985) Recovery from drought-induced desiccation at the vegetative growth stage in direct-seeded rainfed rice. Field Crops Research 10: 105-112.
- McCouch SR, Kochert G, Yu ZU, Wang ZH, Khush GS, Coffman WR, Tanksley SD (1988) Molecular mapping of rice chromosomes. Theoretical and Applied Genetics 76: 815-829.
- Nguyen, H.T, Babu RC, Blum A (1997) Breeding for drought resistance in rice: physiology and molecular genetics consideration. Crop Science 37: 1426-1434.
- Olufowote JO, Xu Y, Chen X, Park WO, Beachell HM, Dilday RH, Goto M, McCouch SR (1997) Comparative evaluation of within-cultivar variation of rice (*Oryza sativa* L.) using microsatellite and RFLP markers. Genome 40: 370-378.
- Plaschke J, Ganal M, Roder MS (1995) Detection of genetic diversity in closely related bread wheat using microsatellite markers. Theoretical and Applied Genetics 91:1001–1007.
- Ribaut JM, Jiang C, Gonzales-de-Leon D, Edmeades GO, Hoisington D A (1997) Identification of quantitative trait loci under drought conditions in tropical maize. 2. yield components and marker-assisted selection strategies. Theoretical and Applied Genetics 94: 887-896.
- Rohlf FJ (1990) NTSYS-PC. Numerical Taxonomy and Multivariate Analysis System. Version 1.60. Applied Biostatistics, New York.
- Saghai-Maroof MA, Soliman KM, Jorgensen RA, Allerd RW (1984) Ribosomal spacer length polymorphism in barley: Mendelian inheritance, chromosomal location and population dynamics. Proceeding of National Academy of Sciences USA 81: 8014-8019.

- Saito A, Shimoska E, Hayano Y, Saito K, Matuura S, Yano M (1991) Molecular mapping on chromosome 3 of rice. Japanese Journal of Breeding 41:158-159 (Suppl 1).
- Sehgal D, Rajaram V, Armstead IP, Vadez V, Yadav YP, Hash CT, Yadav RS (2012) Integration of gene-based markers in a pearl millet genetic map for identification of candidate genes underlying drought tolerance quantitative trait loci. BMC Plant Biology 12:9.
- Steele KA, Price AH, Witcombe JR, Shrestha R, Singh BN, Gibbons JM, Virk DS (2013) QTLs associated with root traits increase yield in upland rice when transferred through marker-assisted selection. Theoretical and Applied Genetics 126: 101-108.
- Weatherly PE (1950) Studies in the water relations of the cotton plant I. The field measurements of water deficts in leaves. New Physiology 49: 81.
- Wu KS, Glaszmann JC, Khush GS (1988) Chromosomal locations of ten isozyme loci in rice (*Oryza sativa* L.) through trisomic analysis. Biochemical Genetics 26:303-320.
- Xiao J, Li J, Grandillo S, Ahn SN, McCouch SR, Tanksley SD, Yuan L (1996) A wild species contains genes that may significantly increase the yield of rice. Nature 384: 223-224.
- Yogameenakshi P, Nadarajan N, Sheeba A (2003) Evaluation of varieties and land races for drought tolerance in rice (*Oryza sativa* L.). Indian Journal of Genetics and Plant Breeding 63 (4): 299-303.
- Zhang J, Nguyen HT, Blum A (1999) Genetic analysis of osmotic adjustment in crop plants. Journal of Experimental Botany 50: 291-302.



