

e-ISSN: 2146 - 9067

# International Journal of Automotive Engineering and Technologies

journal homepage: http://ijaet.academicpaper.org



Original Research Article

## Investigation of Fuel Properties of Canola Oil Biodiesel, Bioethanol and Diesel Fuel Mixture



Tuğba Şahin <sup>1</sup>, Fatih Aydın<sup>2\*</sup>

<sup>1</sup>Altuntaş Grup Aemot Electric Motors, Aksaray / Turkey

<sup>2</sup> Necmettin Erbakan University, Ereğli Faculty of Engineering and Natural Sciences, 42310 Konya / Turkey

ARTICLE INFO	ABSTRACT
* Corresponding author fatihaydin@konya.edu.tr	In this study, canola oil was converted into Canola Oil Methyl Esters (Canola Biodiesel) by transesterification method and biodiesel production was carried
Received: November 01, 2018	out. Biodiesel fuel obtained from canola oil was mixed with diesel fuel with
Accepted: November 18, 2018	5% and 10% bioethanol addition and by inversion with volumetric proportions, and then fuels in the form of $D_{100}$ , $B_{100}$ , $E_5B_5D_{90}$ , $E_{10}B_{10}D_{80}$ , $E_{10}B_5D_{85}$ and
	$E_5B_{10}D_{85}$ were obtained.
Published by Editorial Board Members of IJAET	Fuel properties of the obtained mixtures and diesel fuel, density, water content, kinematic viscosity, pH value, flash point, color specification, calorific value,
© This article is distributed by	clouding, pour and freezing point tests, CFPP (Cold Filter Plugging Point) test and copper rod corrosion tests were performed.
Turk Journal Park System under the CC 4.0 terms and conditions.	According to the test results, it was concluded that biodiesel produced from canola oil could be used as 100% in diesel engines blending with bioethanol and without any modification on the engine; and it was an alternative fuel to diesel fuel.
	Keywords: Canola, bioethanol, biodiesel.

#### 1. Introduction

Today, around 20% of the energy consumed worldwide is derived from renewable sources. Although the dependence on fossil fuels is currently high, the rates of renewable energy usage are increasing gradually over the years [1].

However, despite all attempts, renewable energy sources are still facing high obstacles in the energy markets. There are many reasons for this. The most notable one is that renewable energy sources are regarded as economically weak compared to fossil fuels. This depends more on traditional price configuration. Because, in this price configuration, there are no social and environmental costs, provision and usage costs. Moreover, there are many institutional and financial obstacles in establishing even a small size renewable resource [2].

There are important supports for alternative fuel researches around the world. In many developed countries, especially in European Union countries, serious studies are carried out on this subject and positive results are put into practice. The alternative fuel that can be used in diesel engines must have economic, renewable, environmental friendly and easily available Biodiesel is considered as an advantages. alternative fuel type for diesel engines with features that meet these requirements [3].

Biodiesel is defined as fatty acid methyl esters according to current standards. In parallel with the developments and the targets in the world of biofuels, it is envisaged that fatty acid ethyl esters will become increasingly important and flexible fuel vehicle applications will also be used in practice [4, 5].

Although there are various methods of biodiesel production, the most widely used method today is transesterification. In the transesterification method; biodiesel is an environmentally friendly and renewable liquid biofuel which is released with a short chain alcohol (usually methanol or ethanol) by means of a catalyst and as a result of transesterification reaction of the oils or animal oils obtained from oilseed plant such as rapeseed (canola), sunflower, and soybean [6].

Although fuel alcohol is a definition including methyl alcohol and ethyl alcohol, it is commonly used for ethyl alcohol (ethanol bioethanol) derived from biomass sources [7].

Bioethanol is simply a colorless, clear, oxygenated hydrocarbon. flammable, Bioethanol is a fuel that can be obtained from various sources. Cereals, seeds, sugar products and other starch sources can be easily fermented to produce bioethanol. The use of bioethanol as fuel in the world is mostly in the form of low mixing ratios [8].

Today, the biofuel industry has become one of the most important business areas. Bioethanol and biodiesel, one of the first generation biofuels among the biofuels classified as four generations according to the type of production,

raw material selection and technologies, are in intensive practice and bioethanol is the leading biofuel in the world [4, 9].

### 2. Materials and Methods

Canola oil used in this study was obtained from The biodiesel of this oil was the market. produced in the laboratory of the Department of Energy Systems Engineering at Necmettin Erbakan University Faculty of Engineering and Architecture. Transesterification method was used as the production method, NaOH was used as the catalyst and methyl alcohol as alcohol. Diesel fuel was supplied from BP Petrol Company.

Biodiesel fuel obtained from canola oil was mixed with diesel fuel with 5% and 10% bioethanol addition and by inversion with volumetric proportions, and then fuels in the form of D<sub>100</sub>, B<sub>100</sub>, E<sub>5</sub>B<sub>5</sub>D<sub>90</sub>, E<sub>10</sub>B<sub>10</sub>D<sub>80</sub>, E<sub>10</sub>B<sub>5</sub>D<sub>85</sub> and E<sub>5</sub>B<sub>10</sub>D<sub>85</sub> were obtained. Fuel properties of the obtained mixtures and diesel fuel, water content, color specification, calorific value, flash point, copper rod corrosion tests, CFPP tests were performed at Biodiesel Laboratory of the Department of Agricultural Machinery and Technologies Engineering at Selçuk University, Faculty of Agriculture; kinematic viscosity, density, pH, clouding, pour and freezing point tests were performed at the Department of Energy Systems Engineering at Necmettin Erbakan University Faculty of Engineering and Architecture. Test fuels were defined in Table 1.

Test results were defined in Table 2. It is seen that the values in the table comply with TS EN 590 for diesel and TS EN 14214 for biodiesel. Properties of test devices were defined in Table 3.

Table 1. Names of the test fuels [10]					
Fuels	Diesel	Bioethanol	Canola Oil Biodiesel		
D <sub>100</sub>	100	0	0		
$B_{100}$	0	0	100		
$E_{5}B_{5}D_{90}$	90	5	5		
$E_{10}B_{10}D_{80}\\$	80	10	10		
$E_{10}B_5D_{85}$	85	10	5		
$E_5B_{10}D_{85}$	85	5	10		

Table 2. Analyses results [10]

Characteristic	Units	Canola	р	D	$E_5B_5$	$E_{10}B_{10}D_{80}$	E <sub>10</sub> B <sub>5</sub> D <sub>85</sub>	$E_5B_{10}D_{85}$	Bioethanol	Limitii	ng Values
Properties	Units	oil	$B_{100}$	$D_{100}$	D <sub>90</sub>	$E_{10}B_{10}D_{80}$	$E_{10}B_5D_{85}$	$E_5B_{10}D_{85}$	Bioethanoi	Diesel	Biodiesel
Density (15 <sup>o</sup> C)	g/cm <sup>3</sup>	0,915	0,883	0,834	0,835	0,834	0,833	0,837	0,791	0,82- 0,84	0,86- 0,90
Water Content	ppm	212,53	492,51	34,52	292,71	490,87	583,04	247,65	372,6	200	500
Kinematic Viscosity (40°C)	mm <sup>2</sup> /s	31,388	4,453	3,071	2,647	2,492	2,444	2,644	1,269	2-4,5	3,5-5
Kinematic Viscosity (100°C)	mm <sup>2</sup> /s	4,5127	2,044	1,417	1,125	1,211	1,051	1,125	0,697		
PH Flash Point	 0C	4,8 150	4,9 125	4,01 61	5	5,03	5,02	5,01	6,12	55	120
Color	ASTM	0,8	123	1,3	1,3	1,3	1,3	1,3	0,5		120
Calorific Value	Cal/gr		9585	10319	10876	10120	10752	10272	7068		
Cloud Point Pour Point	<sup>0</sup> C <sup>0</sup> C	-9,8 -13,6	-5,9 -9,1	-8,4 -15,1	-6,9 -9,2	-7,3 -10,1	-7,2 -9,9	-7,1 -9,8			
Freezing Point	$^{0}C$	-17,4	-12,1	-20	-14,4	-15,2	-15	-14,7			
CFPP	$^{0}C$		-7	-17	-18	-17	-17	-18	<-20	- 20	-15
Copper Strip Corrosion		la	la	la	la	la	la	la	1a	No:1	No:1

Table 3.	Properties	of test	devices	
				-

Name of the Device	Trademark	Measurement Accuracy	Measuring Range
Density Measuring Device	Kem Kyoto / DA-130N	$\pm 0,0001$	$0-40$ $^{0}\mathrm{C}$
Water Content Measurement Device	Kem Kyoto Electronic MKC-501	±0,01	$5-35$ $^{0}C$
Kinematic Viscosity Measuring Device	Koehler / K23377	±0,01	$25 - 150 \ ^{0}C$
pH Meter	Hanna Intruments / HI8314	±0,01	$0-14 \ pH$
Flash Point Determination Device	Koehler / K16270	±0,01	$0 - 370 \ ^{0}C$
Automatic Color Measuring Device	Lovibont / PFX195		0,5 – 8 units
Calorimeter Device	Ika	$\pm 0,0001$	0 - 40000 joule
Chronometer	Taksun	$\pm 0,1$	
Cloud, Pour and Freezing Point Tester	Koehler / K46000	±0,01	(- 69) - 0 °C
Cold Filter Plugging Point Measurement Device	Tanaka / AFP-102	±0,01	$(-60) - 0^{0}C$
Copper rod corrosion tester	Koehler / K25330	±0,01	0-190 °C

# 3. Results and Discussion3.1. Density values of the fuels

Figure 1 shows the density values of the fuels. When the test values were examined, it was seen that the density of canola oil was high,  $B_{100}$  and  $D_{100}$  fuels remained within the standards and the mixture fuels gave results close to  $D_{100}$  fuel. Density values were measured according to EN 61326-1 standard.

#### 3.2. Water content values of the fuels

Figure 2 shows water content values of the fuels. When the test values were examined, it was seen that the water contents of the  $B_{100}$  and  $D_{100}$  fuels

remained within the standards, while the canola oil and mixtures gave results close to the  $B_{100}$  fuel. Water content values were measured according to EN 61326-1 standard.

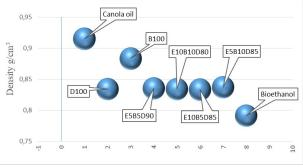


Figure 1. Density values of the fuels

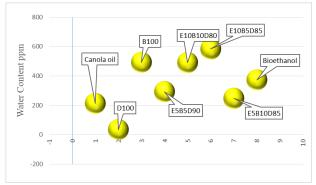


Figure 2. Water content values of the fuels

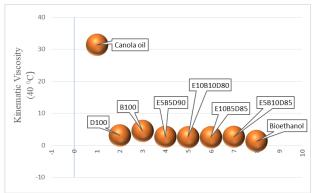


Figure 3. Kinematic viscosity values of fuels at 40°C

# 3.3. Kinematic viscosity values of fuels at 40°C

Figure 3 shows kinematic viscosity values of fuels at 40°C. When the test values were examined, it was seen that canola oil had a high kinematic viscosity value at 40  $^{0}$ C and B<sub>100</sub> and D<sub>100</sub> fuels remained within the standards. The lowest viscosity value at 40  $^{0}$ C is in E<sub>10</sub>B<sub>5</sub>D<sub>85</sub> fuels. Kinematic viscosity values at 40 degrees Celsius were measured according to ASTM D 445 standard.

# 3.4. Kinematic viscosity values of fuels at $100^{\circ}C$

Figure 4 shows kinematic viscosity values of fuels at 100°C. When the test values were examined, it was seen that the canola oil had a high kinematic viscosity value at 100 °C and the B<sub>100</sub> and D<sub>100</sub> fuels remained within the standards. The lowest viscosity value at 100 °C was in  $E_{10}B_5D_{85}$  fuels. Kinematic viscosity values at 100 degrees Celsius were measured according to ASTM D 445 standard.

#### 3.5. pH values of the fuels

Figure 5 shows pH values of the fuels. When the pH test values were examined, the results were equivalent to each other in all fuels.

#### 3.6. Flash point values of the fuels

Figure 6 shows flash point values of the fuels. When the test values were examined, it was seen that the flash point values of the fuels were in compliance with the standards. Flash point values were measured according to ASTM D 93 standard.

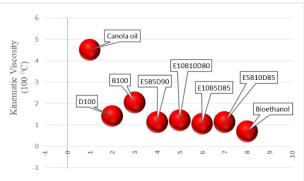


Figure 4. Kinematic viscosity values of fuels at 100°C

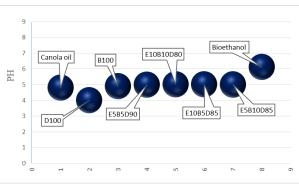


Figure 5. pH values of the fuels

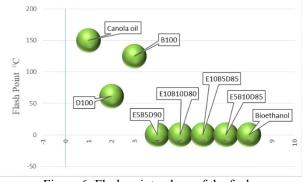


Figure 6. Flash point values of the fuels



Figure 7 shows color specification values of the fuels. When the test values of color specification were examined, it was concluded that Canola oil and  $B_{100}$  fuel were lighter than other fuels. Color specification values were measured according to ASTM, CIE, Pt-Co/Hazen / APHA color scales.

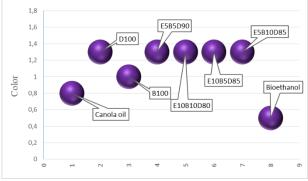


Figure 7. Color specification values of the fuels

#### 3.8. Calorific values of the fuels

Figure 8 shows calorific values of the fuels. When the test values were examined, it was seen that the calorific value of  $B_{100}$  fuel was close to  $D_{100}$  fuel; and the highest calorific value was in  $E_5B_5D_{90}$  fuel among fuel mixtures. Calorific values were measured according to EN 50082 standard.

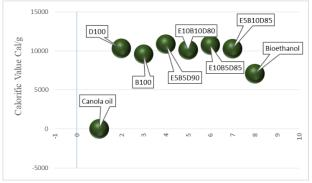
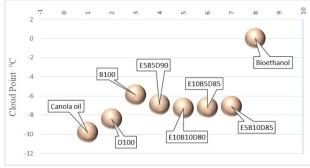
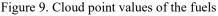


Figure 8. Calorific values of the fuels

#### 3.9. Cloud point values of the fuels

Figure 9 shows cloud point values of the fuels. When the test values were investigated, it was observed that  $D_{100}$  fuel gave better results than the other fuels. Cloud point values were measured according to ASTM D97 standard.





#### **3.10.** Pour point values of the fuels

Figure 10 shows the pour point values of the fuels. When the test values were investigated, it

was observed that  $D_{100}$  fuel gave better results than the other fuels. Pour point values were measured according to ASTM D97 standard.

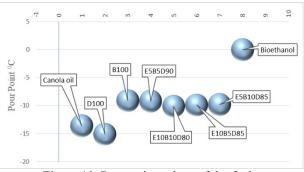


Figure 10. Pour point values of the fuels

#### 3.11. Freezing point values of the fuels

Figure 11 shows freezing point values of the fuels. When the test values were investigated, it was observed that  $D_{100}$  fuel gave better results than the other fuels. Freezing point values were measured according to ASTM D97 standard.

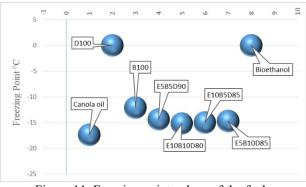


Figure 11. Freezing point values of the fuels

# **3.12.** Cold filter plugging point values of the fuels

Figure 12 shows cold filter plugging point values of the fuels. When the test values were examined, it was seen that the fuels had similar results. Cold filter plugging point values were measured according to ASTM D 6371 standard.

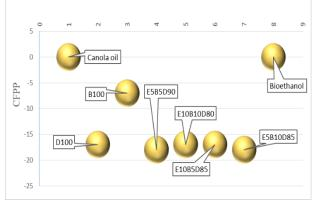


Figure 12. Cold filter plugging point values of the fuels

### 3.13. Copper rod corrosion values of the fuels

When the copper rod corrosion test values of the fuels were examined, 1a values were obtained in all fuels and they were not shown in graphics. Copper rod corrosion values were measured according to ASTM D 130 standard.

## 4. Conclusions

In this study, canola oil was transformed into Canola Oil Methyl Esters (Canola Biodiesel) by transesterification method and biodiesel was produced. Biodiesel fuel obtained from canola oil was mixed with diesel fuel with 5% and 10% bioethanol addition and by inversion with volumetric proportions, and then fuels in the form of  $D_{100}$ ,  $B_{100}$ ,  $E_5B_5D_{90}$ ,  $E_{10}B_{10}D_{80}$ ,  $E_{10}B_5D_{85}$  and  $E_5B_{10}D_{85}$  were obtained.

Fuel properties of the obtained mixtures and diesel fuel, density, water content, kinematic viscosity, pH value, flash point, color specification, calorific value, clouding, pour and freezing point tests, CFPP test and copper rod corrosion tests were performed.

As a result of this study, it was determined that the physical properties of biodiesel produced from canola oil conform to TS EN 14214 standard.

In addition, compared to diesel fuel, due to the fact that the calorific values and other properties of biodiesel and mixtures with bioethanol were close to diesel fuel, it was concluded that biodiesel produced from canola oil could be used as 100% in diesel engines blending with bioethanol and without any modification on the engine; and it was an alternative fuel to diesel fuel. When all values were investigated, it was seen that  $E_5B_5D_{90}$  fuel gives the best results.

### Acknowledgement

This study is prepared as a part of Tuğba ŞAHİN's MS Thesis. (Advisor: Dr. Fatih AYDIN)

### 5. References

1. Karagöl, E. T. and Kavaz, İ., 2017, Renewable Energy in the World and Turkey, Seta Foundation, Issue 197, Page7-32.

2. İmrağ H. 2006, The Research of the Effect of Bioethanol Usage on Engine Characteristic Values and Exhaust Emissions with Gasoline Engines, MS thesis, The Graduate School of Natural and Applied Science of

Balıkesir University, Balıkesir, pp 15-23.

3. Uyar, M., 2013, "Experimental Investigation of the Effect of Mno<sub>2</sub>, Dodecanol, Propylene, Glycol Addivites on Biodiesel Fuels Manufactured with the Tans-Esterification Method", MS thesis, The Graduate School of Natural and Applied Science of Fırat University, Elazığ, pp 1-200.

4. Aydın F. 2014, Effects of Using E-B Diesel Fuel in Single Cylinder Diesel Engine to Engine Performance, Emissions and Lubrication Oil, PhD Thesis, The Graduate School of Natural and Applied Science of Selçuk University, Konya, pp 1-16.

5. İşler, A., 2012, Safflower Oil Ethyl Ester and Life Cycle Assessment, PhD Thesis, The Graduate School of Natural and Applied Science of İstanbul Technical University, İstanbul, pp 1-2.

6. Jitputti, J., Kitiyanan, B., Rangsunvigit, P., Bunyakiat, K., Attanatho, L. and P., Jenvanitpanjakul, 2006, Transesterification of Crude Palm Kernel Oil and Crude Coconut Oil by Different Solid Catalysts, Chemical Engineering Journal, Volume 116, Issue 1, Pages 61-66.

7. Karaosmanoğlu, F., 2007, Fuel Alcohol: Present Status and Future, Biofuels and Biofuels Technologies Symposium, TMMOB Chamber of Chemical Engineers, 12-13 December 2007, pp. 123-132, Ankara.

8. Yılmaz, 2013, "Bioethanol production analysis with sugar beet, corn and wheat", MS thesis, The Graduate School of Natural and Applied Science of Bahçeşehir University İstanbul, pp 7-24.

9. Bayrakçı, A. G., 2009, An Investigation on Bioethanol Production from Different Biomass Sources, MS Thesis, The Graduate School of Natural and Applied Science of Ege University, İzmir, pp 5-6.

10. Şahin, T., 2018, Effects of Using Biodiesel and Bioethanol Mixture in Single Cylinder Diesel Engine to Engine Performance and Emissions, MS Thesis, The Graduate School of Natural and Applied Science of Necmettin Erbakan University, Konya, pp 36-38.