

Bulletin of the Mineral Research and Exploration

http://bulletin.mta.gov.tr



Utilization of pumice of Burdur region and zeolite of Bigadiç-Balıkesir region as fine aggregate in construction materials

Özge BEYCAN TATANOĞLU^a and Niyazi Uğur KOÇKAL^{b*}

ABSTRACT

^aVocational School, Construction Technology Program, Antalya Akev University, Turkey ^bDepartment of Civil Engineering, Akdeniz University, Turkey

Research Article

Zeolite, Pumice, mineralogy, Chemical composition, Bulk density, Thermal conductivity.	Volcanic originated pumice and zeolite aggregates have low density owing to their considerable porous structure. Porosity is usually correlated with insulation properties. In order to examine the effects of this lightweight aggregates on dead load of structure and insulation properties of standard construction materials, samples were produced by using pumice and zeolite at varying percentages by volume and control samples were manufactured with crushed sand. The samples were exposed
	to normal (standard) curing, hot water curing and steam curing to observe the effect of different
	curing regimes on their behavior. Bulk density and thermal conductivity tests were carried out on
	samples. Both bulk density and thermal conductivity values of the lightweight mortar samples were
	smaller than those of control sample. Besides, chemical compositions of aggregates and cement,
Received Date: 23.10.2018	analyses were also performed. Silica content of pumice and zeolite were %54,09 and %75,14 by
Accepted Date: 19.06.2019	mass respectively.

1. Introduction

Keywords:

Cement, aggregate and water are the main components of most used construction materials namely concrete and mortar which are also called cement based materials (CBM). Aggregates have the largest share of % 60-70 by volume in CBM mixtures and any of their properties such as density, porosity, strength, durability, chemical structure directly affect CBM properties. Crushed stone and sand are the common used aggregates in conventional CBM due to their abundance beside their beneficial properties. However, their density values are between 2,60-2,70 g/cm³ and with the improvements in structural engineering, high buildings have begun to be constructed and dead load were becoming more of a problem than in the past. In addition to this, the majority of the human population have started to live in the metropolitans and given birth to vertical architecture. As a result, the protection of the private area has become difficult and the sound insulation has come to the forefront. From an environmental point of view, too much energy is consumed to heat and cool the buildings, thus increasing the carbon dioxide emission (Koçkal, 2016). Recent studies have been carried out by researchers on construction materials which had low density and functional for heat and sound insulation (Patnai et al., 2015, Degrave-Lemeurs et al., 2018).

Materials used for improvement of CBM properties demonstrate considerable diversity. Zhang and Poon (2015) used lightweight expanded clay aggregate to reduce the density of CBM and furnace bottom

Citation Info: Beycan Tatanoğlu, Ö., Koçkal, N. U. 2020. Utilization of pumice of Burdur region and zeolite of Bigadiç - Balıkesir region as fine aggregate in construction materials. Bulletin of the Mineral Research and Exploration. 161, 193-202. https://doi.org/10.19111/bulletinofmre.593558

^{*} Corresponding author: Niyazi Uğur KOÇKAL, ukockal@yahoo.com

ash for producing thermal insulation properties. As far as their conclusions, lightweight expanded clay aggregate CBM containing furnace bottom ash is suitable for structural use and with the increase of furnace bottom ash thermal conductivity decreased. In terms of improving thermal properties of CBM, some researchers used waste materials such as pet and rubber pieces (Yesilata et al., 2009) and in other study was carried out to use coconut fibres in order to prevent effect of solar heat radiation (Mintorogoa et al., 2015). However, lightweight aggregates mostly possess structural properties besides insulation ones. Morover, plenty of natural or artificial lightweight aggregates for instance; pumice (Widodo et al., 2017), zeolite (Najimi et al., 2012), perlite (Şengül et al., 2011), vermiculite (Schackow et al., 2014), sintered fly ash (Kockal and Özturan, 2010; Kockal and Özturan 2011a, b; Koçkal, 2015) expanded clay (Fantilli et al., 2016) etc. were incorporated to develop CBM characteristics.

The purpose of this research is to investigate usability of volcanic originated pumice and zeolite particles as aggregate to improve bulk density and the thermal properties of mortars which are classified under CBM. Meanwhile, how different curing regimes affect these properties are also discussed.

2. Materials and Method

2.1. Materials

CEM-I 42.5 R Portland cement without any type of admixture was used as binder in the mortar mixtures, its specific gravity was 3,03 g/cm³. The meaning of notation R is for rapid setting and it obligates this characteristic to be ground ultra fine and high content of C_3S which is one of the four main compounds compared to conventional cements.

The pumice aggregate was supplied from Burdur (Ağlasun) region and zeolite aggregate was obtained from Balıkesir (Bigadiç) region. The location map of aggregate sources were given in figure 1. The physical properties of aggregates were tested according to ASTM C 128, ASTM C 29 and ASTM C 97. The results of specific gravity, water absorption, porosity, modulus of fineness, loose and rodded unit weight were given in a previous study (Beycan and Koçkal, 2017). According to TS EN 933-1 and ASTM C-136,

sieve analysis of aggregates were performed and the results are given in table 1.

It is clearly noticed that all the aggregates were smaller than 4mm. Owing to the % 80 passing value of particles through 1-mm sieve, pumice and zeolite aggregates were accepted ultra fine aggregates. Crushed sand had the coarsest particles containing %37 of total particles under 1mm. Seraj et al. (2017) performed an investigation with different particle size of pumice aggregate and remarked that reducing particle size increased the rates of cement hydration, pozzolanic reaction, and compressive strength gain, while also increasing mixture viscosity.

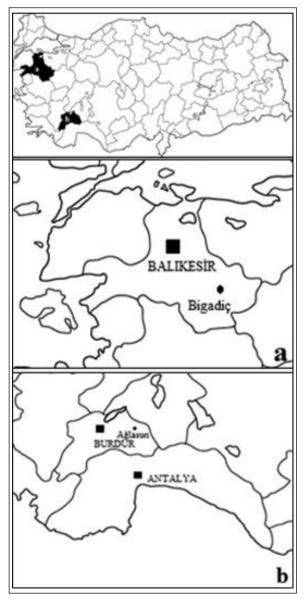


Figure 1- Location map of the aggregate sources (Bigadiç and Ağlasun).

X-ray fluorescence (XRF) analysis was performed at the Izmir High Technology Institute Material Research Center. For each component, an average of 1,5 g powder sample was prepared and the SPECTRO-IQ II device was used. X-ray fluorescence (XRF) analysis was conducted to obtain chemical composition of fine aggregates and cement which are given in table 2 with loss on ignition values. The loss on ignition measures the mass loss of volatile materials such as carbon dioxide and water but also alteration level in the materials under high temperature exposure. The major oxides of pumice aggregate were SiO₂ and Al₂O₂ with the percentage of 54,09%, 21,68 by weight respectively. The major oxides measured in the zeolite aggregate were the same as those of the pumice aggregate. But the percentages were different and in order of 75,14% and 14,71. Both fine aggregates had high SiO₂ content. There are several studies in which minerals with high SiO₂ content, if they are ground as fine as cement, they can be used as cement replacement materials (Chen et al., 2017). On the other hand the major oxide of crushed sand was CaO with the percentage of 54,01%. When evaluated L.O.I. value of samples, it was seen that zeolite and crushed sand had higher values within the group. The reasons of high L.O.I. values in zeolite and crushed sand could be explained as follows: Zeolites were chemically known as aqueous alumina silicates. Coombs et al. (1997) stated that zeolites had a large number of water molecules attached to the clinoptilolite mineral. At high temperatures, the attached water evaporated and therefore the L.O.I value of zeolite was high. Crushed sand was a calcium carbonate (CaCO₂) originated aggregate and under high temperature exposure, $CaCO_3$ decomposed into CaO and CO₂. As a result of CO₂ output, L.O.I. value was high (Topçu and Demir, 2007).

The mineral phases of fine aggregates were detected with the help of X-ray diffraction method (XRD), which is based on the principle of breaking X-rays in a characteristic order, depending on the specific atomic sequences of each crystal phase. XRD analysis results are exhibited on figure 2 and 3. (Si_{29,04}Al_{6,96}O_{96,40}Na_{1,92}Ca_{1,57}Ba_{0,32}K_{0,56}Mg_{0,72}) chemical formulated clinoptilolite was the common mineral phase appeared in zeolite, quartz (Si₃O₆) and orthoclase (Si₁₂Al₄K₄O₃₂) were encountered rarely.

Clinoptilolite had microporous structure and high surface area. The basic units of the crystal structure of clinoptilolite, SO_4 and AlO_4 tetrahedrals, combined to form a secondary structure and it is illustrated in figure 4. The secondary structure united with different combinations and created a porous and channeled form. These channels and porosities constituted a significant surface area by providing void volume of 30% - 35% (Ersoy, 2000).

Major phase crystalline of pumice was feldspar $(Si_{9,04}Al_{6,96}Sr_{3,36}Na_{0,12}O_{32})$ and another mineral was coesite $(Si_{16}O_{32})$ identified in structure. Feldspar is a monoclinic crystal. Feldspars are the most common mineral in the rocks and compose nearly 60% of the earth's crust (Xu et al., 2017). When the previous studies were examined, it was seen in figure 5, the main mineral phase was feldspar in the petrographic analyzes performed on pumice (Döyen and Aksoy, 2013).

Table 1- Sieve a	nalysis of aggregates.
------------------	------------------------

e/e	Aperture Size (mm)	4	2	1	0,5	0,25	0,125	0,063
lativ 1g(%	Pumice	100	91	76	63	44	26	13
umul assin	Zeolite	100	100	77	53	27	8	1
Ū Å	Crushed Sand	100	62	37	25	15	9	4

Table 2- Chemical composition of constituents (by weight%).

Constituents	Na ₂ O	MgO	Al ₂ O ₃	SiO ₂	SO3	K ₂ O	CaO	Fe ₂ O ₃	L.O.I.ª	T.A.M.O. ^b
Cement	0,1	1,77	4,28	19,28	2,95	0,58	61,36	2,65	4,01	80,64
Р	8,23	1,89	21,68	54,09	0,18	6,10	4,03	2,48	3,55	75,77
Ζ	<0,11	1,22	14,71	75,14	0,01	2,80	4,21	1,28	10,94	89,85
CS	0,08	1,02	0,64	3,94	-	-	54,01	0,11	40,81	54,01

^a Loss on ignition

^b Total amount of major oxide

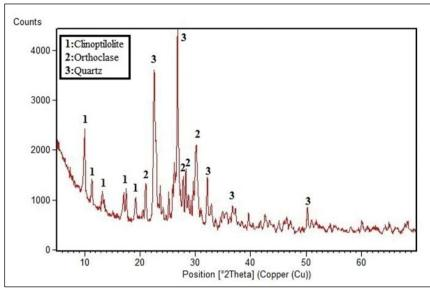


Figure 2- XRD patterns of zeolite.

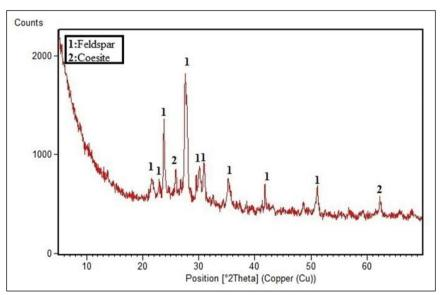


Figure 3- XRD patterns of pumice.

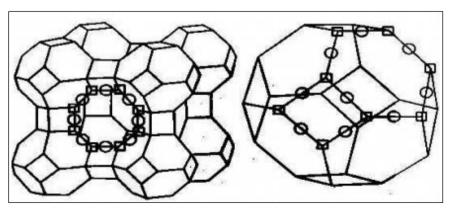


Figure 4- Connecting zeolite to tetrahedral (Akay et al., 2018 figure 1).




Figure 5- Feldspar mineral in pumice sample (gray) (Döyen and Aksoy, 2013).

Bilgin and Kantarcı (2018) investigated the technologic properties of zeolite formations in Balıkesir Bigadiç region. Three different zeolite samples were examined and in XRD analyzes the main mineral phase was found to be clinoptilolite. However, in petrographic analysis, quartz minerals were more visible (Figure 6).



Figure 6- Quartz mineral in zeolite sample (Bilgin and Kantarcı, 2018).

Zeolite and pumice aggregates were used with five different replacement ratios by volume in mortars (Table 3). With the guidance of trial mixes, the pumice aggregate was put into mixtures in saturated surface dry condition for proper workability. The zeolite aggregate was in air dry condition before mixing and additional water for absorption was introduced into the mixture. Water-cement ratio was selected as 0.6, so that the cement paste could surround the aggregate surface and maintain sufficient workability. The cement content was kept constant as 300 kg/m³ in all mixtures.

Mortars were placed into the 40x40x160mm prismatic steel molds, after demoulding at 24h, the samples were exposed to three different curing regimes; normal curing (NC), hot water curing (HC) and steam curing (SC). NC samples were maintained in a lime saturated water tank to cure at $20 \pm 2^{\circ}C$ for 7 days, HC samples were immersed $60^{\circ}C$ in lime saturated water for 2 days and at the end of that exposure then placed into NC tank in until 7th day, SC samples were stored in steam curing cabinet at 90% relative humidity (RH) and 50^{\circ}C for 7 days.

Table	3-	Mix	design	ratios	of mortars.
ruore	2	14111	acoign	iunos	or mortano.

Design	Replacement Ratio by Volume (%)						
Code	Zeolite	Pumice	Sand				
А	70	30	-				
В	60	40	-				
С	50	50	-				
D	40	60	-				
Е	30	70	-				
CS	_	_	100				

2.2. Experimental Methods

The unit weight test on fresh mortars was performed as follows: The fresh mortar was poured into container in two stages and in every stage it was rodded 25 times with a steel bar. After that, the container was weighed and achieved the result by dividing this weight to the volume.

The workability of mortars were measured with ASTM C230 flow-table test (Figure 7). The mortar was placed into special cone specified in the standard. Afterwards the cone was raised upward slowly and the arm was rotated for certain times to spread the mortar on the table. The flow diameter was obtained by measuring the diameter from both x and y axis and taking the average of them.

The bulk density values were obtained by testing 40x40x160 mm prism samples according to ASTM C 642 (Figure 8). Oven dry (OD) bulk density and saturated surface dry (SSD) bulk density were calculated below:

$$OD = W1/(W2-W3)$$
 (1)



Figure 7- The workability test aparatus.



Figure 8- The test set up for determination of bulk density.

$$SSD = W1/(W1 - W3)$$
 (2)

W1 is the mass of oven-dried sample in air (g), W2 is the mass of surface-dry sample in air (g) and W3 is the mass of surface-dry sample in water (g) (Koçkal, 2016).

Thermal conductivity values of mortars were determined by the guarded hot plate method ASTM C 177. The side surfaces of the samples were covered with glass wool to prevent heat scattering. In this experiment, thermographic camera was used to monitor the temperature difference of thermally insulated sample surfaces until a constant temperature value has been reached (Figure 9).




Figure 9- Thermographic camera image of mortars with different lightweight aggregate combinations.

The thermal conductivities of the samples were calculated relatively according to the control sample herein below:

$$RTC = ((HST-CCS)x100)/CM$$
(3)

RTC is the relative thermal conductivity (%), HST is the hot side temperature and kept constant at 100°C, CCS is the constant temperature of the steam cured control sample top surface temperature (°C). CM is the constant temperature top surface of lightweight mortar sample (°C).

3. Results and Discussion

The flow-table test results and unit weight values are given in table 4. With the increase of pumice aggregate ratio, unit weight values increased smilarly, in contrast to flow diameter. However, compared to the control sample all lightweight mortar samples had lower unit weight and better workability. Gündüz and Uğur (2005) reported that using fine and coarse pumice aggregate reduced the unit weight of conventional CBM and in addition to this, the elasticity modulus was decreased in contrast to the capability of energy absorbsion namely toughness.

On the other hand, the reason of better workability with increasing zeolite volume was attributed to mixing procedure. The zeolite aggregates absorbed water was added into the mixing water and this fact directly affected fresh properties of mortars. Besides, some researchers indicated that in some cases, incorporation of zeolite reduced fresh properties of CBM such as the value of flow table test and V box test. The results of workability properties of CBM including natural zeolite, carried out by Ramezanianpour et al. (2015) and they showed that use of natural zeolite increased water demand of CBM. Ranjbar et al. (2013) investigated the effect of using zeolite as a replacement material with cement on fresh properties of self compacted CBM. According to the experimental results, zeolite which was ground as fine as cement, impact workability negatively.

Table 4- Physical properties of fresh mortars.

Mix	Unit Weight (g/dm ³)	Flow Diameter (cm)
А	1765	>25
В	1814	15,75
С	1817	14,4
D	1843,7	14,35
Е	1866,5	14,26
CS	2421,9	12,4

SSD bulk density and OD bulk density values are shown in figure 10 and 11. SSD bulk densities of lightweight mortars were varying from 1,755 to 1,879. Morover, the positive effect of lightweight aggregates is perfectly seen with OD bulk density values between

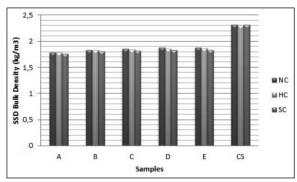


Figure 10- SSD bulk density values.

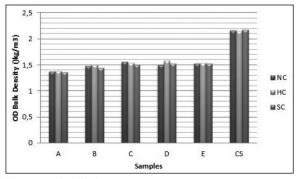


Figure 11- OD bulk density values.

1,358 and 1,575 when compared with the value of control sample which is 2,177. SCA mortar had the lowest SSD and OD bulk density. Actually, the samples produced with same aggregate combination ratio, generally had the lowest both SSD and OD bulk density when they were cured in steam curing. Ba et al. (2011) carried out a study on the development of voids and pore characteristic of samples exposed to steam curing for different durations. According to the mercury intrusion porosimetry method, coarse porosity increased with duration of initial steam curing.

Owing to increasing pumice aggregate volume in mortar samples, bulk densities increased. Hot water curing regime especially affected OD bulk density of in a positive manner. Arel (2016) remarked that hot-water curing regime affects compressive strength initialy more pronounced than steam and standard curing regimes. It can be deduced from this explanation that hot water curing regime contributes to the formation of absolute structure. Another parallel research was published by Koçkal et al. (2018). They noticed that the mechanical properties of mortars such as flexural and compressive strength were increased with the increase of OD bulk densities of mortars.

Relative thermal conductivity test results are illustrated in figure 12. Because of the thermal conductivity increases in accordance with the amount of moisture (Young, 1988), before the experiments, the samples were kept in 90 °C heated oven for 24h to evaporate pore water. OD bulk density values were in a correlative relationship with the relative thermal conductivity values of the samples. SCA sample with the smallest OD bulk density had the lowest relative thermal conductivity value.

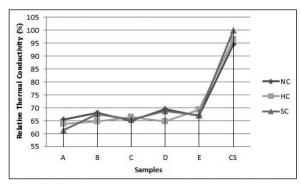


Figure 12- Development of relative thermal conductivity of mortars subjected to different curing conditions.

The lowest and the highest relative thermal conductivity values were 61,30% and 69,55% respectively. It can be seen that the aggregate type had an influence on thermal properties of mortars and pumice aggregate concentration was directly proportional to the relative thermal conductivity of mortars (Zhu et al., 2015). Even though, among lightweight mortars, the relative thermal conductivity increased with the incremental ratio of pumice, the thermal properties were better than the control mortars. The study was arranged by Amel et al. (2017) supporting that fact. The researchers prepared CBM samples with dune sand and pumice aggregate. The heat transfer and bulk density values of CBM samples were decreased with increasing rate of pumice aggregate.

The samples including high volume of zeolite aggregate, had lower relative thermal conductivity. Porosity is generally correlated with thermal conductivity. Nagrockiene and Girskas (2016) examined the properties of CBM modified with natural zeolite addition and it is stated that natural zeolite increased the closed porosity.

4. Conclusions

Following conclusions can be drawn from the experimental study:

- Volcanic originated lightweight aggregates can be preferred in special applications to produce building materials with special qualities.
- Utilisation of pumice and zeolite as fine aggregate resulted benefits in fresh properties of mortars. According to the value of flow table test, workability of lightweight mortars were improved resulting in reduction of labor demand and costs.
- Both OD and SSD bulk density of the lightweight mortar samples were smaller than those of control sample. Thus, zeolite and pumice aggregate can be used as an alternative construction material to reduce the self weight of structures.
- There was a corelation between OD bulk density and relative thermal conductivity values. SCA sample with the smallest OD bulk density had the lowest relative thermal conductivity value.

• The relative thermal conductivity values of lightweight mortars were approximately 40% smaller than those of the control sample. On the other hand, there wasn't any proof about the significant effect of different curing regimes on the relative thermal conductivity.

Acknowledgments

This research was supported by Scientific Research Projects Coordination Unit of Akdeniz University by the project number of 1278.

References

- Akay, O.E., Gizlenci, Ö.S., Sönmez, K. 2018. Bir kurutma sisteminde kullanılan zeolit kurutma yatağının adsorpsiyon performansının deneysel olarak incelenmesi. KSÜ Mühendislik Bilimleri Dergisi 21(1):100-106.
- Amel, C.L., Kadri, E., Sebaibi, Y., Soualhi, H. 2017. Dune sand and pumice impact on mechanical and thermal lightweight concrete properties. Construction and Building Materials 133: 209– 218.
- Arel, H.S. 2016. Effects of curing type, silica fume fineness, and fiber length on the mechanical properties and impact resistance of UHPFRC. Results in Physics 6: 664-674.
- ASTM C 177, Standard Method for Steady-State Heat Flux Measurements and Thermal Transmission Properties by Means of the Guarded Hot Plate Apparatus, American Society for Testing and Materials, Annual Book, West Conshohocken, PA, 2004.
- ASTM C 642, Standard test method for density, absorption, and voids in hardened concrete, American Society for Testing and Materials, Annual Book, Pennsylvania, USA, 2013.
- ASTM C128-15, Standard Test Method for Relative Density (Specific Gravity) and Absorption of Fine Aggregate, ASTM International, West Conshohocken, PA, 2015.
- ASTM C136 / C136M-14, Standard Test Method for Sieve Analysis of Fine and Coarse Aggregates, ASTM International, West Conshohocken, PA, 2014.
- ASTM C230, Standard Specification for Flow Table for Use in Tests of Hydraulic Cement, ASTM International, West Conshohocken, PA, 2014.
- ASTM C29 / C29M-17a, Standard Test Method for Bulk Density ("Unit Weight") and Voids in Aggregate, ASTM International, West Conshohocken, PA, 2017.

- ASTM C97 / C97M-18, Standard Test Methods for Absorption and Bulk Specific Gravity of Dimension Stone, ASTM International, West Conshohocken, PA, 2018.
- Ba, M., Qian, C., Guo, X., Han, X. 2011. Effects of steam curing on strength and porous structure of concrete with low water/binder ratio. Construction and Building Materials 25: 123–128.
- Beycan, O., Koçkal, N.U. 2017. Properties of mortars with ultrafine aggregates. International Journal of Advances in Mechanical and Civil Engineering 4: 64-67.
- Bilgin, Ö., Kantarcı, S. 2018. Bigadiç (Balıkesir, Türkiye) Civarında Gözlenen Höylandit/Klinoptilolit Zeolit Oluşumlarının Teknolojik Özelliklerinin İncelenmesi. Journal of Balıkesir University Institute of Science and Technology 20(1):589-601.
- Chen, J.J., Li, L.G., Ng, P.L., Kwan, A.K.H. 2017.Effects of superfine zeolite on strength, flowability and cohesiveness of cementitious paste. Cement and Concrete Composites 83: 101-110.
- Coombs, D.S., Alberti, A., Armbruster, T., Artioli, G., Colella, C., Galli, E., Grice, C. D., Liebau, F., Minato, H., Nickel, E.H., Passaglia, E., Peacor, D.R., Quartieri, S., Rinaldi, R., Ross, M., Sheppard, R.A., Tillmans, E., Vezzalini, G. 1997. Recommended nomenclature for zeolite minerals: Report of the subcommittee on zeolites of the international mineralogical association, commission on new minerals and mineral names. The Canadian Mineralogist 35:1571-1606.
- Degrave-Lemeurs, M., Glé, P., Hellouin de Menibus, A. 2018. Acoustical properties of hemp concretes for buildings thermal insulation: Application to clay and lime binders. Construction and Building Materials 160: 462–474.
- Döyen, A., Aksoy, E. 2013. Isparta ve Gelincik Pomza Yataklarının Jeolojisi ve Beton Yapımına Uygunluğunun Araştırılması. Selcuk University Journal of Engineering, Science and Technology 28:25-34.
- Ersoy, B. 2000. Clinoptilolite (Natural zeolite): properties, use and the importance of Turkey. Afyon Kocatepe University Journal of Sicience 2(1):41-52. (In Turkish, with English summary.)
- Fantilli, A.B., Chiaia, B., Gorino, A. 2016. Ecological and mechanical assessment of lightweight fiberreinforced concrete made with rubber or expanded clay aggregates. Construction and Building Materials 127: 692–701.

- Gündüz, L., Uğur, I. 2005. The effects of different fine and coarse pumice aggregate/cement ratios on the structural concrete properties without using any admixtures. Cement and Concrete Research 35: 1859 – 1864.
- Koçkal, N.U. 2015. Optimizing production parameters of ceramic tiles incorporating fly ash using response surface methodology. Ceramics International 41: 14529-14536.
- Koçkal, N.U. 2016. Investigation about the effect of different fine aggregates on physical, mechanical and thermal properties of mortars. Construction and Building Materials 124: 816-825.
- Koçkal, N.U., Özturan, T. 2010. Effects of lightweight fly ash aggregate properties on the behavior of lightweight concretes. Journal of Hazardous Materials 179: 954–965.
- Koçkal, N.U., Özturan, T. 2011a. Characteristics of lightweight fly ash aggregates produced with different binders and heat treatments. Cement and Concrete Composites 33: 61-67.
- Koçkal, N.U., Özturan, T. 2011b. Optimization of properties of fly ash aggregates for high-strength lightweight concrete production. Materials and Design 32: 3586-3593.
- Koçkal, N.U., Beycan, O., Gülmez, N. 2018. Effect of binder type and content on physical and mechanical properties of geopolymer. Sådhanå 43:49.
- Mintorogoa, D.S., Widigdoa, W.K., Juniwatia, A. 2015. Application of coconut fibres as outer ecoinsulation to control solar heat radiation on horizontal concrete slab rooftop. Procedia Engineering 125: 765 – 772.
- Nagrockiene, D., Girskas, G. 2016. Research into the properties of concrete modified with natural zeolite addition. Construction and Building Materials, 113: 964–969.
- Najimi, M., Sobhani, J., Ahmadi, B., Shekarchi, M. 2012. An experimental study on durability properties of concrete containing zeolite as a highly reactive natural pozzolan. Construction and Building Materials 35:1023–1033.
- Patnai, A., Myubu, M., Muniyasamy, S., Botha, A., Anandijwala, R.D. 2015. Thermal and sound insulation materials from waste wool and recycled polyester fibers and their biodegradation studies. Energy and Buildings 92: 161-169.
- Ramezanianpour, A.A., Mousavi, R., Kalhori, M., Sobhani, J., Najimi, M. 2015. Micro and macro level properties of natural zeolite contained concretes. Construction and Building Materials 101: 347– 358.

- Ranjbar, M.M., Madandoust, R., Mousavi, S.Y., Yosef, S. 2013. Effects of natural zeolite on the fresh and hardened properties of self-compacted concrete. Construction and Building Materials 47: 806–813.
- Schackow, A., Effting, C., Folgueras, M.V., Güths, S., Mendes, G.A. 2014. Mechanical and thermal properties of lightweight concretes with vermiculite and EPS using air-entraining agent. Construction and Building Materials 57: 190–197.
- Şengül, O., Azizi, S., Karaosmanoğlu, F., Taşdemir, M.A. 2011. Effect of expanded perlite on the mechanical properties and thermal conductivity of lightweight concrete. Energy and Buildings 43: 671–676.
- Seraj, S., Cano, R., Ferron, R.D., Juenger, M.C.G. 2017. The role of particle size on the performance of pumice as a supplementary cementitious material. Cement and Concrete Composites 80: 135-142.
- Topçu, İ.B., Demir, A. 2007. Research of fire and high temperature effects on concretes produced with waste crushed tile. ICSW 2007, The Twenty-Second International Congerence on Solid Waste Technolgy and Management, Philadelphia,USA.
- TS EN 933-1 Tests for geometrical properties of aggregates -Part 1: Determination of particle size distribution - Sieving method, Turkish Standarts 2012.

- Widodo, S., Ma'arif, F., Gan, B.S. 2017. Thermal condactivity and compressive strength of lightweight mortar utilizing pumice breccia as fine aggregate. Procedia Engineering, 471: 768-773.
- Xu, L., Tian, J., Wu, H., Deng, W., Yang, Y., Sun, W., Gao, Z., Hu, Y. 2017. New insights into the oleate flotation response of feldspar particles of different sizes: Anisotropic adsorption model. Journal of Colloid and Interface Science 505: 500–508.
- Yeşilata, B., Işıker, Y., Turgut, P. 2009.Thermal insulation enhancement in concretes by adding waste PET and rubber pieces. Construction and Building Materials 23: 1878–1882.
- Young, J.F. 1988. A review of the pore structure of the cement paste and concrete and its influence on permeability, American Concrete Institute, Detroit pp. 1-18.
- Zhang, B., Poon, C.S. 2015. Use of Furnace Bottom Ash for producing lightweight aggregate concrete with thermal insulation properties. Journal of Cleaner Production 99: 94-100.
- Zhu, L., Dai, J., Bai, G., Zhang, F. 2015. Study on thermal properties of recycled aggregate concrete and recycled concrete blocks. Construction and Building Materials 94: 620–628.