



# Environmental Research & Technology



http://dergipark.gov.tr/ert

## RESEARCH ARTICLE

Solid waste management in non-State armed group-controlled areas of Syria case study -**Iisr-Ash-Shugur-district** 

Abdullah Saghir<sup>1</sup>



 $^{\rm 1}$  Syrian engineers for construction and development, Gaziantep, TURKIYE

#### **ABSTRACT**

The purpose of this study (technical assessment) is to understand the effect of the Syrian crisis on the solid waste management (SWM) sector in Non-State Armed Group (NSAG) controlled areas and define the worst communities located in Jisr-Ash-Shugur-district (JASD)/Idleb governorate of Syria. The assessment showed that: SWM sector, in general, is not supported by Non-governmental organizations (NGOs). The number of communities of JASD is ninetynine about 262,246 persons (113382 Internally Displaced Persons (IDPs),147,449 resident population, 1,415 returnees, and population) live in it, all these local councils are not received or supported by SW equipment, tools, and machines. About seventy communities out of ninety-nine communities (92.195 persons of 262.246 persons) of IASD does not have dedicated works for solid waste collection, and Eighty 80 communities (120,237 persons of 262,246 persons) do not have SW containers, and 67 communities (77,195 persons of 262,246 do not have solid waste tractors with a trails are necessary for SWM. the average, maximum and minimum of SW production per capita at JASD communities (0.21; 0.79; 0.02) kg day 1. All the landfills of JASD are not sanitary and could be considered a randomly dumps.

**Keywords:** Jisr-Ash-Shugur, solid waste, the Syrian crisis

# INTRODUCTION

Waste management accordingly from concept and practices that are used in different countries there are differences, particularly between developed and developing countries [1]. Solid wastes are any nonliquid wastes that arise from human and animal activities and are discarded as useless or unwanted [2]. Currently, several countries have realized that the way they manage their solid wastes does not satisfy the objectives of sustainable development throughout the world [3,4]. There have been lots of solid waste materials disposed into the environment more especially in the developing countries where solid waste management has been a huge problem. [5]. Environmental pollution has affected the human world since early times and is still growing due to excessive growth in developing countries. Municipal solid waste (MSW) normally is a product of human activities [6]. Also, MSW is usually considered as the waste that is generated from human settlements, small industries,

commercial and municipal activities [7] the general sources of MSW are showed in Table1.

Though solid waste management (SWM) is one of the mandatory functions for improvement of urban lifestyle [8], an integrated SWM is one of the major challenges for sustainable development [9].

In developing countries such as Syria open randomly dumpsites are common, because of the low budget for waste disposal. It also could be a serious threat to groundwater resources and soil, the contamination of soil by heavy metal can cause adverse effects on human health, animals and soil productivity [10]. The crisis in Syria continues to have a profound impact on people across the country. Countless civilians have been killed and injured as a direct result of hostilities, with 45 percent of the injured expected to sustain a permanent impairment. [11]. SWM systems in Syria are overstrained with the high influx of internally displaced persons (IDPs) destruction and/or damages of basic infrastructure [12,13], and the equipment and heavy machinery normally used for SWM are often looted, destroyed, and not functioning due to the need of new spare parts and maintenance. This contributes to large amounts of garbage piled up in the streets, deteriorating the environmental and health situation and further exacerbating difficult living conditions [13].

At NSAG controlled areas of Syria, the local councils which are considered a local authority, these local councils always face difficulties during their work due to lack of the fund, and the main resource of their fund is a grant from local and international NGOs especially which have registration in Turkey, SWM services are primarily provided by local authorities in most parts of Syria and usually provide a basic level of service.

Before the start of conflict in Syria in 2011, nearly 80% of population in Syria were served by well-developed, state-owned, centrally-managed SWM which related to ministry of local administration and environment, the municipality of each village, town, and city is responsible for SWM, The solid waste collection (SWC) method were assessed in 2018 by the collaborative effort of the Whole of Syria coordination team, water, sanitation and hygiene (WASH) partners, From Syria, Turkey, Jordan, Iraq and Lebanon Humanitarian Hubs [13], Table 2 showed collection methods and its percentage for JASD subdistrict [13].

Table 1. The general sources of MSW [7]

Source	Activities, typical amenities, or locations where wastes are generated	Types of SW
Residential	Single-family and multi-family home, low, medium, and high-rise apartments, etc.	Food wastes, rubbish, paper waste, ashes, special wastes.
Commercial and institutional	Warehouses, restaurants, markets, office buildings, hotels, shopping malls, schools, print shops, auto repair shops, medical facilities and institutions, prisons.	Food wastes, rubbish, ashes, demolition and construction wastes, special wastes, occasionally hazardous wastes.
Open areas	Streets, alleys, parks, vacant lots, playgrounds, beaches, highways, recreational areas, marriage halls, etc.	Street sweepings, roadside litter, rubbish, and other special wastes.
Treatment plant sites	Water, sewage and industrial wastewater treatment processes.	Treatment plant sludges.

Table 2. Solid waste collection methods and its percentage of JASD subdistrict

Subdistrict	Solid waste disposed of a household to a dumping location station	Solid waste left in public areas	Public solid waste collection free	Private garbage collection paid	Garbage buried or burned
Jisr-Ash-Shugur	34.04%	6.38%	3.19%	55.32%	6.38%
Badama	1.05%	10.53%	48.42%	40.00%	0.00%
Darkosh	29.47%	29.47%	9.47%	58.95%	3.16%
Janudiyeh	2.11%	1.05%	20.00%	76.84%	1.05%

The author hopes from this research to give a deep understanding about the situation of SWM in the NSAG controlled areas of Syria, these areas suffer from the lack of financial resources to conduct a good SWM, the goals of this research are:

- 1-Determine the amount of the solid waste generated in the NSAG controlled areas of Syria, case study "JASD which located in Idleb governorate.
- 2-Determine the quantity and the volume of MSW of some communities of JASD Determine the urgent needs for SWM of JASD.
- 3-Get a deep understanding of SWM of Non-State Armed Group (NSAG) controlled areas of Syria.
- 4-Determine the needs of solid waste management of the communities of JASD.
- 5-Give technical information for the donors and None government organization (NGO) to do a good response in JASD.

#### 2. METHODS


This research focuses on JASD which located at Idleb governorate of Syria as showed in Fig 1, which is located in NSAG-controlled areas since the end of 2012. the total number of populations is about 262,246 persons (113,382 Internally Displaced Persons (IDPs), 147,449 resident population, 1,415 returnees, and population) as showed in Table 3 [15], According to Assistance Coordination Unit (ACU) reports [16]: during 2018 the number of Cutaneous leishmaniases registered cases of Darkosh subdistrict is: 1,062, Janudiyeh subdistrict is: 771, Jisr-Ash-Shugur subdistrict is: 453, and Badama subdistrict is:100, which is considered so risk and related to the bad solid waste management of JASD.

Syrian Engineers for Construction and Development (SECD) organization, which located in Turkey and work inside Turkey and Syria, conducted a WASH response for IDPs in the north of Syria funded by United Nations Office for the Coordination of Humanitarian Affairs (OCHA)/Syria Cross Border Humanitarian Fund (SCHF) as showed in the Fig 2.



location (green color)

During this response, SECD team conducted a deep technical assessment for solid waste services sector at the communities of JASD using questioners, and physical measures in the field about ten engineers worked in this assessment and SECD staff visited ninety-nine communities located at JASD. The assessment is a consideration as an integral part to the assessment which was conducted by the author and ten technical engineers from SECD team in addition to thirty-nine local councils of the targeted area are involved in the study.



Subdistrict	Community	Res pop	Returnees	IDPs	Populatio
	Upper Sheikh Sindyan	90	0	0	90
	Msheirfeh (Jisr-Ash-Shugur)	676	21	234	931
	Sali	997	49	353	1399
	Maalaqa - Bishlamon	2218	15	501	2734
	Balmis	3105	0	603	3708
	Salhiyeh (Jisr-Ash-Shugur)	201	0	13	214
	Bsheiriyeh - Bello	3469	0	923	4392
	Um Rish	2152	0	198	2350
	Bteibat	120	0	39	159
	Mintar (Jisr-Ash-Shugur)	584	0	56	640
	Upper Shghur	1225	32	1495	2752
	Eshtabraq	58	0	159	217
	Jisr-Ash-Shugur	14518	224	3454	18196
	Bzeit	1058	72	47	1177
	Bkafla	305	0	115	420
	Ein Elhamra	1346	25	948	2319
	Ghassaniyeh (Jisr-Ash-Shugur)	0	0	965	965
	Ein Elsoda (Jisr-Ash-Shugur)	1003	13	1251	2267
	Kafir (Jisr-Ash-Shugur)	1531	98	0	1629
isr-Ash-Shugur	Qaysiyeh	1424	15	231	1670
C	Alyeh (Jisr-Ash-Shugur)	0	0	214	214

	857 (3711 7				
	Jannet Elqora	530	64	439	1033
	Ghanya	196	40	0	236
	Sokkariyeh (Jisr-Ash-Shugur)	1208	0	332	1540
	Sabileh	193	0	130	323
	Western Marj Akhdar	8866	0	718	9584
	Um Elgar	13	15	0	28
	Dgali	879	0	135	1014
	Eastern Marj Akhdar	3814	0	1942	5756
	Tal Awar	723	42	57	822
	Tal Hamki	172	0	28	200
	Frikeh (Jisr-Ash-Shugur)	1540	31	346	1917
	Watba	619	0	33	652
	Marj Elzohur	573	0	86	659
	Kniset Nakhleh	1727	0	673	2400
	Al Areen - Kastanah Fawqan	720	0	192	912
	Jeb Alsafa	526	0	52	578
	Qulaia	344	0	0	344
	Qirmida	308	0	24	332
	Muntar Tahtani	266	0	23	289
	Al Karnaza	222	0	39	261
	Frikka al Abeed	241	5	6	252
	Arzaghan Fawqani	720	0	91	811
	Ziyadiyeh (Jisr-Ash-Shugur)	1073	241	59	1373
	Baksariya	1265	405	1000	2670
	Yunesiyeh	25	0	0	25
	Badama	2845	0	655	3500
	Armala	955	0	1653	2608
	Hanbushiyeh	1840	0	3338	5178
Badama	Ein El-Bayda (Badama)	638	0	2888	3526
Dauama	Kherbet Eljoz	2058	0	21534	23592
	Shaturiyeh	1000	0	900	1900
	Najiyeh	1000	0	50	1050
	Ramliyeh	618	0	570	1188
	Maraand	460	0	130	590
	Zoainieh	618	0	515	1133
	Safiyat	65	0	30	95
	Sawadiya - Nabhan	1960	0	115	2075
	Turin	215	0	15	230
	Zarzur (Darkosh)	5458	0	2627	8085
Darkosh	Ghazala - Mgheidleh	1350	0	369	1719
	Jamiliya (Darkosh)	0	0	988	988
	Ramadiyeh (Darkosh)	785	0	145	930
	Mazuleh	1823	0	678	2501
	Matleh - Batlaya	721	0	26	747
	Amud (Darkosh)	1493	0	444	1937

	Al Marjeh	378	0	30	408
	Hamama - Kafr Debbin	8285	0	3475	11760
	Athar	693	0	165	858
	Jdidet Eljisr	183	0	2045	2228
	Tiba - Katrin	0	0	65	65
	Foz - Zuf	698	0	9522	10220
,,.	Nasra (Janudiyeh)	0	0	1035	1035
Janudiyeh	Mudiah - Luxin	153	0	605	758
	Qanniyeh (Janudiyeh)	244	0	1920	2164
	Maland	2658	0	2250	4908
	Qaderiyeh - Qayqun	2303	0	1180	3483
	Hassaniyeh - Hatya	987	8	2694	3689
	Yaqubiyeh	100	0	2640	2740
	Janudiyeh	8718	0	6268	14986
	Haj Nayef	1545	0	483	2028
	Al-Hafriya	1035	0	218	1253
	Al Hamia	621	0	69	690
	Alfauri	583	0	25	608
	Magharet Jamous	140	0	31	171
	Alshamra	275	0	83	358
	Almilk	223	0	0	223
	Kharab Sultan	396	0	39	435
	Kharab Amer	625	0	80	705
	Kharab Khalil (Darkosh)	365	0	101	466
	Mreimin (Darkosh)	2425	0	3141	5566
	Zanbaqi (co)	783	0	3843	4626
	Darkosh	17811	0	7325	25136
	Sheikh Issa Elashury	1058	0	251	1309
	Zahraa - Kherbet Amud	1273	0	1067	2340
	Dorriyeh	533	0	5205	5738
	Andnaniyeh - Farjein	1192	0	729	1921
	Thahr	1383	0	655	2038

The SW system of JASD as all other subdistricts of Syria consists of the following parts: SWC

- 1- SW container.
- 2- Tractors with a trailer for solid waste collection (SWC).
- 3- SW compactor which is used only in big cities.
- 4- Randomly open dump for final disposal of SW.

All communities of JASD use tractor with a trailer for SWC and also only two communities use Solid waste compactor in addition to the tractors with trailers.

# 3. RESULTS AND DISCUSSION

The technical and need assessments were conducted by the author and SECD team during March and July and August of 2019 for SW system for all the communities which located in JASD. The results of the assessment are shown in Tables 4-7, and Table 8, these tables are so useful to determine the solid waste management needs in each community , the Table 4 and Table5 showed the availability of instruments and machines of SWM of the communities of JASD, such as: Number of SWM workers, number of tractor with a trail, number of garbage tank and Number of garbage compactor, the Availability of support for SWM ,and equipment and stationaries, these values are so

important and can give the evidence about SWM ,An example of the community do not have a solid waste workers the value is 0, and if the local council do not have tractor with a trail to collect SM the value is 0, and this is an evidence that the solid waste managment is so bad and the local council need a tractor with a trail, Also the Table 6 showed SWC methods of the communities of JASD, which give in evidence about the SWM situation, if the greater value of %SW amount left

in public areas without collection, the worse the situation, on other hand, if the greater value of %SW collection free by the local council , the better the situation. also, the Table 7 showed the solid waste collection frequency (SWCF) the which give the evidence about the SWM situation, if the greater value of SWCF, the better the situation, and the random method is considered the worst situation.

Table 4. The availability of instruments and machines of SWM of the communities of JASD

Sub-district	Community	Number of SWM workers	Number of tractors with trails	Number of garbage tank	Number of Garbag compactor
	Upper Sheikh Sindyan	0	0	0	0
	Msheirfeh (Jisr-Ash- Shugur)	0	0	0	0
	Sali	0	0	0	0
	Maalaqa - Bishlamon	4	1	82	0
	Balmis	0	0	0	0
	Salhiyeh (Jisr-Ash- Shugur)	0	0	0	0
	Bsheiriyeh - Bello	3	1	20	0
	Um Rish	0	0	0	0
	Bteibat	0	0	0	0
	Mintar (Jisr-Ash- Shugur)	0	0	0	0
	Upper Shghur	0	0	0	0
	Eshtabraq	0	0	0	0
	Jisr-Ash-Shugur	12	1	380	0
	Bzeit	0			
	Bkafla	0	0	0	0
sr-Ash-Shugur)	Ein Elhamra	0	0	0	0
3 7	Ghassaniyeh (Jisr-Ash- Shugur)	0	0	0	0
	Ein Elsoda (Jisr-Ash- Shugur)	0	0	0	0
	Kafir (Jisr-Ash-Shugur)	6	1	100	
	Qaysiyeh	3	1	0	0
	Alyeh (Jisr-Ash- Shugur)	0	0	0	0
	Jannet Elqora	0	0	0	0
	Ghanya	0	0	0	0
	Sokkariyeh (Jisr-Ash- Shugur)	0	0	0	0
	Sabileh	0	0	0	0
	Western Marj Akhdar	4	1	0	0
	Um Elgar	0	0	0	0
	Dgali	0	0	0	0
	Eastern Marj Akhdar	0	0	0	0
	Tal Awar	0	0	0	0
	Tal Hamki	0	0	0	0

	Frikeh (Jisr-Ash- Shugur)	0	0	0	0
	Watba	0	0	0	0
	Marj Elzohur	0	0	50	0
	Kniset Nakhleh	3	1	0	0
	Al Areen - Kastanah Fawqan	3	1	0	0
	Jeb Alsafa	0	0	0	0
	Qulaia	0	0	0	0
	Qirmida	0	0	0	0
	Muntar Tahtani	0	0	0	0
	Al Karnaza	0	0	0	0
	Frikka al Abeed	0	0	0	0
	Arzaghan Fawqani	0	0	0	0
	Ziyadiyeh (Jisr-Ash- Shugur)	0	0	0	0
	Baksariya	1	1	0	0
	Yunesiyeh	0	0	0	0
	Badama	4	1	0	
	Armala	0	0	0	0
	Hanbushiyeh	4	1	15	0
	Ein El-Bayda (Badama)	7	1	30	0
Badama	Kherbet Eljoz	2	1	100	0
	Shaturiyeh	2	1	40	
	Najiyeh	3	1	0	0
	Ramliyeh	3	1	0	0
	Maraand	0	0	0	0
	Zoainieh	0	0	0	0
	Safiyat	0	0	0	0
	Sawadiya - Nabhan	0	0	0	0
	Turin	0	0	0	0
	Zarzur (Darkosh)	0	3	50	0
	Ghazala - Mgheidleh	0	0	0	0
	Jamiliya (Darkosh)	0	0	0	0
	Ramadiyeh (Darkosh)	0	0	0	0
	Mazuleh	0	0	0	0
	Matleh - Batlaya	0	0	0	0
Dealersh	Amud (Darkosh)	3	1	0	0
Darkosh	Sadiyeh - Bsentiya	0	0	0	0
	•				
	Thahr	0	0	0	0
	Thahr Andnaniyeh - Farjein	0 2	0 2	0	0
	Andnaniyeh - Farjein	2	2	0	0
	Andnaniyeh - Farjein Dorriyeh Zahraa - Kherbet Amud	2	2	0	0
	Andnaniyeh - Farjein Dorriyeh Zahraa - Kherbet	2 0 0	2 1 0	0 0 0	0

	Mreimin (Darkosh)	0	0	0	0
	Kharab Khalil (Darkosh)	0	0	0	0
	Kharab Amer	0	0	0	0
	Kharab Sultan	0	0	0	0
	Almilk	0	0	0	0
	Alshamra	0	0	0	0
	Magharet Jamous	0	0	0	0
	Alfauri	0	0	0	0
	Al Hamia	0	0	0	0
	Al-Hafriya	0	0	0	0
	Haj Nayef	0	0	0	0
	Janudiyeh	10	1	48	0
	Yaqubiyeh	3	1	0	0
	Hassaniyeh - Hatya	3	1	80	0
	Qaderiyeh - Qayqun	2	1	0	0
	Maland	1	4	0	0
	Qanniyeh (Janudiyeh)	3	1	3	0
I a di a la	Mudiah - Luxin	1	2	4	0
Janudiyeh	Nasra (Janudiyeh)	0	0	0	0
	Foz - Zuf	7	1	35	0
	Tiba - Katrin	0	0	0	0
	Jdidet Eljisr	3	1	14	0
	Athar	0	0	0	0
	Hamama - Kafr Debbin	6	1	50	0
	Al Marjeh	0	0	0	0

 $\textbf{Table 5}. \ \textbf{The Availability of support for SWM of the communities of JASD}$ 

		Availability of support				
Sub-district	Community	Salaries for workers	Fuel for SW vehicle	Equipment and stationaries		
	Upper Sheikh Sindyan	NO	NO	NO		
	Msheirfeh (Jisr-Ash- Shugur)	NO	NO	NO		
	Sali	NO	NO	NO		
	Maalaqa - Bishlamon	NO	NO	NO		
	Balmis	NO	NO	NO		
	Salhiyeh (Jisr-Ash-Shugur)	NO	NO	NO		
Jisr-Ash-	Bsheiriyeh - Bello	NO	NO	NO		
Shugur	Um Rish	NO	NO	NO		
	Bteibat	NO	NO	NO		
	Mintar (Jisr-Ash-Shugur)	NO	NO	NO		
	Upper Shghur	NO	NO	NO		
	Eshtabraq	NO	NO	NO		
	Jisr-Ash-Shugur	NO	NO	NO		
	Bzeit	NO	NO	NO		

	Bkafla	NO	NO	NO
	Ein Elhamra	NO	NO	NO
	Ghassaniyeh (Jisr-Ash- Shugur)	NO	NO	NO
	Ein Elsoda (Jisr-Ash- Shugur)	NO	NO	NO
	Kafir (Jisr-Ash-Shugur)	NO	NO	NO
	Qaysiyeh	NO	NO	NO
	Alyeh (Jisr-Ash-Shugur)	NO	NO	NO
	Jannet Elqora	NO	NO	NO
	Ghanya	NO	NO	NO
	Sokkariyeh (Jisr-Ash- Shugur)	NO	NO	NO
	Sabileh	NO	NO	NO
	Western Marj Akhdar	NO	NO	NO
	Um Elgar	NO	NO	NO
	Dgali	NO	NO	NO
	Eastern Marj Akhdar	NO	NO	NO
	Tal Awar	NO	NO	NO
	Tal Hamki	NO	NO	NO
	Frikeh (Jisr-Ash-Shugur)	NO	NO	NO
	Watba	NO	NO	NO
	Marj Elzohur	NO	NO	NO
	Kniset Nakhleh	NO	NO	NO
	Al Areen - Kastanah Fawqan	NO	NO	NO
	Jeb Alsafa	NO	NO	NO
	Qulaia	NO	NO	NO
	Qirmida	NO	NO	NO
	Muntar Tahtani	NO	NO	NO
	Al Karnaza	NO	NO	NO
	Frikka al Abeed	NO	NO	NO
	Arzaghan Fawqani	NO	NO	NO
	Ziyadiyeh (Jisr-Ash- Shugur)	NO	NO	NO
	Baksariya	NO	NO	NO
	Yunesiyeh	NO	NO	NO
	Badama	NO	NO	NO
	Armala	NO	NO	NO
	Hanbushiyeh	YES	YES	YES
Badama	Ein El-Bayda (Badama)	YES	YES	YES
	Kherbet Eljoz	NO	NO	NO
	Shaturiyeh	NO	NO	NO
	Najiyeh	NO	NO	NO
	Ramliyeh	NO	NO	NO
	Maraand	NO	NO	NO

	Zoainieh	NO	NO	NO
	Safiyat	NO	NO	NO
	Sawadiya - Nabhan	NO	NO	NO
	Turin	NO	NO	NO
	Zarzur (Darkosh)	NO	NO	NO
	Ghazala - Mgheidleh	NO	NO	NO
	Jamiliya (Darkosh)	NO	NO	NO
	Ramadiyeh (Darkosh)	NO	NO	NO
	Mazuleh	NO	NO	NO
	Matleh - Batlaya	NO	NO	NO
	Amud (Darkosh)	NO	NO	NO
	Sadiyeh - Bsentiya	NO	NO	NO
	Thahr	NO	NO	NO
	Andnaniyeh - Farjein	NO	NO	NO
	Dorriyeh	NO	NO	NO
	Zahraa - Kherbet Amud	NO	NO	NO
Darkosh	Sheikh Issa Elashury	NO	NO	NO
	Darkosh	NO	NO	NO
	Zanbaqi (co)	NO	NO	NO
	Mreimin (Darkosh)	NO	NO	NO
	Kharab Khalil (Darkosh)	NO	NO	NO
	Kharab Amer	NO	NO	NO
	Kharab Sultan	NO	NO	NO
	Almilk	NO	NO	NO
	Alshamra	NO	NO	NO
	Magharet Jamous	NO	NO	NO
	Alfauri	NO	NO	NO
	Al Hamia	NO	NO	NO
	Al-Hafriya	NO	NO	NO
	Haj Nayef	NO	NO	NO
	Janudiyeh	NO	NO	NO
	Yaqubiyeh	NO NO	NO	NO
	Hassaniyeh - Hatya	NO NO	NO	NO
		NO NO	NO	NO
	Qaderiyeh - Qayqun Maland	NO NO	NO	NO NO
	Qanniyeh (Janudiyeh)	NO NO	NO	NO NO
Janudiyeh	Mudiah - Luxin	NO NO	NO	NO NO
	Nasra (Janudiyeh)	NO VEC	NO VES	NO VEC
	Foz - Zuf	YES	YES	YES
	Tiba - Katrin	NO	NO	NO NO
	Jdidet Eljisr	NO	NO	NO
	Athar	NO	NO	NO
	Hamama - Kafr Debbin	NO	NO	NO
	Al Marjeh	NO	NO	NO

 $\textbf{Table 6.} \ \textbf{The SWC methods of the communities of JASD}$ 

Sub-district	Community	SW disposed of by household to a dumping location station (%)	% SW amount left in public areas without collection and disposal (%)	%SW collection fre by the local counci (%)
	Upper Sheikh Sindyan	65%	35%	0%
	Msheirfeh (Jisr- Ash-Shugur)	%70	%30	%0
	Sali	%30	%60	%0
	Maalaqa - Bishlamon	%0	%35	%65
	Balmis	%30	%30	%40
	Salhiyeh (Jisr-Ash- Shugur)	%65	%35	%0
	Bsheiriyeh - Bello	%10	%30	%60
	Um Rish	%30	%40	%30
	Bteibat	%65	35%	%0
	Mintar (Jisr-Ash- Shugur)	%60	%40	%0
	Upper Shghur	%50	%50	%0
	Eshtabraq	%65	35%	%0
	Jisr-Ash-Shugur	%0	%20	%80
	Bzeit	%60	%40	%0
	Bkafla	%65	%35	%0
	Ein Elhamra	%5000	50%	%0
Jisr-Ash-	Ghassaniyeh (Jisr- Ash-Shugur)	%20	%30	%50
Shugur	Ein Elsoda (Jisr- Ash-Shugur)	%60	%40	%0
	Kafir (Jisr-Ash- Shugur)	%10	20%	%70
	Qaysiyeh	%0	%30	%70
	Alyeh (Jisr-Ash- Shugur)	%70	%0	%0
	Jannet Elqora	%60	40%	%0
	Ghanya	%60	%40	%0
	Sokkariyeh (Jisr- Ash-Shugur)	%40	%60	%0
	Sabileh	%60	40%	%0
	Western Marj Akhdar	%5	%20	%75
	Um Elgar	%40	%60	%0
	Dgali	%50	20%	%30
	Eastern Marj Akhdar	%50	%50	%0
	Tal Awar	%50	%50	%0
	Tal Hamki	%40	60%	%0
	Frikeh (Jisr-Ash- Shugur)	65%	35%	%0
	Watba	%40	%60	%0

	Marj Elzohur	%50	50%	%0
	Kniset Nakhleh	%0	%30	%70
	Al Areen - Kastanah Fawqan	%0	%30	%70
	Jeb Alsafa	%30	%40	%30
	Qulaia	%30	%40	%30
	Qirmida	%50	%50	%0
	Muntar Tahtani	%60	40%	%0
	Al Karnaza	%65	%35	%0
	Frikka al Abeed	65%	35%	%0
	Arzaghan Fawqani	70%	30%	%0
	Ziyadiyeh (Jisr- Ash-Shugur)	30%	30%	40%
	The average value:	43%	38%	18%
	Thahr	20%	20%	60%
	Yunesiyeh	50%	50%	0%
	Badama	5%	20%	75%
	Armala	50%	50%	0%
	Hanbushiyeh	0%	0%	100%
	Ein El-Bayda (Badama)	0%	0%	100%
Badama	Kherbet Eljoz	0%	0%	0%
	Shaturiyeh	10%	30%	60%
	Najiyeh	15%	25%	60%
	Ramliyeh	15%	25%	60%
	Maraand	40%	60%	0%
	Zoainieh	65%	35%	0%
	Safiyat	0%	0%	0%
	The average value:	21%	24%	40%
	Sawadiya - Nabhan	50%	50%	0%
	Turin	60%	40%	0%
	Zarzur (Darkosh)	20%	20%	60%
	Ghazala - Mgheidleh	60%	40%	0%
	Jamiliya (Darkosh)	50%	50%	0%
	Ramadiyeh (Darkosh)	50%	50%	0%
Darlook	Mazuleh	60%	40%	0%
Darkosh	Matleh - Batlaya	10%	30%	60%
	Amud (Darkosh)	10%	20%	70%
	Sadiyeh - Bsentiya	60%	40%	0%
	Thahr	50%	50%	0%
	Andnaniyeh - Farjein	20%	20%	60%
	Dorriyeh	50%	50%	0%
	Zahraa - Kherbet Amud	50%	50%	0%

	Sheikh Issa Elashury	65%	35%	0%
	Darkosh	0%	20%	80%
	Zanbaqi (co)	50%	50%	0%
	Mreimin (Darkosh)	45%	55%	0%
	Kharab Khalil			
	(Darkosh)	25%	35%	40%
	Kharab Amer	40%	60%	0%
	Kharab Sultan	50%	50%	0%
	Almilk	65%	35%	0%
	Alshamra	60%	40%	0%
	Magharet Jamous	10%	40%	50%
	Alfauri	10%	50%	40%
	Al Hamia	50%	50%	0%
	Al-Hafriya	50%	50%	0%
	Haj Nayef	50%	50%	0%
	The average value:	42%	42%	16%
	Janudiyeh	0%	10%	90%
	Yaqubiyeh	0%	15%	85%
	Hassaniyeh - Hatya	5%	15%	80%
	Qaderiyeh - Qayqun	5%	25%	70%
	Maland	5%	30%	65%
	Qanniyeh (Janudiyeh)	10%	20%	70%
	Mudiah - Luxin	20%	30%	50%
I a di a la	Nasra (Janudiyeh)	50%	50%	0%
Janudiyeh	Foz - Zuf	0%	0%	100%
	Tiba - Katrin	50%	50%	0%
	Jdidet Eljisr	30%	30%	40%
	Athar	50%	25%	25%
	Hamama - Kafr Debbin	5%	15%	80%
	Al Marjeh	50%	50%	0%
	The average value:	20%	26%	54%
	The average value of JASC:	36%	36%	26%

 $\textbf{Table 7.} \ \textbf{The solid waste collection frequency (SWCF) of the communities of JASD}$ 

Community	times per week	Once a week	Once every two weeks or more	Randomly
pper Sheikh Sindyan				Yes
sheirfeh (Jisr-Ash- nugur)				Yes
ali				Yes
aalaqa - Bishlamon		Yes		
almis				Yes
alhiyeh (Jisr-Ash- nugur)				Yes
a	cheirfeh (Jisr-Ash- ugur) li nalaqa - Bishlamon lmis lhiyeh (Jisr-Ash-	per Sheikh Sindyan sheirfeh (Jisr-Ash- ugur) li nalaqa - Bishlamon lmis lhiyeh (Jisr-Ash-	per Sheikh Sindyan sheirfeh (Jisr-Ash- ugur) li nalaqa - Bishlamon Yes lmis lhiyeh (Jisr-Ash-	per Sheikh Sindyan sheirfeh (Jisr-Ash- ugur) li nalaqa - Bishlamon Yes lmis lhiyeh (Jisr-Ash-

	Bsheiriyeh - Bello			Yes	
	Um Rish				Yes
	Bteibat				Yes
	Mintar (Jisr-Ash- Shugur)				Yes
	Upper Shghur				Yes
	Eshtabraq				Yes
	Jisr-Ash-Shugur	Yes			
	Bzeit				Yes
	Bkafla				Yes
	Ein Elhamra				Yes
	Ghassaniyeh (Jisr-Ash- Shugur)				Yes
	Ein Elsoda (Jisr-Ash- Shugur)				Yes
	Kafir (Jisr-Ash-Shugur)		Yes		
	Qaysiyeh		Yes		
	Alyeh (Jisr-Ash-Shugur)				Yes
	Jannet Elqora				Yes
	Ghanya				Yes
	Sokkariyeh (Jisr-Ash- Shugur)				Yes
	Sabileh				Yes
	Western Marj Akhdar	Yes			
	Um Elgar				Yes
	Dgali				Yes
	Eastern Marj Akhdar				Yes
	Tal Awar				Yes
	Tal Hamki				Yes
	Frikeh (Jisr-Ash- Shugur)				Yes
	Watba				Yes
	Marj Elzohur				Yes
	Kniset Nakhleh		Yes		
	Al Areen - Kastanah Fawqan				Yes
	Jeb Alsafa				Yes
	Qulaia				Yes
	Qirmida				Yes
	Muntar Tahtani				Yes
	Al Karnaza				Yes
	Frikka al Abeed				Yes
	Arzaghan Fawqani				Yes
	Ziyadiyeh (Jisr-Ash- Shugur)				Yes
	Baksariya	·	<del>,</del>		Yes
Badama	Yunesiyeh				Yes
	Badama	Yes			

	Armala			Yes
	Hanbushiyeh	Yes		
	Ein El-Bayda (Badama)	Yes		
	Kherbet Eljoz			Yes
	Shaturiyeh	Yes		
	Najiyeh	Yes		
	Ramliyeh	Yes		
	Maraand			Yes
	Zoainieh			Yes
	Safiyat			Yes
	Sawadiya - Nabhan	_	·	Yes
	Turin			Yes
	Zarzur (Darkosh)			Yes
	Ghazala - Mgheidleh			Yes
	Jamiliya (Darkosh)			Yes
	Ramadiyeh (Darkosh)			Yes
	Mazuleh			Yes
	Matleh - Batlaya			Yes
	Amud (Darkosh)			Yes
	Sadiyeh - Bsentiya			Yes
	Thahr			Yes
	Andnaniyeh - Farjein			Yes
	Dorriyeh			Yes
	Zahraa - Kherbet Amud			Yes
Darkosh	Sheikh Issa Elashury			Yes
	Darkosh			Yes
	Zanbaqi (co)			Yes
	Mreimin (Darkosh)			Yes
	Kharab Khalil (Darkosh)			Yes
	Kharab Amer			Yes
	Kharab Sultan			Yes
	Almilk			Yes
	Alshamra			Yes
	Magharet Jamous			Yes
	Alfauri			Yes
	Al Hamia			Yes
	Al-Hafriya			Yes
	Haj Nayef			Yes
	Janudiyeh	Yes		
	Yaqubiyeh	Yes		
	Hassaniyeh - Hatya	Yes		
Janudiyeh	Qaderiyeh - Qayqun			Yes
	Maland		Yes	
	Qanniyeh (Janudiyeh)			Yes

Mudiah - Luxin			Yes
Nasra (Janudiyeh)			Yes
Foz - Zuf	Yes		
Tiba - Katrin			Yes
Jdidet Eljisr		Yes	
Athar			Yes
Hamama - Kafr Debbin	Yes		
Al Marjeh			Yes

 $\textbf{Table 8.} \ \textbf{The quantity, the volume of SW of the communities of JASD}$ 

Sub-district	Community	MSW production (m3)	MSW production liter per capita	Quantity of MSW (kg/day)	Quantity of MSW (kg .cap-1. day-1)	The distance of the random land -fill (km)
	Upper Sheikh Sindyan	N/A	N/A	N/A	N/A	N/A
	Msheirfeh (Jisr- Ash-Shugur)	N/A	N/A	N/A	N/A	5
	Sali	N/A	N/A	N/A	N/A	0
	Maalaqa - Bishlamon	1.5	0.5	300	0.1	1.5
	Balmis	N/A	N/A	N/A	N/A	5
	Salhiyeh (Jisr- Ash-Shugur)	N/A	N/A	N/A	N/A	N/A
	Bsheiriyeh - Bello	1	0.2	200	0.0	1
	Um Rish	N/A	N/A	N/A	N/A	1
	Bteibat	N/A	N/A	N/A	N/A	2
	Mintar (Jisr-Ash- Shugur)	N/A	N/A	N/A	N/A	N/A
	Upper Shghur	N/A	N/A	N/A	N/A	N/A
	Eshtabraq	N/A	N/A	N/A	N/A	N/A
Jisr-Ash-Shugur	Jisr-Ash-Shugur	60	3.3	12000	0.7	4
	Bzeit	N/A	N/A	N/A	N/A	2
	Bkafla	N/A	N/A	N/A	N/A	N/A
	Ein Elhamra	N/A	N/A	N/A	N/A	N/A
	Ghassaniyeh (Jisr- Ash-Shugur)	N/A	N/A	N/A	N/A	N/A
	Ein Elsoda (Jisr- Ash-Shugur)	N/A	N/A	N/A	N/A	3
	Kafir (Jisr-Ash- Shugur)	3	1.8	600.00	0.4	3
	Qaysiyeh	1	0.6	200.00	0.1	5
	Alyeh (Jisr-Ash- Shugur)	N/A	N/A	N/A	N/A	N/A
	Jannet Elqora	N/A	N/A	N/A	N/A	3
	Ghanya	N/A	N/A	N/A	N/A	N/A
	Sokkariyeh (Jisr- Ash-Shugur)	N/A	N/A	N/A	N/A	N/A
	Sabileh	N/A	N/A	N/A	N/A	N/A

	Western Marj Akhdar	2	0.2	400	0.0	2
	Um Elgar	0	0.0	0.00	0.0	N/A
	Dgali	0	0.0	0.00	0.0	1
	Eastern Marj Akhdar	2	0.3	400	0.1	2
	Tal Awar	N/A	N/A	N/A	N/A	1
	Tal Hamki	N/A	N/A	N/A	N/A	N/A
	Frikeh (Jisr-Ash- Shugur)	N/A	N/A	N/A	N/A	N/A
	Watba	N/A	N/A	N/A	N/A	N/A
	Marj Elzohur	N/A	N/A	N/A	N/A	2
	Kniset Nakhleh	0.5	0.2	100.00	0.042	7
	Al Areen - Kastanah Fawqan	1	1.1	200.00	0.2	2
	Jeb Alsafa	N/A	N/A	N/A	N/A	1
	Qulaia	N/A	N/A	N/A	N/A	1
	Qirmida	N/A	N/A	N/A	N/A	N/A
	Muntar Tahtani	N/A	N/A	N/A	N/A	N/A
	Al Karnaza	N/A	N/A	N/A	N/A	1
	Frikka al Abeed	N/A	N/A	N/A	N/A	N/A
	Arzaghan Fawqani	N/A	N/A	N/A	N/A	N/A
	Ziyadiyeh (Jisr- Ash-Shugur)	N/A	N/A	N/A	N/A	3
	Baksariya	N/A	N/A	N/A	N/A	N/A
	Yunesiyeh	N/A	N/A	N/A	N/A	N/A
	Badama	6	1.7	1200	0.3	3
	Armala	3	1.2	600	0.2	2
	Hanbushiyeh	4	0.8	800	0.2	2
	Ein El-Bayda (Badama)	4.5	1.3	900	0.3	2
Badama	Kherbet Eljoz	10	0.4	2000	0.1	N/A
	Shaturiyeh	3	1.6	600	0.3	2
	Najiyeh	2	1.9	400	0.4	1
	Ramliyeh	1	0.8	200	0.2	2
	Maraand	N/A	N/A	N/A	N/A	N/A
	Zoainieh	N/A	N/A	N/A	N/A	N/A
	Safiyat	N/A	N/A	N/A	N/A	N/A
	Sawadiya - Nabhan	N/A	N/A	N/A	N/A	N/A
	Turin	N/A	N/A	N/A	N/A	10
	Zarzur (Darkosh)	4	0.5	800.00	0.1	1
Darkosh	Ghazala - Mgheidleh	N/A	N/A	N/A	N/A	N/A
	Jamiliya (Darkosh)	N/A	N/A	N/A	N/A	N/A
	Ramadiyeh (Darkosh)	N/A	N/A	N/A	N/A	N/A

	Mazuleh	N/A	N/A	N/A	N/A	N/A
	Matleh - Batlaya	N/A	N/A	N/A	N/A	N/A
	Amud (Darkosh)	4	2.1	800	0.4	1
	Sadiyeh - Bsentiya	N/A	N/A	N/A	N/A	4
	Thahr	N/A	N/A	N/A	N/A	N/A
	Andnaniyeh - Farjein	2	1.0	400	0.2	3
	Dorriyeh	2	0.3	400	0.1	2
	Zahraa - Kherbet Amud	4	1.7	800	0.3	2
	Sheikh Issa Elashury	N/A	N/A	N/A	N/A	10
	Darkosh	3	0.1	600	0.0	15
	Zanbaqi	1	0.2	200	0.0	N/A
	Mreimin (Darkosh)	N/A	N/A	N/A	N/A	3
	Kharab Khalil (Darkosh)	N/A	N/A	N/A	N/A	10
	Kharab Amer	N/A	N/A	N/A	N/A	N/A
	Kharab Sultan	N/A	N/A	N/A	N/A	N/A
	Almilk	N/A	N/A	N/A	N/A	N/A
	Alshamra	N/A	N/A	N/A	N/A	3
	Magharet Jamous	N/A	N/A	N/A	N/A	10
	Alfauri	N/A	N/A	N/A	N/A	0
	Al Hamia	N/A	N/A	N/A	N/A	3
	Al-Hafriya	N/A	N/A	N/A	N/A	0
	Haj Nayef	N/A	N/A	N/A	N/A	0
	Janudiyeh	3	0.2	600	0.04	2
	Yaqubiyeh	4	1.5	800	0.3	4
	Hassaniyeh - Hatya	N/A	N/A	N/A	N/A	10
	Qaderiyeh - Qayqun	1	0.3	200	0.1	5
	Maland	2	0.4	400	0.1	2
	Qanniyeh (Janudiyeh)	3	1.4	600	0.3	5
Janudiyeh	Mudiah - Luxin	3	4.0	600	0.8	2
	Nasra (Janudiyeh)	2	1.9	400	0.4	2
	Foz - Zuf	8	0.8	1600	0.2	1
	Tiba - Katrin	N/A	N/A	N/A	N/A	2
	Jdidet Eljisr	N/A	N/A	N/A	N/A	N/A
	Athar	N/A	N/A	N/A	N/A	N/A
	Hamama - Kafr Debbin	8	0.7	1600	0.1	2
	Al Marjeh	N/A	N/A	N/A	N/A	N/A

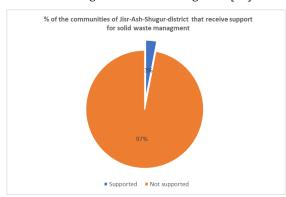
N/A: Not available because the local council do not collect solid waste and the people through it in a randomly way

1. About seventy communities out of ninety-nine communities (92195 persons of 262246 persons) of JASD do not have dedicated works for solid waste collection, and eighty communities (120237 persons of 262,246 persons) do not have SW containers, and sixty-seven communities (77,195 persons of 262,246 do not have solid waste tractors with a trails are necessary for SWC) as showed in Fig 3, this is considered an evidence of the bad state of SWM, the local councils do not have enough resources for buying SW containers, the cost of each one is about 40\$ with capacity 0.1 m³ that can serve 80-120 persons.



Fig 3. The gaps of solid waste management in JASD

2. The number of local councils JASD is ninety-nine, and all these local councils are not received or supported by SW equipment, tools and machines, and only three local councils (hosted 18,924 persons of 262,246) are supported by salaries for the solid waste workers, fuel for the tractors and solid waste tools of SWM from SECD, as showed in Fig 4, this support is not sustainable, also only for four months. In general the SW sector is not supported by NGOs in a good way so the environment is polluted and cutaneous leishmaniasis registered cases during 2018 [13].



**Fig 4.** Showed the percent of the communities of JASD that received support for solid waste management

3. Only 26% of SW amount of JASD collected by the local councils ( Public solid waste collection) without any fees, The larger the ratio, the better, because it indicates that more waste is collected and transported, and 36% of SW left in public areas which could be the cause of many diseases, and Solid waste disposed of the household to a dumping location station 36%, Darkosh - district considered the worth district of JASD according to SWM because only 16% of SW amount is collected by the local councils ,so during 2018 the number of Cutaneous leishmaniases registered cases of Darkosh subdistrict is: 1062 which considered too high and Darkosh subdistrict need urgent support and solid waste service response.

4. SWCF values differ from one community to other, the SWCF of sixty-eight communities (152,847 persons of 262,246 ) of JASD is conducted Randomly, two communities (7,136 people) Once every two weeks or more, and thirteen Communities (87,517 of 242,682 persons) the SWCF is at least three times per week, and six Communities (15,569 persons): Once every two weeks. As showed in Fig 5, before the crisis of Syria at 2011, The SWC was performed daily by the local council, the SWCF once per a week or two weeks are considered too low, it must be at least two times per a week in the crisis [17].

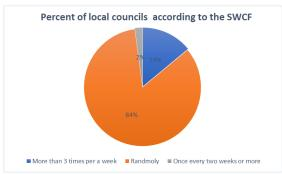


Fig 5. SWCF of JACD communities

- 5. The total volume of MSW production of JASD cannot measure in an accurate method because the solid waste collection are conducted randomly, But for the communities which the solid waste quantity can be measured, the average, maximum and minimum of SW production per capita at JASD communities is (1.07; 3.96; 0.12) liter day-1 and (0.21; 0.79; 0.02) kg day-1, and the average SW production per capita value for JASD is 1.07 liter day-1, 0.21 kg.day-1, these values are similar to the value recognized by the world bank [18] and to SECD assessment [12].
- 6. There are fifty-eight random landfills at least of JASD. which considered a spot of pollution, resources of bad odors and one of the roots causes of cutaneous leishmaniasis, in other hand the average, maximum and minimum distance between the center of the community and the random landfills is (3.33;15.1) km respectively, it is highly recommended that only one or two sanitary landfills be conducted for JASD instead of 58 randomly landfills.
- 7. The maximum Cutaneous leishmaniasis cases of Darkosh: 1,062, Janudiyeh: 771, Jisr-Ash-Shugur: 453, and Badama:100. cases during the 2018 year [16], which is considered so risk and related to the bad solid waste management of JASD.

# 4. CONCLUSIONS

The SWM management of Jisr-Ash-Shugur-district controlled areas considered very bad because of the shortage of financial and human resources and the NGOs did not support Jisr-Ash-Shugur-district the solid waste management in general , It is highly recommended that UNICEF (the United Nations International Children's Emergency Fund) , SCHF, and the other donors give the priorities to conduct solid waste management in Jisr-Ash-Shugur so the environment polluted and the cutaneous leishmaniasis increases day by day. The local councils of NSAG area

need urgent support and training for operation SWM in a good way.

Effective SWC will reduce the cutaneous leishmaniasis cases and the pollution of the environment.

It is highly recommended to establish a general management of solid waste for JASD to achieve a best service of SWM and use the available resources in a good way and take a benefit of the studies which related to the developing countries to convert solid waste into useful products, such used rubber tire pyrolysis of waste tire rubber to produce liquid fuel. [19], recycling of waste plastics for utilization it as an energy source [20] and Biodiesel production from waste oils [21].

#### 5. ACKNOWLEDGMENTS

This study was conducted considering the outcomes of "Igniting Resiliency among the Conflict-Affected Syrian Population in the north Syria through the Rehabilitation of Water, Sanitation, and Hygiene (WASH) WASH infrastructure (N1) Services of new and recently internally displaced people and also hosted people in the northwest of Syria". Project: TUR-19/3559/SA1/WASH/NGO/12607. It was started at 11.06.2019 and would be finished at 10.01.2020, and also funded by the United Nations Office for the Coordination of Humanitarian Affairs Turkey.

## REFERENCES

- [1]. F. Tahiri, A.Maçi, V. Tahiri, K. Tahiri, "Solid Waste Management in Kosova," *Environmental Application & Science*, Vol. 8 (2), pp. 230-235, 2013.
- [2]. T.V. Ramachandraa, H.A. Bharatha, G. Kulkarnia, S. Sheng Hand, "Municipal solid waste: Generation, composition and GHG emissions in Bangalore, India," *Renewable and Sustainable Energy Reviews*, Vol. 82 (1), pp. 1122–1136, 2018
- [3]. S. Seo, T. Aramaki, Y. Hwang, K. Hanaki. "Environmental impact of solid waste treatment methods in Korea," *Journal of Environmental Engineering*, Vol. 130 (1), pp. 81–89, 2004
- [4]. N.P. Thanh, Y. Matsui, T. Fujiwara, "Assessment of plastic waste generation and its potential recycling of household solid waste in Can Tho City, Vietnam," *Environmental Monitoring and Assessment*, Vol. 175, pp. 23–35, 2011.
- [5]. K. C. Onyelowe, "Review on the role of solid waste materials in soft soils reengineering," *Materials Science for Energy Technologies*, Vol. 2 (1), pp.46–51, 2019.
- [6]. A. Syeda Maria , A. Pervaiz , B. Afzal, N. Hamid, A. Yasmin, "Open dumping of municipal solid waste and its hazardous impacts on soil and vegetation diversity at waste dumping sites of Islamabad city," *Journal of King Saud University Science*, Vol. 26 (1), pp. 59-65, 2014.
- [7]. P. Singh, P.S. Singh, A. Arouja, M.H. Ibrahim, O. Sulaiman, "Management of urban solid waste: vermicomposting a sustainable option Resource,"

- Resources Conservation and Recycling, Vol. 55 (7), pp.719-729, 2011.
- [8]. P. Halder, N. Paul, M. Hoque, A. Hoque, M. Parvez, M. Rahman, M. Ali, "Municipal Solid Waste and its management in Rajshahi City Bangladesh," *International Journal Of Renewable Energy Research*, Vol. 4 (1), pp. 168-175, 2014.
- [9]. A.E. Adeniran, T.A. Nubi, A.O Adelopo, "Solid waste generation and characterization in the University of Lagos for sustainable waste management," Waste Management, Vol. 67, pp. 3-10, 2017.
- [10]. A. Saghir, "Industrial wastewater treatment in the Arabic world," *Arabic scientific publishers*, Lebanon, 2017.
- [11]. United Nations Office for the coordination of Humanitarian Affairs, "Humanitarian Needs overview of Syria Arabic republic", Available: https://reliefweb.int/sites/reliefweb.int/files/resources/2019\_Syr\_HNO\_Full.pdf, March, 2019.
- [12]. A. Saghir, "Solid waste management in non-state armed group-controlled areas of Syria case study "Daret Azza and Atareb sub-district," *Environmental Research & Technology*, Vol. 2(1), pp. 34-45, 2019.
- [13]. WASH Atlas, Whole of Syria -WASH Clusters 2018, (Round1: Jun-Jul)", Available: Amman.,https://www.humanitarianresponse.inf o/en/operations/whole-of-syria/wash.2018, August,2018.
- [14]. A.Bokhari, Ministry of local administration and environment, "SWM of Syria" Available: https://www.slideshare.net/AmirAlboukhari/2 003-62013041, 14 MAY,2006.
- [15]. United Nations Office for the coordination of Humanitarian Affairs, Population Data\_July\_31\_2019\_Final\_Sept\_03, 2019.
- [16]. Assistance coordination unit (ACU), Early warning alert And response network, Available: <a href="https://www.acu-sy.org/en/water-borne-diseases-and-water-stationss-status.2018">https://www.acu-sy.org/en/water-borne-diseases-and-water-stationss-status.2018</a>, 1 February ,2019.
- [17]. The Sphere Project, Fourth edition, Humanitarian Charter and Minimum Standards in Humanitarian Response, Belmont Press Ltd, Northampton, United Kingdom, ISBN ISBN 978-1-908176-707 PDF, 2018.
- [18]. World bank, Mediterranean Environmental Technical Assistance Program, Solid Waste Management, Available: <a href="http://siteresources.worldbank.org/EX">http://siteresources.worldbank.org/EX</a>
  TMETAP/Resources/SWM- SyriaP.pdf. 2003.
- [19]. J. Nisar; G. Ali; N. Ullah; I. Ahmad Awan; M. Iqbal; A.l Shah; n. Sirajuddin; M. Sayed; T. Mahmood; M. Sufaid Khan," Pyrolysis of waste tire rubber: Influence of temperature on pyrolysates yield," Journal of Environmental Chemical Engineering, Vol. 6, pp.3469-3473, 2018.
- [20]. N J.Nisar, M. Sufaid Khan, M. Iqbal, A. Shah, G.Ali, M. Sayed, R. Ali Khan, F.Shah, T. Mahmood," Thermal decomposition study of polyvinyl chloride in the presence of commercially available oxides catalysts," *Advances in Polymer Technology*, Vol.37, pp. 2336-2343, 2018.