

Natural Science and Discovery (www.natscidiscovery.com) is an international open access, peer-reviewed scientific research journal that provides rapid publication of articles in all disciplines of Natural science such as Physics, Mathematics, Chemistry, Biology, Engineering, Nanotechnology

The policy of top priority of NSD is to put forward and highlight medical innovations and inspiring patents

NSD offers an exceptionally fast publication schedule including prompt peer-review by the experts in the field and immediate publication upon acceptance.

The editorial board aims at reviewing the submitted articles as fast as possible and promptly including them in the forthcoming issues.

This journal is published under ethical publishing policy of international scientific ethical and publication rules. NSD supports the Open Access Initiative. Abstracts and full texts (HTML and PDF format) of all articles published by NSD are freely accessible to Researchers, Scientist, the Public and other users to view, download and share, immediately upon publication

Honorary Editors

Prof. Dr. Gustavo Barbosa-CÁNOVAS, Washington State University, USA

Prof. Dr. Peyami BATTAL, Yuzuncu Yil University, TR

Natural Science and Discovery is an international open access, peer-reviewed scientific research journal. All concession and copyrights belonging to Lycia Press as Founder

ISSN: 2148-6832 (Print) E-ISSN: 2149-6307 (Online) Category: Multi Disciplinary Life Science Journal

Abbreviated key title: Nat. Sci. Discov.

Frequency: Sessional (March, June, September, December)

Review System: Blind Peer Review Circulation: Globally, Online, Printed Article Processing Charge (APC): US\$ 100

Licensing: CC-BY-NC 4.0 International License Environmental

Editor-in-Chief: Christopher E. SCHMİTT (Ph.D.) Cardiovascular Research Institute | San Francisco, CA, USA

Deputy Editor: Halit Demir (Prof.) YYU, Faculty of Science Dept. of Biochemistry, Manisa, TR Deputy Editor: Zafer Akan (Assoc. Prof.) 3rd Floor 86 - 90 Paul Street, EC2A 4NE, London, UK

Established: 30.04.2015

Web address: www.medscidiscovery.com; http://dergipark.ulakbim.gov.tr/msd

 $E\text{-}mail:editor\left[at\right]\ medscidiscovery.com$

Design and preparation of PDFs, Language editing, Web site design, Graphical design Services of international Journal of Medical Science and Discovery has been contracted with Lycia Press LONDON, UK (as Publisher), by the MSD Board of Directors

Publisher: Lycia Press Inc.

Address: 3rd Floor 86 - 90 Paul Street, EC2A 4NE, London, UK

Web address: www.lycians.com Phone: +44 0 203 322 3097 E-mail: office [at] lycians.com E-mail: info [at] lycians.com

Editorial Board

Ph.D.	Christopher E. Schmitt	UCSF Cardiovascular Research Inst. San Francisco, CA, USA (Editor in Chief)
Assoc. Prof. Dr.	Ozlem TOKUSOGLU	Celal Bayar University,TR (Deputy Editor)
Prof. Dr.	Dilek HEPERKAN	Istanbul Technical University (ITU) TR

Prof. Dr. Atakan SUKATAR Ege University, TR

Prof. Dr. Arash KHAKI Islamic Azad University, Iran Ph.D. Harika ATMACA Celal Bayar University,TR Ph.D. Muhammet Burak BATIR Celal Bayar University,TR Ph.D. Omer KACAR TUBITAK MAM TR

Asist. Prof. Dr. Ozdemirhan SERCIN University Libre de Bruxelles, Belgium Prof. Dr. Mahinur AKKAYA Middle East Technical University TR Asist. Prof. Dr. Serife Kaymaksiz Helmholtz-Institute Muenster, Germany

Prof. Dr. Halit DEMIR Yuzuncu Yil University, TR
Ph.D. Hasan DEMIROGLU Celal Bayar University, TR
Prof. Dr. Ugur AVCIBASI Celal Bayar University, TR
Asc. Prof. Dr. Mehmet ONDER Celal Bayar University, TR

Prof. Dr. Hasan Huseyin UGURLU Gazi University, Faculty of Education, Ankara, Turkey

Asist. Prof. Dr. Evren ZIPLAR Cankiri Karatekin University, TR
Prof. Dr. Şafak ALPAY Middle East Technical University, TR
Prof. Dr. Cuneyt CAN Middle East Technical University, TR

Assist. Prof. Dr. Bahriye SIRAV Gazi University, TR

Prof. Dr. Iskender REYHANCAN Istanbul Theorical University, TR

Prof. Dr. Mehmet Ali KORPINAR Istanbul University, TR

Asist. Prof. Dr. Mehmet TURKMEN Hacettepe, Dept. of Nuclear Eng., Ankara, Turkey

Asist. Prof. Dr. Tahir CAKIR Yuzuncu Yıl Universtiy, Van Prof. Dr. Tunaya KALKAN Istanbul University, TR

Prof. Dr. Mehmet MUTLU TOBB Economy and Technology University, TR

Prof. Dr. Erdal ÇOKÇA Middle East Technical University TR
Prof. Dr. Krishna R. REDDY University of Illinois at Chicago, USA

Asc. Prof. Dr. Yeliz YUKSELEN AKSOY Dokuz Eylul University TR

Prof. Dr. Jeffrey C. EVANS Bucknell University, Pennsylvania, USA
Prof. Dr. Adnan YAZICI Middle East Technical Univ. (METU) TR
Asist. Prof. Dr. Huseyin BALCI Adnan Menderes Univ. Aydin, TR

Prof. Dr. Faruk BOZOGLU Middle East Technical University, (METU) TR
Prof. Dr. Kazutaka YAMAMOTO National Food Research Institute (NFRI), JAPAN

Prof. Dr. Halil VURAL Hacettepe University, TR

Asc. Prof. Dr. Brijesh Kumar TIWARI Manchester Metropolitan University, Manchester, UK

Prof. Dr. Tayfur OZTURK Middle East Technical Univ. (METU) TR

Asist. Prof. Dr. Balati KUERBANJIANG University of York, York, UK
Prof. Dr Rahmi GUCLU Yıldız Technical University, TR

Prof. Dr Ian WATSON Systems Power and Energy, Glasgow, UK

Lycia Press Inc. Office

Prof. Dr. Sıddık KESKİN YYU Faculty of Medicine, Dept. of Medical Statistics. **Statistical Editor**Asist. Prof. Dr. Hakan ERGİN Istanbul University, Dept. of Foreign Languages. **Language Editor**

Assist. Elena JALBA Reading University, London UK. Language Editor

Typist Office Lycia Press office@lycians.com Web Web Lycia Press info@lycians.com

- Important
- NSD journal team, is committed to deterring plagiarism, including self-plagiarism. Your manuscripts will be screened for similarity detection with iThenticate, Similarity rate is expected under the %30 except for material and method section.
- For research studies using human or animal subjects, the trial's design, conduct and reporting of results must conform to Good Clinical Practice guidelines (such as the Good Clinical Practice in Food and Drug Administration (FDA)-Regulated Clinical Trials (USA) or the Medical Research Council Guidelines for Good Clinical Practice in Clinical Trials (UK)) and/or to the World Medical Association (WMA) Declaration of Helsinki
- Dear Authors, please load just these three file to manuscript submission system
- Title Page Sample
- Manuscript Sample
- Copyright Transfer and Author Consent Form
- NSD uses vancouver reference style, please prepare articles due to Vancouver reference style rules.
- Manuscript Preparation Rules
- 1.Cover letter
- a- A statement that the manuscript has been read and approved by all the authors.
- b- Approval of all the authors regarding the order in which their names have appeared.
- c- That each author confirms the manuscript represents honest work.
- d- The name, address, and telephone number of the corresponding author who is responsible for communicating with other authors about revisions and final approval.
- e- The letter should give any additional information that may be helpful to the editor, such as the type or format of
 the article. If the manuscript has been submitted previously to another journal or in another language, it is helpful
 to include the previous editor's and reviewers' comments with the submitted manuscript, along with the authors'
 responses to those comments. Submitting previous evaluatory review of another journal accelerates the review
 process.
- f- For accepted manuscripts, the authors are requested to fill and sign the journal's cover letter to express their consent for its publication.
- g- To reproduce published material, to use illustrations or tables or report information about identifiable people, the author should submit a copy of the permission with the manuscript to the journal.
- 2.Top Ethic Committee Approval
- Inclusion of the approval letter from the relevant Ethics Committee or Institution's Review Board regarding the research protocol and the rights of the subjects (if applicable to the study)
- 3.Top Consent Form
- Attach a copy of the consent form to the letter, if applicable. Consent forms would be evaluated by the Ethics Committee and then signed by the participant.
- 4.Top RCT or NCT Registration
- Emailing the letter denoting registration of RCTs or NCTs in domestic or international databases (The trial's registration number needs to be mentioned, too).
- 5. Manuscripts submitted in English, must be type written, double-spaced, on good quality A4 paper, or paper of similar format. Authors are requested to reserve margins of at least 2.5cm all around the paper. Original drawings of photos, tables and figures should be furnished together with the manuscripts.
- 6. Manuscripts should be kept to a minimum length and should be subdivided into labeled sections (Title page, Abstract, Keywords, Introduction, Materials and Methods, Results, Discussion, Conclusion, Acknowledgement, and References).
- 7. A title page is to be provided and should include the title of the article, authors' names with full first name (with degrees), authors' affiliation, suggested running title and corresponding author. The affiliation should comprise the department, institution (usually university or company), city and state (or nation). The suggested running title should be less than 50 characters (including spaces) and should comprise the article title or an abbreviated version thereof. For office purposes, the title page should include the name and complete mailing address, telephone and fax number, and email of the one author designated to review proofs.
- 8. An abstract no longer than 250 words for reviews and research articles is to be provided as the second page. Abstract should be structured as objective(s) (including purpose setting), materials and methods, results, and conclusion.

Case Report

• A case report is a case study, case report, or other description of a case that should contain 1500 - 2000 words with a structured abstract of 200 words maximum. Case reports should comprise sections of Introduction, Case Presentation, and Conclusions in Abstract and Introduction, Case Presentation, and Discussion in full text with not more than 2 tables or figures and up to 20 references.

Brief Report

Brief Reports should contain 1000 - 2000 words with a structured abstract of 200 words maximum. Short reports should
comprise sections of Background, Objectives, Materials & Methods, Results and Discussion with not more than 2 tables or
figures and up to 20 references.

• Short Communication

• Short Communication, follow the instructions for original articles, except that the total word number of the main text (excluding references, tables and figure legends) is limited to 2000 with no more than 2 figures and/or tables and no more than 15 references. An abstract, not exceeding 150 words, should be presented at the beginning of the article.

News

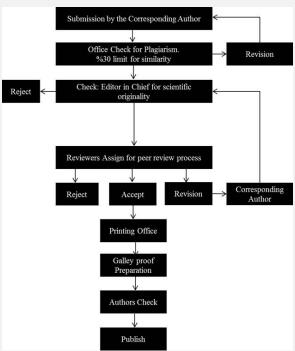
News should contain 1000 - 2000 words with a structured abstract of 200 words maximum. News should comprise
sections of Background, Objectives, Materials & Methods, Results and Discussion with not more than 2 tables or figures
and up to 20 references.

Publication Policies

- Manuscripts, or the essence of their content, must be previously unpublished and should not be under simultaneous consideration by another Journal. The authors should also declare if any similar work has been submitted to or published by another Journal. By virtue of the submitted manuscript, the corresponding author acknowledges that all the co-authors have seen and approved the final version of the manuscript. The corresponding author should provide all co-authors with information regarding the manuscript, and obtain their approval before submitting any revisions. Manuscripts are only accepted for publication on the understanding that the authors will permit editorial amendments, though proofs will always be submitted to the corresponding author before being sent finally to press. Prior to the initial submission of a new manuscript, please carefully consider that all authors' names are included as no change to authors' details will be permitted after the acceptance. The decision to accept a contribution rests with the Editorial Board of the NSD.
- Manuscripts will be considered for publication in the form of original articles, Case report, short communications, Letter to editor and review articles. The work should be original or a thorough by an authoritative person in a pertinent field.

Peer review process

• All submissions will be reviewed anonymously by at least two independent referees. All manuscripts will be acknowledged upon presenting to the Journal office, provided that all stated requirements are met. Authors are encouraged to suggest names of three expert reviewers, but selection remains a prerogative of the Editor. The whole review process depends on receiving referees comments and revising the manuscripts based on these comments to the author. On receipt of the revised article from the author, and after final approving by referees, the letter of acceptance is issued to the author. Authors have the right to communicate to the editor if they do not wish their manuscript to be reviewed by a particular reviewer because of potential conflicts of interest. No article is rejected unless negative comments are received from at least two reviewers. NSD employs double blind reviewing process, where both the referee and author remain anonymous throughout the process.



•

Ethical Rules and Rights

Conflicts of interest

- Conflicts of interest arise when authors, reviewers, or editors have interests that are not fully apparent and that may influence their judgments on what is published. They have been described as those which, when revealed later, would make a reasonable reader feel misled or deceived. (The Committee on Publication Ethics (COPE) states in its Guidelines on Good Publication Practice 2003).
- Authors should disclose, at the time of submission, information on financial conflicts of interest or other interests that may influence the manuscript. Authors should declare sources of funding for the work undertaken.

• The Journal's Policy on Plagiarism

Any practice of plagiarism will not be tolerated by the journal regarding submitted manuscripts. Non-identifiable quoted segments of articles or close paraphrases from other author/s or even submitting the author's previously published work are known as the act of plagiarism by this journal unless proper use of quotations or paraphrasing with decent citation or referencing are in place. Heavy use of one or a couple of articles is discouraged, even if paraphrased fully. Advertent practice of plagiarism will abort reviewing process or later submission to this journal. All submitted articles will evaluate by *iThenticate* software belonged to cross check for stop any plagiarism and improve publication quality.

Statement of Human and Animal Rights

- All submitted articles involving human experiments should be performed only in accordance with the ethical standards provided by the responsible committee of the institution and in accordance with the Declaration of Helsinki (as revised in Edinburgh 2000), available at http://www.wma.net/en/30publications/10policies/b3/index.html. Papers describing animal experiments can be accepted for publication only if the experiment conforms the National Institute of Health Guide (National Institute of Health Publications No. 80-23, Revised 1978) for the care and use of Laboratory Animals for experimental procedure. Authors must provide a full description of their anesthetics and surgical procedures. All manuscripts reporting the results of experimental investigations involving human subjects should include a statement confirming the informed consent was obtained from each subject or subject's guardian.
- Humans: When reporting experiments on human subjects, authors should indicate whether the procedures followed were in accordance with the ethical standards of the responsible committee on human experimentation (institutional and national) and with the Helsinki Declaration of 1975, as revised in 2008 (5). If doubt exists whether the research was conducted in accordance with the Helsinki Declaration, the authors must explain the rationale for their approach and demonstrate that the institutional review body explicitly approved the doubtful aspects of the study.
- Animals: When reporting experiments on animals, authors should indicate whether the institutional and national guide for the care and use of laboratory animals was followed.
- All animal or human subjects should be used after approval of the experimental protocol by a local ethics committee.

Acknowledgements

• Contributors: In acknowledgement section, name people for their contributions or their permission to reproduce their published material, to use their illustrations or provide information about them- try to fully name people who have helped from the conception of the idea to adoption of the hypothesis, to finalization of the study, etc., earnestly. Statement of financial support: Aside from the title page, state any financial or other relationships that might lead to a conflict of interest.

Copyright

 After acceptance and publication; all ownership rights and Copyrights of the manuscript, passes to international journal of Natural Science and Discovery. Please complete copyright form and send via email to editor. <u>Download NSD Copyright</u> Transfer and Author Consent Form

This work is licensed under a Creative Commons Attribution-NonCommercial 4.0 International License.

• Copyright • 2016: The Author(s); This is an open-access article distributed under the terms of the Creative Commons Attribution License (http://creativecommons.org/licenses/by/4.0), which permits unrestricted use, distribution, and reproduction in any medium, provided the original work is properly cited. All Rights reserved by international journal of Medical Science and Discovery.

Disposal of material

 Once published, all draft copies of the manuscript, correspondence and artwork will be held at least for 6 months before disposal. Authors and Readers may find original PDF file of article on backup servers such as CLOKKS (https://www.clockss.org/)

• Digital Object Identifier DOI

Once a manuscript is accepted for publication it will be provided with a registered DOI number following the acceptance
decision. Manuscripts accepted for publication by the NSD will be published as ahead of print articles prior to the printing
date of their scheduled issue. Corresponding author will be provided with a PDF Proof by the publisher once the
production process of an accepted manuscript is over.

Article Processing Charge

- NSD is a non-profit Scientific Journal Platform; however, it uses professional services such as Language Editing, DOI, domain and hosting, iThenticate Plagiarism or similarity detection Detection Software. All of these professional services are used for all the article processes and an inevitable cost arises with this.
- Unfortunately, like most open journals, fees of the publication with NSD are charged to Authors. Payment is under the responsibilities of corresponding Author(s). NSD does not charge any fee during the submission period. However, after the peer-review process, a non-refundable charge (100 USD) for each accepted manuscript must be paid by the author(s) via NSD's official PayPal account. An invoice will be sent for each accepted manuscript to corresponding author(s).
- Following with completion of payment procedure, the galey proof and acceptance letter of article will be send to authors for last check
- Preperation of articles in PDF and HTMLformat is covered by Lycia Press Inc. (press.lycians.com) and Article Processing Charges paids to Lycia Press Inc. (press.lycians.com)
- NSD revenue sources and Sponsorships
- All costs arising from the publications are covered by the Sponsor Companies and Article Processing Charges.

 Sponsorship request evaluates by the NSD Journal Management Board and the **sponsor company logos** will be included on the back page of printed magazine and in the sponsor section of journal website

	Article Processing Charge (APC)	Discount %
Regular	100 USD	
for Editorial Board Members	70 USD	30%
for Afiliated Institution Members	80 USD	20%

- *APC not includes Proofreading Services fee. Editor in Chief may direct the corresponding Author to Lycia Press, Language Office for Proofreeading Servicelycians.com
- References
- Committee on Publication Ethics (COPE). (2011, March 7). Code of Conduct and Best-Practice Guidelines for Journal Editors. Retrieved from http://publicationethics.org/files/Code_of_conduct_for_journal_editors_Mar11.pdf
- World Association of Medical Editors (WAME). Principles of Transparency and Best Practice in Scholarly Publishing. http://www.wame.org/about/principles-of-transparency-and-best-practice

Contents

Original Article

Investigation of the Na2(H2PO2)2 - Ba(H2PO2)2 - H2O Water-Salt Ternary System at Room Temperature **Hasan Erge, Hakan Turan, Ali Rıza Kul**Natural Science and Discovery, 2016; 2(3): 56-61



Natural Science and Discovery 2016; 2(3):56-61

Original Article

DOI: 10.20863/nsd.12774

Investigation of the $Na_2(H_2PO_2)_2$ - $Ba(H_2PO_2)_2$ - H2O Water-Salt Ternary System at Room Temperature

Hasan Erge¹, Hakan Turan¹, Ali Rıza Kul¹

Abstract

Objective: In this study, the solubility, density, conductivity and phase equilibria of the Na₂(H₂PO₂)₂-Ba(H₂PO₂)₂-H₂O ternary system located in the structure of the Na⁺, Ba²⁺, (H₂PO₂)⁻//H₂O quaternary reciprocal water-salt system were investigated using physicochemical analysis methods.

Material and Methods: Riedel-de Haen and Merck salts were used to investigate the solubility and phase equilibria of the Na2(H2PO2)2-Ba(H2PO2)2-H2O ternary water–salt system at room temperature

Results: It was determined that the $Na_2(H_2PO_2)_2$ -Ba $(H_2PO_2)_2$ -H₂O ternary water-salt system belongs to the simple eutonic system type and the compositions corresponding to the eutonic point, expressed as mass %, were 50.73, 0.53 and 48.74 (w/w %) for $Na_2(H_2PO_2)_2$, Ba $(H_2PO_2)_2$ and H_2O , respectively

Keywords: Na₂(H₂PO₂)₂-Ba(H₂PO₂)₂-H₂O Ternary Water-Salt System, Isothermic System, Density, Solubility, Conductivity

Introduction

"Physicochemical analysis", a term introduced by N. S. Kurnakov, based on various properties of a system (solubility, viscosity, density, conductivity, etc.), is one of the research methods used to reveal reciprocal interactions among compounds of the system in question (1)

Gibbs's phase rule, V. F. Alekseyev's reciprocal solubility of fluids (2), and I. F. Schrader's relationship between the melting points of solids, specific melting heats and solubility in fluids (2, 3), along with other studies, have played a major role in the development of the theoretical basis of physicochemical analysis.

To obtain hypophosphites in a simpler and more practical manner compare to physicochemical methods, research in the solubility and phase equilibria of A+, M++ / X-, (H_2PO_2) - // H_2O (A+= Na+, K+, NH₄+, etc.), (M++=Ba++, Mn++, Zn++, Ni++, etc.), and $(X-=Cl-, Br-, NO_3-, etc.)$ quaternary reciprocal water-salt systems carries a certain theoretical and practical importance (4, 3).

By investigating, through physicochemical analysis methods, the ternary, quaternary and quinary systems established for salts which several sea, lake and underground water sources contain, and proceeding from the basis of "Composition-Characteristic" diagrams, the acquisition, recovery and separation of a few valuable chemical substances have been realized (5).

In the present paper, the experimental results obtained at room temperature of the Na2(H2PO2)2 - Ba(H2PO2)2-H2O ternary water—salt system, which takes place within the structure of the Na+, Ba2+/Cl-, (H2PO2)-//H2O quaternary reciprocal water—salt system, and phase diagrams based on those results are shown.

Material and Methods

Riedel-de Haen and Merck salts were used to investigate the solubility and phase equilibria of the $Na_2(H_2PO_2)_2$ -Ba $(H_2PO_2)_2$ -H₂O ternary water—salt system at room temperature. The Ba $(H_2PO_2)_2$ salt was obtained purely through the below reaction and crystallized twice (6).

Received: 18-08-2016 **Accepted** 28-10-2016 **Available Online**: 15-11-2016

1 Yuzuncu Yil University, Faculty of Arts and Sciences, Dept of Chemistry, Van, TR



^{*} Corresponding Author: Hakan Turan E-mail: hakan_kimya@hotmail.com

 $2H_3PO_2 + BaCO_3$ $Ba(H_2PO_2)_2 + H_2O + CO_2 \uparrow$

The process of investigating the solubility and phases in a state of equilibrium in this ternary system was carried out using a special lens inserted into an electric thermostat. Analysis of the liquid phase was performed by determining the Ba⁺⁺, Na⁺, (H₂PO₂)⁻ ions found in solution. Of these ions, the Ba⁺⁺ ion was analyzed using complexometry (as well as the gravimetric method), while the (H₂PO₂)⁻ ion was determined using the spectrophotometric method (7).

Determination of the system's solid phase composition was carried out using Schreinemaker's dry residue method (8).

Results

During investigation of the solubility, density, conductivity and phase equilibria of the $Na_2(H_2PO_2)_2$ -Ba $(H_2PO_2)_2$ -H₂O ternary water–salt system at room temperature, 10 experimental data points per Ba $(H_2PO_2)_2$ -H₂O were determined until reaching the eutonic point in the direction of $Na_2(H_2PO_2)_2$, and 3 data points per $Na_2(H_2PO_2)_2$ - H₂O were determined until the eutonic point was reached in the direction of Ba $(H_2PO_2)_2$.

The experimental results obtained, relating to the compositions of the system's liquid phase and solid phase at equilibrium, are given in Table 1.

Table 1. The solubility of $Na_2(H_2PO_2)_2$ -Ba $(H_2PO_2)_2$ -H₂O ternary water—salt system and composition of the solid phases at equilibrium, at room temperature.

	Liquid Phase (Mass %)		Solid Resid	due (Mass %)	Composition of Solid Phase	
No	NaH ₂ PO ₂	Ba(H ₂ PO ₂) ₂	H ₂ O	NaH ₂ PO ₂	Ba(H ₂ PO ₂) ₂	
1	51.96	0.00	48.04	100.00	0.00	NaH ₂ PO ₂ , H ₂ O
2	51.07	0.32	48.61	73.24	0.26	NaH ₂ PO ₂ , H ₂ O
3	50.73	0.53	48.74	67.17	16.32	NaH_2PO_2 $H_2O + Ba(H_2PO_2)_2.H_2O$
4	50.73	0.53	48.74	48.31	28.62	NaH_2PO_2 $H_2O + Ba(H_2PO_2)_2.H_2O$
5	48.61	1.08	50.31	11.26	70.90	Ba(H ₂ PO ₂) ₂ .H ₂ O
6	38.92	1.49	59.59	9.47	72.53	$Ba(H_2PO_2)_2.H_2O$
7	33.49	1.60	64.91	6.47	74.53	Ba(H ₂ PO ₂) ₂ .H ₂ O
8	24.43	3.03	72.54	4.41	76.09	$Ba(H_2PO_2)_2.H_2O$
9	21.97	3.25	74.78	3.50	77.80	$Ba(H_2PO_2)_2.H_2O$
10	10.71	7.36	81.93	2.06	79.04	$Ba(H_2PO_2)_2.H_2O$
11	6.87	10.17	2.96	0.80	81.80	$Ba(H_2PO_2)_2.H_2O$
12	4.17	12.20	83.63	0.50	82.20	$Ba(H_2PO_2)_2.H_2O$
13	0.00	16.23	83.77	0.00	100.00	$Ba(H_2PO_2)_2.H_2O$

Table 2. Composition and change in solubility, density and conductivity of $Na_2(H_2PO_2)_2$ -Ba $(H_2PO_2)_2$ -H₂O ternary water—salt system at room temperature.

Liqui		id Phase (Mass %)		In 100 Mol Salt Mixture		H ₂ O Mol Count versus 100 Mol Salt	Density (kg.m ⁻³)	Conductivity (mS.cm ⁻¹)
No	NaH ₂ PO ₂	Ba(H ₂ PO ₂) ₂	H ₂ O	NaH ₂ PO ₂	Ba(H ₂ PO ₂) ₂			
1	51.96	0.00	48.04	100.00	0.00	904	1394	6480
2	51.07	0.32	48.61	99.58	0.42	927	1390	6360
3	50.73	0.53	48.74	99.31	0.69	933	1385	5960
4	50.73	0.53	8.74	99.31	0.69	933	1385	5960
5	48.61	1.08	50.31	98.55	1.45	997	1384	5900
6	38.92	1.49	59.59	97.53	2.47	1460	1383	5880
7	33.49	1.60	64.91	96.94	3.06	1837	1381	5860
8	24.43	3.03	72.54	92.44	7.56	2684	1380	5850
9	21.97	3.25	74.78	91.11	8.89	3032	1378	5810
10	10.71	7.36	81.93	68.82	31.18	5148	1360	5220
11	6.87	10.17	82.96	50.61	49.39	5976	1341	4400
12	4.17	12.20	83.63	34.14	65.86	6696	1316	3600
13	0.00	16.23	83.77	0.00	100.00	7656	1255	935

Based on the data given in Table 1, a phase diagram was constructed for the NaH₂PO₂-Ba(H₂PO₂)₂-H₂O ternary water–salt system using the Rozeboum method.

The results of the mathematical calculations as mol %, based on the composition of the NaH_2PO_2 - $Ba(H_2PO_2)_2$ - H_2O ternary water—salt system expressed as mass %, are shown in Table 3.

Table 3. Solubility of NaH₂PO₂-Ba(H₂PO₂)₂-H₂O ternary water–salt system at room temperature.

Liquid Phase (Mass %)			In 100 Mol Salt Mixture		H ₂ O Mol Count versus 100 Mol Salt	
No	NaH ₂ PO ₂	Ba(H ₂ PO ₂) ₂	H ₂ O	NaH ₂ PO ₂	Ba(H ₂ PO ₂) ₂	
1	51.96	0.00	48.04	100.00	0.00	904
2	51.07	0.32	48.61	99.58	0.42	927
3	50.73	0.53	48.74	99.31	0.69	933
4	50.73	0.53	48.74	99.31	0.69	933
5	48.61	1.08	50.31	98.55	1.45	997
6	38.92	1.49	59.59	97.53	2.47	1460
7	33.49	1.60	64.91	96.94	3.06	1837
8	24.43	3.03	72.54	92.44	7.56	2684
9	21.97	3.25	74.78	91.11	8.89	3032
10	10.71	7.36	81.93	68.82	31.18	5148
11	6.87	10.17	82.96	50.61	49.39	5976
12	4.17	12.20	83.63	34.14	65.86	6696
13	0.00	16.23	83.77	0.00	100.00	7656

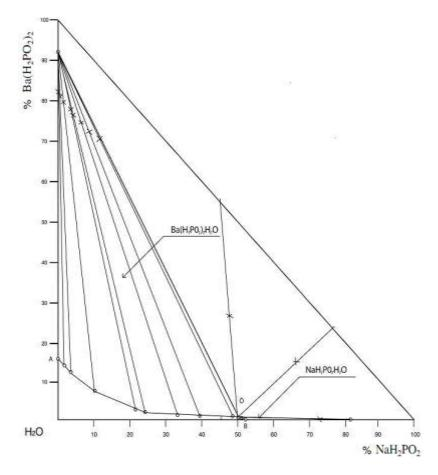


Figure 1. Solubility and phase equilibria diagram of NaH_2PO_2 -Ba $(H_2PO_2)_2$ -H₂O ternary water-salt system at room temperature (the Rozeboum method).

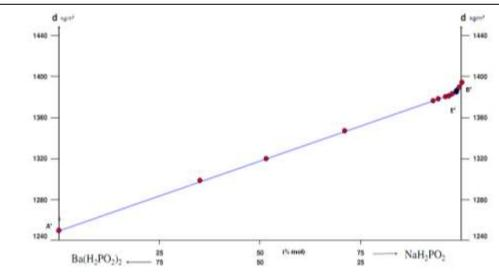


Figure 2. Yeneke – Le Chatelier diagram of the density of NaH₂PO₂-Ba(H₂PO₂)₂-H₂O ternary system.

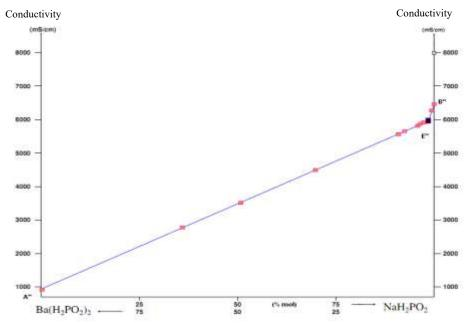


Figure 3. Yeneke – Le Chatelier diagram of the conductivity of NaH₂PO₂-Ba(H₂PO₂)₂-H₂O ternary system.

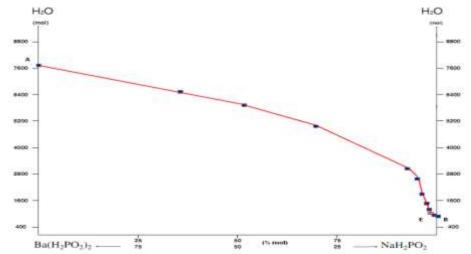


Figure 4. Solubility of NaH₂PO₂-Ba(H₂PO₂)₂-H₂O ternary water–salt system at room temperature using the Yeneke – Le Chatelier method.

Figure 5. Combined diagram of the three previous diagrams (Figures 2, 3 and 4) of NaH₂PO₂-Ba(H₂PO₂)₂-H₂O ternary water–salt system at room temperature.

50

Conclusion

According to the experimental results obtained from the NaH2PO2-Ba(H2PO2)2-H2O ternary water—salt system (Tables 1-3 and Figures 1-5), it was determined that the system belongs to the simple eutonic type.

Ba(H2PO2)2 ---

1588

The composition, expressed as mass %, of the eutonic point of the system investigated was found to be 50.73 for NaH2PO2, 0.53 for Ba(H2PO2)2, and 48.74 for H2O. NaH2PO2.H2O and Ba(H2PO2)2.H2O crystal hydrate were found to be in equilibrium with the liquid phase of the system at the eutonic point.

As seen in Table 1 and Figure 1, examination of the NaH2PO2.-Ba(H2PO2)2-H2O ternary system at room temperature shows that, when moving towards the Ba(H2PO2)2 corner of the triangle along the NaH2PO2-H2O curve, the reciprocal solubility of the NaH2PO2 salt decreased from 51.96% (the solubility of NaH2PO2 salt in pure water) to 50.73% (the solubility of NaH2PO2 salt at the eutonic point) under the influence of the Ba(H2PO2)2 salt added to the solution.

According to calculations from studying the NaH2PO2.-Ba(H2PO2)2-H2O ternary system at room temperature, when approaching the NaH2PO2 corner of the triangle along the Ba(H2PO2)2-H2O curve, the reciprocal solubility of the Ba(H2PO2)2 salt was

reduced from 16.23% (the solubility of Ba(H2PO2)2 salt in pure water) to 0.53% (the solubility of Ba(H2PO2)2 salt at the eutonic point) due to the influence of the NaH2PO2 salt added to the solution. In this case, it can be concluded that each salt reduced the other's solubilities at room temperature.

NaH,PO,

In studying of the NaH2PO2-Ba(H2PO2)2-H2O ternary system at room temperature it was found that, when moving in the direction of the Ba(H2PO2)2 corner of the triangle along the NaH2PO2 –H2O curve, the density of the liquid phase decreased from 1394 kg/m3 (the density of the saturated solution of the NaH2PO2 salt) to 1385 kg/m3 (the density of the liquid phase of the system at the eutonic point) with the addition of the Ba(H2PO2)2 salt to the system.

Study of the NaH2PO2-Ba(H2PO2)2-H2O ternary system at room temperature determined that,

proceeding along the Ba(H2PO2)2-H2O curve in the direction of the NaH2PO2 corner of the triangle, the density of the liquid phase increased from 1255 kg/m3 (the density of the saturated solution of the Ba($\rm H_2PO_2$)₂ salt) to 1385 kg/m3 (the density of the liquid phase of the system at the eutonic point) with the addition of the NaH₂PO₂ salt to the system.

At room temperature, the fact that the value of the density of the liquid phase of the NaH₂PO₂-

point is

Ba(H₂PO₂)₂-H₂O ternary system at the eutonic point is lower than the density of the saturated solution of the NaH₂PO₂ salt in pure water is related to the total salt content (NaH₂PO₂+Ba(H₂PO₂)₂) (which was dissolved at the eutonic point) of the system being less.

The experimental results obtained by investigating the conductivity of the liquid phase of the NaH2PO2-Ba(H2PO2)2-H2O ternary system at room temperature are shown in Table 2, and a diagram of the change in conductivity associated with the Ba(H2PO2)2 composition is shown in Figure 3.

Study of the NaH2PO2-Ba(H2PO2)2-H2O ternary water–salt system at room temperature showed that, advancing toward the Ba(H2PO2)2 corner of the triangle along the NaH2PO2- H2O curve, the conductivity of the liquid phase decreased from 6480 mS/cm (the conductivity of the saturated solution of the NaH2PO2 salt) to 5960 mS/cm (the conductivity of the liquid phase of the system at the eutonic point) with the addition of the Ba(H2PO2)2 salt to the system.

Study of the NaH2PO2-Ba(H2PO2)2-H2O ternary water—salt system at room temperature determined that, moving in the direction of the NaH2PO2 corner of the triangle along the Ba(H2PO2)2-H2O curve, the conductivity of the liquid phase increased from 935 mS/cm (the conductivity of the saturated solution of the Ba(H2PO2)2 salt) to 5960 mS/cm (the conductivity of the liquid phase of the system at the eutonic point) with the addition of the NaH2PO2 salt to the system.

In conclusion, in using physicochemical methods to research the NaH2PO2-Ba(H2PO2)2-H2O ternary water—salt system, it is critical that the analytical methods applied in the analysis of the compositions of the liquid and solid phases, as well as in other experimental work, and other be carried out as accurately as possible so that the results obtained are accepted as sound and trustworthy to a high degree (Figure 5).

Conflict of interest: The authors declare they have no potential conflicts of interest with respect to the research, authorship, and/or publication of this article, and declare study has ethical permissions if required.


Acknowledgement: Contribution of authors; HE, HT: Concept and design, HT: Data Analaysis, ARK: Statistical analysis, HT: Writing, HE, HT and ARK: Editing

References

- Özdek U. 2009. NaCl-Ba(H2PO2)2-H2O Üçlü Su-Tuz Sisteminin Oda Sıcaklığında İzotermik Yöntemle Çözünürlüğünün ve Faz Dengelerinin Araştırılması (unpublished master's thesis). YYÜ, Fen Bilimleri Enstitüsü, Van.
- Alişoğlu V. 1973. Potasyum ve Manganın Bromür ve Sülfatlarını İhtiva Eden Karşılıklı Su-Tuz Sisteminin Fizikokimyasal Araştırılması (doctoral thesis). Bakü.
- 3. Erge H, Adıgüzel V, Alişoğlu V. Study of the solubility İn Na–Ba–Cl–H2O, Na–Ba–H2PO2–H2O, Na–Cl–H2PO2–H2O, and Ba–Cl–H2PO2–H2O ternaries, and İn Na+, Ba2+/Cl–, (H2PO2)–//H2O reciprocal quaternary system at 0 °C. Elsevier. 2013; 344:13–18.
- Aliev VA, Velieva SM, 1985. Sodium chloride manganesehypophosphate-water system at 20-degrees-c. Zr. Neorg. Khim. 1985; 30:798-800.
- Adıgüzel V, Erge H, Alişoğlu V, Necefoğlu H. Study of the solubility, viscosity and density in Na+, Zn2+/Cl H2O, Na+ Zn2+ (H2PO2) H2O, Na+, Cl/(H2PO2) H2O, and Zn2+, Cl/(H2PO2) H2O ternary systems, and in Na+, Zn2+/Cl, (H2PO2) //H2O reciprocal quaternary system at 273.15 K. Elsevier. 2014; 75:35–44.
- 6. Erge H, Adıgüzel V, Kul AR, Karatay O, Yenigün A. BaCl2- Ba(H2PO2)2- H2O üçlü sisteminin 00C ve +250C'de çözünürlüğünün ve faz dengelerinin araştırılması. 25. Ulusal Kimya Kongresi, 27 Haziran-2 Temmuz 2011, Erzurum, Türkiye.
- Gülensoy H. Kompleksometrinin esasları ve kompleksometrik titrasyonlar kitabı, Türkiye Kimya Derneği Yayınları. 2003; 255: 126-131.
- Erge H, Adıgüzel V, Kul AR, Alişoğlu V. Na2Cl2/BaCl2/ Ba(H2PO2)2/ H2O sisteminin fizikokimyasal analizi. Kafkas Üniversitesi Fen Bilimleri Enstitüsü Dergisi. 2008; 1: 33-36.

Copyright © 2016 The Author(s); This is an open-access article distributed under the terms of the Creative Commons Attribution License (http://creativecommons.org/licenses/by/4.0), which permits unrestricted use, distribution, and reproduction in any medium, provided the original work is properly cited. All Rights reserved by international journal of Natural Science and Discovery





International Journal of Natural Science and Discovery Open Access Scientific Journal 2016, Vol.2, No.3

