

e-ISSN: 2146 - 9067

# International Journal of Automotive

**Engineering and Technologies** 

journal homepage:

https://dergipark.org.tr/en/pub/ijaet



Original Research Article

## The effects of walnut biodiesel- eurodiesel fuel mixtures on the performance and emissions of a diesel engine with common rail fuel system and their combustion characteristics



Hasan Aydoğan<sup>1</sup>, Abdullah Engin Özçelik<sup>2, \*</sup>, Mustafa Acaroğlu<sup>3</sup>

<sup>1, 2, 3, 4</sup>Faculty of Technology, Department of Mechatronics Engineering, Selcuk University, Konya, Turkey

ARTICLE INFO	ABSTRACT
1. 0000-0003-1404-6352	This study is intended to investigate the effects of biodiesel and eurodiesel mixtures, obtained from walnut oil by transesterification method, on engine
2.0000-0002-8646-0950	performance in a four-stroke, four-cylinder, water-cooled with common rail fuel
3. 0000-0001-9936-5277	system. 7% biodiesel - 93% eurodiesel (B7), 10% biodiesel - 90% eurodiesel (B10) mixtures were prepared with the fuels obtained from the walnut oil by
Doi: 10.18245/ijaet.782308	transesterification method. Later, B7, B10 and eurodiesel (B0) were used as a fuel
* Corresponding author eozcelik@selcuk.edu.tr	in diesel engine. In the tests, the engine compression rates of the eurodiesel fuel and biodiesel mixtures were close to each other in all engine rpms. Looking at the average values in the results obtained, it is seen that the highest engine torque value is measured in the range of 2000 - 2500 rpm. Again, in eurodiesel use, the highest engine torque values were measured as 185 Nm. When B7 and B10 fuels
Received: Agu 18, 2020 Accepted: Dec 20, 2020	were used at the same engine rpm, the engine torque was measured as 165 Nm. As the engine speed increased, it was observed that B7 fuel consumption values were the lowest and the eurodiesel values were the highest. In case of using biodiesel mixtures, it was observed that fuel consumption increased slightly checked to eurodiesel fuel.
Published by Editorial Board Members of IJAET	When the exhaust emission values were examined, it was seen that the CO emission value was 28% lower than Eurodiesel in B10 fuel, the highest value in CO2 emission was in B10 fuel, HC emission was in Eurodiesel fuel with an
© This article is distributed by Turk Journal Park System under the CC 4.0 terms and conditions.	increase rate of more than 50% and the highest NOx value was in B10 fuel. In all cycles, the highest cylinder pressure values were obtained in eurodiesel fuel mixture. Maximum in-cylinder pressure value was obtained as 72 bar in Eurodiesel fuel at 2500 rpm. In the same cycle, 71 and 68 bar in-cylinder pressure values were obtained for B10 and B7 fuels. At 4000 rpm, in-cylinder pressure values were obtained as 80, 77 and 75 bar, respectively, for diesel fuel, B10 and B7 fuel mixtures.
	Keywords: Biodiesel, walnut oil, eurodiesel, common rail, emissions

#### **1. Introduction**

The consumption of fossil fuels causes the release of some substances harmful to the environment and human health [1-3]. The

spread of these substances into the environment causes not only damages in a certain region such as water and air pollution, but also climatic changes that have a global impact, and most importantly, global warming [4-7]. For this reason, some restrictions have been imposed on the states with agreements involving the whole world and efforts have been made to reduce emissions [8]. As an example, countries that signed the Kyoto Protocol, which came into force on 11 December 1997, stated in 2012 that they would reduce their emission values below the 1990 values [9].

Biodiesel is a type of fuel produced from vegetable or animal oils that can work on all unmodified diesel engines. Biodiesel can be produced from plants such as soybean seed, sunflower, rape seed, coconut and hemp. Biodiesel is also produced from used oils in restaurants, dining halls or homes [8, 10-14]. In addition, biodiesel has a good lubricating property compared to diesel fuel, high cetane number for good ignition, high flash point and low sulfur content [15]. The disadvantages are that it causes some increase in NOx emission with very high viscosity, high pour point, low calorific value [16,17].

Walnut, one of the oldest types of nuts cultivated in the world, is grown in many provinces of Turkey. In this context, our country is one of the most important countries in the world in walnut production. According to 2017 data, Turkey produced 210 thousand tons of walnut. 5.20% of world walnut production is carried out in Turkey [18].

Walnut is a versatile plant that can grow naturally in our country, where fruit, as well as timber, leaf and green shells can be evaluated. Turkey is one of the countries of walnut plant [19]. It is reported that walnut tree presence and production in Anatolia dates back at least 3000 years and even moved to other growing areas in the world. Walnut trees are considered to be great in many regions of Turkey and festivals are held in its name. Walnut is a long-lasting plant and can be grown in every region of our country. Unlike other types of fruits, the ability to produce fruit without vaccination is the main reason that walnut is a widely grown fruit. In addition, the value of timber has also been a factor in the widespread nature of walnut cultivation in Anatolia [18-20].

Walnut cultivation is easily becoming widespread, as the climate and soil requirements of the walnut vary between wide borders. With the increase in the interest of the private sector in cultivation and the increase in the number of

walnut trees that have given fruit in recent years, this plant gains more importance in our country. The development of the alternative medicine sector and the emergence of the positive effects of walnuts on health in this context and the green shells of walnuts are a versatile plant that is used in the paint industry, the fruit in the food and furniture sector, and the oil in the cosmetics sector. Providing state incentives for the establishment of closed gardens in the cultivation of walnuts and making efforts to increase its exports have increased the interest in this plant in our country [18]. For these reasons, it has become important to investigate the production of biodiesel from walnut oil and its effects on diesel engines.

Studies on biodiesel mixtures in engines with common rail fuel system are quite new. The number of studies on walnut biodiesel is very low. In this study, it is aimed to investigate the effects of biodiesel and eurodiesel mixtures on engine performance in a four-stroke, fourcylinder, water-cooled engine accompanied by common rail fuel system. The results were compared and evaluated with each other.

## 2. Material and Method

The biodiesel fuel used in this research was made from walnut oil using transesterification method. Transesterification is the process by which a triglyceride molecule reacts in the presence of an alcohol and catalyst to produce glycerine and fatty acid alkyl esters. The physical properties of walnut biodiesel and eurodiesel are shown in table 1. When the fuel properties of the walnut biodiesel were obtained from the transesterification process, compared to TS EN 14214 and ASTM standards, the density, viscosity, water content, copper strip corrosion were within the limit values in biodiesel fuel. CFPN (Filter Plugging Point in Cold) could not maintain the limit value for the winter season in blended fuels. Its calorific value was 14.52% lower than eurodisiel. Two different mixtures are discussed in the volumetric mixture. Mixture ratios have been chosen depending on the developments in today's EU, biodiesel standards in the world and the effects of mixtures on performance and emissions [21]. These are, 100% Eurodiesel, 7% Biodiesel + 93% Eurodiesel, 10 % Biodiesel + 90% Eurodiesel.

	Specifications	Walnut Biodiesel	Eurodiesel
	Density (gr/m <sup>3</sup> )	0,893	0,827
	Viscosity (mm <sup>2</sup> /s)	5,23	2,82
	CFPN (°C)	-3	-20
	Calorie Value (MJ/kg)	40,6	47,5
	Water Content (mg/kg) PH	166,68 5,5	8,8 6
	Copper Rod Corrosion	1a	1a
<ol> <li>Turbo charg</li> <li>Test engine</li> </ol>	ged 6. Control I 7. Charging 8. Precision	Board 10. O g Amplifier 11. A n Scales	el Tank rifice Plate VL In-cylinder pressure gauge
<ol> <li>Turbo charg</li> <li>Test engine</li> </ol>	ged 6. Control I 7. Charging 8. Precision <b>Fig</b>	Board 10. O g Amplifier 11. A n Scales are 1. Test Set up	rifice Plate VL In-cylinder pressure gauge
2. Turbo charg 3. Test engine 4. Clutching	ged 6. Control I 7. Charging 8. Precision	Board 10. O g Amplifier 11. A a Scales <b>ure 1.</b> Test Set up	rifice Plate VL In-cylinder pressure gauge used in the study
<ol> <li>Turbo charş</li> <li>Test engine</li> <li>Clutching</li> <li>Engine</li> </ol>	ged 6. Control I 7. Charging 8. Precision <b>Fig</b> <b>Table 2</b> . Technical charac	Board 10. O g Amplifier 11. A n Scales ure 1. Test Set up eteristics of the engine 1.9	rifice Plate VL In-cylinder pressure gauge used in the study <b>MultiJet diesel</b>
<ol> <li>Turbo charş</li> <li>Test engine</li> <li>Clutching</li> <li>Engine</li> <li>Number of a Cylinder vo</li> </ol>	ged 6. Control I 7. Charging 8. Precision <b>Fig</b> <b>Table 2</b> . Technical charact cylinders and their placeme lume (cc)	Board 10. O g Amplifier 11. A n Scales ure 1. Test Set up eteristics of the engine 1.9	rifice Plate VL In-cylinder pressure gauge used in the study MultiJet diesel row, transverse ahead 1910
2. Turbo charş 3. Test engine 4. Clutching Engine Number of o Cylinder vo Compressio	ged 6. Control I 7. Charging 8. Precision <b>Figu</b> <b>Table 2</b> . Technical charact cylinders and their placeme lume (cc) n ratio	Board 10. O g Amplifier 11. A n Scales ure 1. Test Set up eteristics of the engine 1.9	rifice Plate VL In-cylinder pressure gauge used in the study MultiJet diesel row, transverse ahead 1910 18.5 : 1
2. Turbo charş 3. Test engine 4. Clutching Mumber of 6 Cylinder vo Compressio Maximum F	ged 6. Control I 7. Charging 8. Precision <b>Figu</b> <b>Table 2</b> . Technical charact cylinders and their placeme lume (cc) n ratio Engine power kW - rpm	Board 10. O g Amplifier 11. A n Scales ure 1. Test Set up eteristics of the engine 1.9	rifice Plate VL In-cylinder pressure gauge used in the study MultiJet diesel row, transverse ahead 1910 18.5 : 1 77 - 4000
2. Turbo charg 3. Test engine 4. Clutching Mumber of Cylinder vo Compressio Maximum F Maximum r	ged 6. Control I 7. Charging 8. Precision <b>Fig</b> <b>Table 2</b> . Technical charact cylinders and their placeme lume (cc) n ratio Engine power kW - rpm noment Nm - rpm	Board       10. O         g Amplifier       11. A         n Scales       11. A         ure 1. Test Set up       11. A         exteristics of the engine       11. A         teristics of the engine       11. A         n t       4, single	rifice Plate VL In-cylinder pressure gauge used in the study MultiJet diesel row, transverse ahead 1910 18.5 : 1 77 - 4000 200 - 1750
2. Turbo charş 3. Test engine 4. Clutching Mumber of 6 Cylinder vo Compressio Maximum F	ged 6. Control I 7. Charging 8. Precision <b>Fig</b> <b>Table 2</b> . Technical charact cylinders and their placeme lume (cc) n ratio Engine power kW - rpm noment Nm - rpm	Board 10. O g Amplifier 11. A n Scales are 1. Test Set up eteristics of the engine 1.9 nt 4, single	rifice Plate VL In-cylinder pressure gauge used in the study MultiJet diesel row, transverse ahead 1910 18.5 : 1 77 - 4000 200 - 1750 ontrolled Common Rail type
<ol> <li>Turbo charg</li> <li>Test engine</li> <li>Clutching</li> <li>Engine</li> <li>Number of a Cylinder vo Compressio Maximum F Maximum r Fuel system</li> </ol>	ged 6. Control I 7. Charging 8. Precision <b>Fig</b> <b>Table 2</b> . Technical charact cylinders and their placeme lume (cc) n ratio Engine power kW - rpm noment Nm - rpm	Board 10. O g Amplifier 11. A n Scales ure 1. Test Set up eteristics of the engine 1.9 nt 4, single Electronically co MultiJet direct in	rifice Plate VL In-cylinder pressure gauge <b>MultiJet diesel</b> row, transverse ahead 1910 18.5 : 1 77 - 4000 200 - 1750 ontrolled Common Rail type jection, turbo and intercooler
<ol> <li>Turbo charg</li> <li>Test engine</li> <li>Clutching</li> <li>Engine</li> <li>Number of a Cylinder vo Compressio</li> <li>Maximum F Maximum r Fuel system</li> <li>Ignition</li> </ol>	ged 6. Control I 7. Charging 8. Precision <b>Fig</b> <b>Table 2</b> . Technical charact cylinders and their placeme lume (cc) n ratio Engine power kW - rpm noment Nm - rpm	Board 10. O g Amplifier 11. A n Scales ure 1. Test Set up eteristics of the engine 1.9 nt 4, single Electronically co MultiJet direct in	rifice Plate VL In-cylinder pressure gauge used in the study MultiJet diesel row, transverse ahead 1910 18.5 : 1 77 - 4000 200 - 1750 ontrolled Common Rail type
<ol> <li>Turbo charg</li> <li>Test engine</li> <li>Clutching</li> <li>Engine</li> <li>Number of a Cylinder vo Compressio</li> <li>Maximum F Maximum r Fuel system</li> <li>Ignition</li> </ol>	ged 6. Control I 7. Charging 8. Precision <b>Fig</b> <b>Table 2.</b> Technical charact cylinders and their placeme lume (cc) n ratio Engine power kW - rpm noment Nm - rpm	Board 10. O g Amplifier 11. A n Scales ure 1. Test Set up eteristics of the engine 1.9 nt 4, single the MultiJet direct in c	rifice Plate VL In-cylinder pressure gauge MultiJet diesel row, transverse ahead 1910 18.5 : 1 77 - 4000 200 - 1750 ontrolled Common Rail type ijection, turbo and intercooler ompressional 82 x 90.4
<ol> <li>Turbo charg</li> <li>Test engine</li> <li>Clutching</li> <li>Engine</li> <li>Number of a Cylinder vo Compressio</li> <li>Maximum F Maximum r Fuel system</li> <li>Ignition</li> </ol>	ged 6. Control I 7. Charging 8. Precision <b>Fig</b> <b>Table 2.</b> Technical charac cylinders and their placeme lume (cc) n ratio Engine power kW - rpm noment Nm - rpm	Board 10. O g Amplifier 11. A n Scales are 1. Test Set up eteristics of the engine 1.9 nt 4, single Electronically co MultiJet direct in c acteristics of the engine	rifice Plate VL In-cylinder pressure gauge <b>MultiJet diesel</b> row, transverse ahead 1910 18.5 : 1 77 - 4000 200 - 1750 ontrolled Common Rail type ijection, turbo and intercooler ompressional 82 x 90.4 <u>e dynamometer</u>
<ol> <li>Turbo charg</li> <li>Test engine</li> <li>Clutching</li> <li>Engine</li> <li>Number of a Cylinder vo Compressio</li> <li>Maximum F Maximum r Fuel system</li> <li>Ignition</li> </ol>	ged       6. Control I         7. Charging       8. Precision         8. Precision       Figure         Table 2. Technical charact       1000000000000000000000000000000000000	Board 10. O g Amplifier 11. A h Scales are 1. Test Set up exeristics of the engine 1.9 nt 4, single Electronically co MultiJet direct in c acteristics of the engine BT-190	rifice Plate VL In-cylinder pressure gauge <b>MultiJet diesel</b> row, transverse ahead 1910 18.5 : 1 77 - 4000 200 - 1750 ontrolled Common Rail type tjection, turbo and intercooler ompressional 82 x 90.4 e dynamometer FR
Number of a Cylinder vo Compressio Maximum F Maximum r Fuel system Ignition	ged       6. Control I         7. Charging       8. Precision         8. Precision       Figure         Table 2. Technical charact       1000000000000000000000000000000000000	Board 10. O g Amplifier 11. A h Scales are 1. Test Set up eteristics of the engine 1.9 nt 4, single Electronically co MultiJet direct in c acteristics of the engine BT-190 gine power 100 kW	rifice Plate VL In-cylinder pressure gauge <b>MultiJet diesel</b> row, transverse ahead 1910 18.5 : 1 77 - 4000 200 - 1750 ontrolled Common Rail type jection, turbo and intercooler ompressional 82 x 90.4 e dynamometer FR

Table 1. Physical properties of walnut biodiesel and eurodiese

With these mixtures, the tests were carried out with common rail injection system on engine. The test setup used in these tests can be seen in Figure 1. Test engine is a 4 cylinder, turbocharged and intercooler diesel engine with common rail type fuel injection system. The technical properties of engine are given in table

2. Technical characteristics of the engine dynamometer device used in this study can be seen in table 3.

Experiments were carried out at full throttle at different engine speeds. Previously from operation the tests, engine was warmed up to operating heat.

#### 3. Result and Discussion

Figure 2 shows the changes of engine power of eurodiesel fuel and biodiesel mixture fuels depending on engine rpm used in diesel engines. Engine power values characteristically increase in the use of eurodiesel and biodiesel fuel mixtures due to the increase in engine speed. The highest engine power values in entire fuels were achieved in the range of 2000-3000 rpm. In mostly, engine power amount in eurodiesel use at all speeds of the engine were high.

The engine power of biodiesel fuel mixtures were found to be approximately 10% lower than the eurodiesel values. When similar studies are examined, the combustion rate slows down due to the low lower heating value of biodiesel. In addition, kinematic viscosity and the high density of biodiesel and its blends reduce the combustion efficiency and slows down the fuelair mixture speed. Since the oxygen content of improves biodiesel fuels combustion characteristics, it can be showed that it keeps performance characteristics engine at а reasonable level according to its eurodiesel fuel. The main reason for the difference in engine power values of mixed fuels, especially after 2500 rpm, is the lower calorific value of biodiesel compared to euroldiesel fuel. It is seen that the values are compatible with the studies by Kan et al., Nautiyal et al. and Mairizal et al. [8, 12, 22].

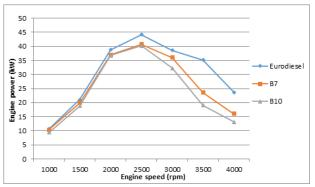


Figure 2. Changes of engine power values according to engine speed

Figure 3 shows the change of engine torque values according to engine rpm. Looking at the average values, it is seen that the highest engine torque value is measured in the range of 2000 - 2500 rpm. When the graph is inspected, it is seen that the highest engine torque values are measured as 185 Nm in eurodiesel use.

When using B7 and B10 fuels at the same engine

rpm, engine torque value was measured as 165 Nm. As the engine speed increased, it was observed that the values in B7 fuel use were lowest and the eurodiesel values were highest. Because of to the low lower heating value of the biodiesel, low values occur in torque as well as in engine power. The results obtained were similar to other studies [22-26].

When the obtained results are compared with the previous studies using different biodiesel, though there are deviations, it is observed that these deviations are due to the experimental conditions. engine properties and the characteristics of the biodiesel used [27]. These deviations are acceptable [28]. Especially since the effect of fuel on engine power and the torque to be developed by the engine makes more sense in terms of comparing the results, the fact that the values found are similar to those in the literature is an indicator that the mixtures are selected correctly [29, 30].

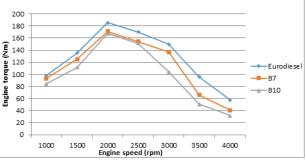


Figure 3. Changes of engine torque values according to engine speed

Figure 4 shows the changes in specific fuel consumption depending on engine speed. As be seen, the lowest specific fuel can consumption was achieved in all fuels in the range of approximately 2000-2500 rpm. When the chart is examined, it is seen that the lowest values are in eurodiesel use. Specific fuel values were approximately 25% higher when using biodiesel mixtures. Due to the low lower heating value of biodiesel mixtures, sending more fuel from the pump to obtain the power close to eurodiesel fuel causes increases in specific fuel consumption. Similar results were obtained with reported various studies by another researcher.

The specific fuel consumption is an important indication that the experiments are carried out correctly to be in line with the values found for engine power and torque. It is already a known feature that the specific fuel consumption in biodiesel mixtures is higher than diesel fuel since the calorific value of biodiesel fuel is lower compared to diesel fuel [23, 25, 31, 33].

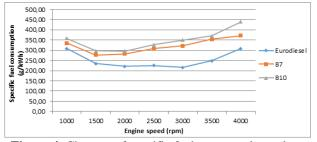


Figure 4. Changes of specific fuel consumption values according to engine speed

The main reason for the presence of CO among combustion products is insufficient oxygen or lack of complete combustion. In Figure 5, the change of CO% values in the exhaust gases according to engine speed is given. When the graph is analyzed, it is seen that as the engine speed increases, the amount of CO also increases. It is observed that CO values decrease more than 28% in B10 fuel use. The most important reasons for the decrease are the presence of oxygen in the molecular structure of biodiesel fuels and the higher air excess coefficients compared to diesel fuel during use in the engine. These two factors were effective in CO<sub>2</sub> conversion by oxidizing CO emissions during combustion.

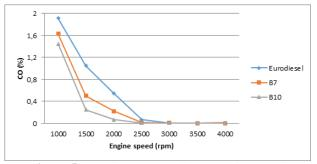


Figure 5. CO change according to engine speed

The change of  $CO_2$  values in exhaust gases according to engine speed is included in figure 6. Increased  $CO_2$  in exhaust gases indicates a good burn.  $CO_2$  emissions increased by up to 14% with the use of biodiesel and Eurodiesel mixtures.  $CO_2$  among exhaust products is an important parameter since it expresses complete combustion. The reason for the high CO2 emission in biodiesel blends and B10 fuel is the presence of oxygen in the biodiesel fuel and the higher air excess coefficients compared to the diesel fuel. Similar results were obtained in the studies by another researcher [6-8, 23].

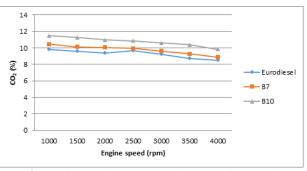


Figure 6. CO<sub>2</sub> change according toengine speed

HC refers to unburned fuel [32, 33, 34]. Figure 7 shows the change of HC values according to different engine speeds when using biodieseleurodiesel mixtures. The lowest HC value was measured in the use of B7-B10 fuel. HC values decreased more than 50% in the use of biodiesel fuel. The reason for the formation of hydrocarbons among unburned products is that the fuel does not oxidize or is semi-oxidized due to the fuel not reaching the ignition temperature or insufficient. Shortly, HC emission refers to unburned fuel.

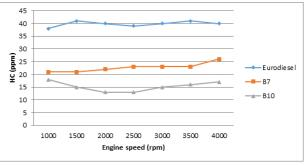


Figure 7. HC change according to engine speed

Figure 8 shows the change of NOx values according to engine rpms. The highest NOx values were measured using B10 fuel. NOx values increase up to 30% in the use of this fuel. The high temperature resulting from the combustion of the fuel in the engine creates nitrogen oxides by combining the nitrogen in the air with oxygen. In addition, as the combustion time of fast-igniting fuels increases, NOx levels increase. Depending on the oxygen content of biodiesel fuels, NOx emissions may increase compared to diesel fuel values. Because oxygen increases the combustion efficiency, the temperature at the end of the combustion increases and it can be effective in the oxidation of nitrogen gas to NOx emissions. Similar results were obtained in the studies with reported various studies by another researcher [2, 6, 11, 13, 23].

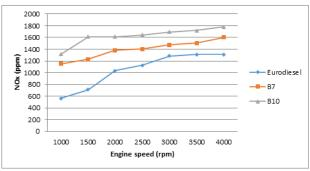


Figure 8. NO<sub>x</sub> change according to engine speed

When the emission values are analyzed, it can be seen that  $CO_2$ , CO, HC and smoke emission mixtures provide a serious decrease up to 2000-2500 rpm ranges in which the maximum torque value is obtained compared to diesel fuel. In NOx emissions, due to the chemical structure of the biodiesel, an increase is observed in biodiesel mixtures up to 2500 rpm. After this value, it shows a stabilization even if it is more than diesel fuel. This is already anticipated [38-43].

Combustion characteristics were examined with the values obtained from the in-cylinder pressure sensor. As a result of the combustion of the fuel, the distribution of the mechanical loads occurring in any cylinder in an internal combustion engine according to the crank angle is expressed by the cylinder gas pressure curves [35]. In the in-cylinder pressure measurement, the data were recorded for 120 cycles at every 0.5 degree of the crankshaft and their arithmetic averages were taken. In-cylinder gas pressures of the engine used in the experiment were measured at 2500 and 4000 rpm, which are the maximum torque and speeds close to the maximum power used in cycles. Figure 9 and Figure 10 show the variation of in-cylinder gas pressure values of different engine speeds according to the crank angle [44, 45].

When we look at the in-cylinder pressure values, peak cylinder pressure values at 2500 and 4000 rpm revolutions occurred at approximately the same crank angle, after top dead center (ATDC) 100. When the figure is examined, the maximum in-cylinder pressure value was obtained as 72 bar in Eurodiesel fuel at 2500 rpm. In the same cycle, 71 and 68 bar in-cylinder pressure values were obtained for B10 and B7 fuels.

At 4000 rpm, the in-cylinder pressure values were obtained as 80, 77 and 75 bar in eurodiesel, B10 and B7 fuel mixtures, respectively. In addition, even though the highest cylinder pressure values were obtained in eurodiesel fuel mixture at all revs, the maximum cylinder pressure values for all tested fuels are close to each other.

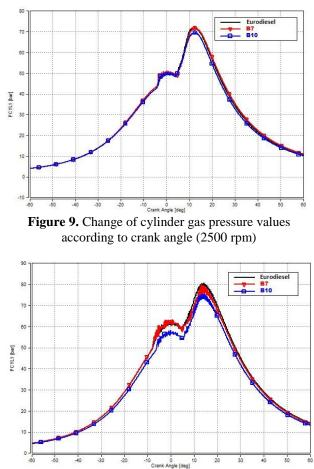


Figure 10. Change of cylinder gas pressure values according to crank angle (4000 rpm)

#### 4. Conclusions

In this study, biodiesel produced from walnut oil and eurudiesel fuels were used. Biodiesel fuel mixture obtained with Eurodiesel fuel and B7 and B10 blends were prepared. Biodiesel fuel mixtures were used separately in the engine with common rail type fuel system without any changes. The engine performance and emission characteristics of these fuels were tested at different engine speeds and under full load. In accordance with the experimental results, engine performance and emission change graphs of each fuel were get and these graphs were compared with everyone.

When biodiesel is used, the main factor in the changes observed in engine performance is that the calorific value of the fuel is lower than eurodiesel fuel. Engine power has increased as the oxygen contained in biodiesel improves the

oxidation of the fuel under partial load conditions. While the changes in emission values are in harmony with the reference fuel eurodiesel in terms of the emissions produced by alternative fuels, they create differences in the rate of increase and decrease. Since the engine used in the experiments keeps the fuel under very high pressure thanks to the Common-rail fuel system, HC emissions are lower than other fuels compared to eurodiesel fuel. At the same time, other fuels were lower in CO and CO<sub>2</sub> emissions compared to eurodiesel fuel. In the use of biodiesel, there has been an increase in the amount of NOx and O<sub>2</sub> in the exhaust gases due to the presence of oxygen in the fuel content. In this study, it was seen that the amount of NOx in the exhaust gases was mostly in B100 fuel.

As a result, since biodiesel and its blends have a higher viscosity and a lower ignition delay, combustion is lower at low speed and faster at high speed. In addition, combustion was rapid, as fuel evaporation would be easier with the increase of air speed at high revs. As a result, the amount of burning mass increased. The amount of mass burned is greater than that of biodiesel compared to diesel fuel. This is because the evaporation of biodiesel is lower than that of diesel. Another reason is that biodiesel burns faster than mineral diesel, due to its high oxygen content.

The use of biodiesel produced from walnut oil and its mixtures with eurodiesel fuel as an alternative fuel in diesel engines will be effective in reducing foreign dependency in energy. It will also contribute to the creation of new work areas. As a result, the use of vegetable oil and waste vegetable oil as an alternative fuel for diesel engines has a positive effect on both the environment and the economy.

## Acknowledgements

This work was supported by the Scientific Research Council (BAP - Grant number = 15401177) of Selçuk University.

## 5. References

1. Ambat I., Srivastava V., Sillanpää M. Recent advancement in biodiesel production methodologies using various feedstock: A review. Renewable and Sustainable Energy Reviews, 90, 356-369, 2018. 2. Çelebi K., Uludamar E., Özcanlı M. Evaluation of fuel consumption and vibration characteristic of a compression ignition engine fuelled with high viscosity biodiesel and hydrogen addition. International Journal of Hydrogen Energy, 42(36), 23379-88, 2017

3. Singh D., Sharma D., Soni S.L., Sharma S., Sharma P.K., Jhalani A. A review on feedstocks, production processes, and yield for different generations of biodiesel. Fuel, 262, 11553-64, 2020

4. Daud N.M., Sheikh Abdullah S.R., Abu Hasan H., Yaakob Z. Production of biodiesel and its wastewater treatment technologies: A review. Process Safety and Environmental Protection, 94, 487-508, 2015.

5. Demirbas A. Relationships derived from physical properties of vegetable oil and biodiesel fuels. Fuel, 87(8-9), 1743-1748, 2008 6. Heidari-Maleni A., Mesri Gundoshmian T., Jahanbakhshi A., Ghobadian B. Performance improvement and exhaust emissions reduction in diesel engine through the use of graphene quantum dot (GQD) nanoparticles and ethanolbiodiesel blends. Fuel, 267, 117116-24, 2020.

7. Huang Y., Li Y., Han X., Zhang J., Luo K., Yang S., et al. Investigation on fuel properties and engine performance of the extraction phase liquid of bio-oil/biodiesel blends. Renewable Energy, 47, 1990-2002, 2020.

8. Kan X., Wei L., Li X., Li H., Zhou D., Yang W., et al. Effects of the three dual-fuel strategies on performance and emissions of a biodiesel engine. Applied Energy. 262, 114542, 2020.

9. Miyamoto M., Takeuchi K. Climate agreement and technology diffusion: Impact of the Kyoto Protocol on international patent applications for renewable energy technologies. Energy Policy, 129, 1331-1338, 2019.

10. Khounani Z., Hosseinzadeh-Bandbafha H., Nizami A.S., Sulaiman A., Goli S.A.H., Tavassoli-Kafrani E., et al. Unlocking the potential of walnut husk extract in the production of waste cooking oil-based biodiesel. Renewable and Sustainable Energy Reviews, 119, 109588, 2020.

11. Knothe G., Razon L.F. Biodiesel fuels. Progress in Energy and Combustion Science, 58,36-59, 2017.

12. Mairizal A.Q., Awad S., Priadi C.R.,

Hartono D.M., Moersidik S.S., Tazerout M., et al. Experimental study on the effects of feedstock on the properties of biodiesel using multiple linear regressions. Renewable Energy, 145, 375-381, 2020.

13. Mirhashemi F.S., Sadrnia H.  $NO_x$  emissions of compression ignition engines fueled with various biodiesel blends: A review. Journal of the Energy Institute, 93(1), 129-51, 2020.

14. Moser B.R. Preparation of fatty acid methyl esters from hazelnut, high-oleic peanut and walnut oils and evaluation as biodiesel. Fuel, 92(1), 231-238, 2012.

15. Gürbüz H. Analysis of the effects of multiple injection strategies with hydrogen on engine performance and emissions in diesel engine. International Journal of Hydrogen Energy, 45 (51),27969-27978, 2020.

16. Rakopoulos D.C. Heat release analysis of combustion in heavy-duty turbocharged diesel engine operating on blends of diesel fuel with cottonseed or sunflower oils and their biodiesel. Fuel, 96, 524-34, 2012.

17. Roy M.M., Wang W., Bujold J. Biodiesel production and comparison of emissions of a DI diesel engine fueled by biodiesel–diesel and canola oil–diesel blends at high idling operations. Applied Energy, 106, 198-208, 2013.

Ketenci C.K., Bayramoglu Z.
 Türkiye'de Ceviz Üretiminin Rekabet Analizi.
 Türk Tarım ve Doğa Bilimleri Dergisi, 5(3),
 339-47, 2018.

19. Ercisli S., Sayinci B, Kara M., Yildiz C., Ozturk I. Determination of size and shape features of walnut (Juglans regia L.) cultivars using image processing. Scientia Horticulturae, 133, 47-55, 2012.

20. Gecgel U., Gumus T., Tasan M., Daglioglu O., Arici M. Determination of fatty acid composition of  $\gamma$ -irradiated hazelnuts, walnuts, almonds, and pistachios. Radiation Physics and Chemistry, 80(4), 578-81, 2011.

21. Piloto-Rodríguez R., Díaz Y., Melo-Espinosa E.A., Sánchez-Borroto Y., Goyos L., Canoira L., et al. Conversion of fatty acid distillates into biodiesel: engine performance and environmental effects. Energy Sources, Part A: Recovery, Utilization, and Environmental Effects, 42(4), 387-98, 2020.

22. Nautiyal P., Subramanian K.A., Dastidar

M.G., Kumar A. Experimental assessment of performance, combustion and emissions of a compression ignition engine fuelled with Spirulina platensis biodiesel. Energy, 193, 116861, 2020

23. Kahraman A., Ciniviz M., Örs İ., Oğuz H. The Effect on Performance and Exhaust Emissions of Adding Cotton Oil Methyl Ester to Diesel Fuel. International Journal of Automotive Engineering and Technologies, 5(4), 148-54, 2016.

24. Saravanan A., Murugan M., Sreenivasa Reddy M., Parida S. Performance and emission characteristics of variable compression ratio CI engine fueled with dual biodiesel blends of Rapeseed and Mahua. Fuel, 263, 116751, 2020 25. Singh M, Sandhu S.S. Performance, emission and combustion characteristics of multi-cylinder CRDI engine fueled with argemone biodiesel/diesel blends. Fuel, 265, 117024, 2020.

26. Ogunkunle O., Ahmed N.A. A review of global current scenario of biodiesel adoption and combustion in vehicular diesel engines. Energy Reports, 5, 1560-1579, 2019.

27. Shahid E.M., Jamal Y. Production of biodiesel: A technical review. Renewable and Sustainable Energy Reviews, 15(9), 4732-4745, 2011.

28. Gozmen Şanli B., Uludamar E., Özcanli M. Evaluation of energetic-exergetic and sustainability parameters of biodiesel fuels produced from palm oil and opium poppy oil as alternative fuels in diesel engines. Fuel, 258, 116116, 2019.

29. Çelebi K., Uludamar E., Tosun E., Yıldızhan Ş., Aydın K., Özcanlı M. Experimental and artificial neural network approach of noise and vibration characteristic of an unmodified diesel engine fuelled with conventional diesel, and biodiesel blends with natural gas addition. Fuel, 197, 159-173, 2017.

30. Ganesan s, Rathinam S., Sajin J.B., Ganesan S., Yuvarajan D. Performance and emission study on the effect of oxygenated additive in neat biodiesel fueled diesel engine. Energy Sources, Part A: Recovery, Utilization, and Environmental Effects, 41(16), 2017-2027, 2018.

31. Roh H.G., Lee D., Lee C.S. Impact of DME-biodiesel, diesel-biodiesel and diesel fuels on the combustion and emission reduction

characteristics of a CI engine according to pilot and single injection strategies. Journal of the Energy Institute, 88(4), 376-385, 2015.

32. Singh D., Sharma D., Soni S.L., Sharma S., Kumari D. Chemical compositions, properties, and standards for different generation biodiesels: A review. Fuel, 253, 60-71, 2019.

33. Ahmadi M.A., Mostafaei M., Najafi G., Rabbani H. Effect of nano-additives blended diesel-biodiesel on performance and emissions of CI engine in the presence of magnetic field. Energy Sources, Part A: Recovery, Utilization, and Environmental Effects, 0-0, 1-21, 2019

34. Mei D., Sun C., Gu M., Zhang Q., Yuan Y. Physical and chemical properties and thermogravimetric performance of hydrogenated biodiesel. Energy Sources, Part A: Recovery, Utilization, and Environmental Effects, 39(16), 1739-1745, 2017.

35. Sakthivel R., Ramesh K., Purnachandran R., Mohamed Shameer P. A review on the properties, performance and emission aspects of the third generation biodiesels. Renewable and Sustainable Energy Reviews, 82, 2970-2992, 2018.

36. Santori G., Di Nicola G., Moglie M., Polonara F. A review analyzing the industrial biodiesel production practice starting from vegetable oil refining. Applied Energy, 92, 109-132, 2012.

37. Singh S.P., Singh D. Biodiesel production through the use of different sources and characterization of oils and their esters as the substitute of diesel: A review. Renewable and Sustainable Energy Reviews, 14(1):200-216, 2010.

38. Simsek S. Effects of biodiesel obtained from Canola, sefflower oils and waste oils on the engine performance and exhaust emissions. Fuel, 265, 117026, 2020.

39. Özcanli M., Serin H., Saribiyik O.Y., Aydin K., Serin S. Performance and Emission Studies of Castor Bean (Ricinus Communis) Oil Biodiesel and Its Blends with Diesel Fuel. Energy Sources, Part A: Recovery, Utilization, and Environmental Effects, 34(19), 1808-1814, 2012.

40. Akram W., Singh Y., Sharma A., Singh N.K. Experimental studies on performance and exhaust emission characteristics of a diesel engine fuelled with diesel-linseed oil methyl

ester (LOME) blends. Energy Sources, Part A: Recovery, Utilization, and Environmental Effects, 0-0, 1-15, 2019.

41. Sharma A., Singh Y., Kumar N.A. Effect of fuel injection pressure and timing on Polanga (Calophyllum Inophyllum) biodiesel blends for engine performance and emissions analysis. Energy Sources, Part A: Recovery, Utilization, and Environmental Effects, 41(24), 3046-3057, 2019.

42. Suresh M., Jawahar C.P., Renish R.R, Malmquist A. Performance evaluation and emission characteristics of variable compression ratio diesel engine using Argemone Mexicana biodiesel. Energy Sources, Part A: Recovery, Utilization, and Environmental Effects, 0-0, 1-13, 2019.

43. Pushparaj T., Ramabalan S., Arul Mozhi Selvan V. Performance Evaluation and Exhaust Emission of a Diesel Engine Fueled with CNSL Biodiesel. Energy Sources, Part A: Recovery, Utilization, and Environmental Effects, 37(18), 2013-2019, 2015.

44. Rangabashiam D., Jayaprakash V., Ganesan S., Nagaraj M., Rameshbabu A. Emission, performance, and combustion study on nanoparticle-biodiesel fueled diesel engine. Energy Sources, Part A: Recovery, Utilization, and Environmental Effects, 0-0, 1-12, 2019.

Sridharan G., Chandramouli 45. R., Mohamed Musthafa М., Ashok K.T., Performance, combustion and emission characteristics of a single cylinder CI engine running on diesel-biodiesel-water emulsion with additive. Energy Sources, Part A: Recovery, Utilization, and Environmental Effects, 0-0, 1-14, 2019.