The Low-Luminosity Afterglow Gamma-ray Bursts

Hüsne Dereli¹*, Michel Boër¹, Bruce Gendre¹, Lorenzo Amati², Simone Dichiara³

¹ARTEMIS (CNRS, UMR 7250, OCA, UNS); Boulevard de l'Observatoire, BP 4229, F-06304 Nice, Cedex, France

²IASF-Bologna/INAF; Area della Ricerca di Bologna, Via Gobetti 101, 40129 - Bologna, Italy

³University of Ferrara; Via Savonarola 9, 44121 Ferrara, Italy

Özet

The Low Luminosity Afterglow (LLA) gamma-ray bursts (GRBs) are characterized by their very intrinsically faint X-ray afterglows. They represent 12% of the long (of duration more than 2s) GRBs (IGRBs) with measured redshift. They are on average closer than the other IGRBs and their distribution is not affected by the gas and dust from our and host galaxies, and we detect jet breaks in some cases. We explore the environments of the LLA GRBs in the light of the closure relations, both in the X-ray and in the optical bands. We have also studied the host galaxy environment. We show that the prompt properties of LLA GRBs are somewhat different from that of other IGRBs, as shown by their position in the Amati relation. We have computed the volume density of LLA GRBs. Finally, using all these information we purpose an assumption that may be applicable about the origin of GRBs.

Anahtar Kelimeler: X-rays: bursts, Sıkı Nesneler

1 Introduction

Long Gamma-Ray Burst are thought to be the result of a cataclysmic collapse of a massive star (Woosley 1993). However, different sub-classes of long GRBs (under-luminous bursts (Watson 2004; Virgili 2009), ultra-long GRBs (Gendre 2013), dark bursts, X-ray flashes) were proposed in the literature. After a study of GRB afterglows observed by BeppoSAX, Chandra and XMM-Newton (Gendre 2005), in 2008, Gendre et al. (2008) showed the existence of a wide dispersion of the afterglow luminosity of long GRBs (from the brightest to the faintest ones). In this work, we have studied the faintest part of this distribution and we have chosen 31 GRBs hereafter designed by Low-Luminosity Afterglow (LLA) GRBs (Dereli 2014) by considering all long bursts with a measured redshift, observed before February 15th, 2013 (corresponding to 254 bursts), by studying their X-ray afterglows after rescaling all the fluxes at z = 1 and applying a flux threshold of 10^{-13} erg s $^{-1}$ cm $^{-2}$ at one day (which also corresponds to the lowest afterglow luminosity in D'Avanzo et al. (2012)) and by applying a template power-law with decay index 1.2 (corresponding to the typical value expected with p ~ 2.3 where p is the power law index of the accelerated electrons in the cases of interstellar circumburst medium) in the flux-time plane.

LLA GRBs consist of 12% of IGRBs with a measured redshift. Their distribution is not affected by the gas and dust from the Milky Way and their host galaxies more than normal IGRBs (Dereli 2014). Most of the LLA GRBs are characterized by a fireball in the slow-cooling state expanding in the constant interstellar medium (ISM). The few outliers can be interpreted by a fireball expanding in a wind-like medium *e.g.* GRB 011121 or by the emission of a jet. We found jet break for GRB 060614 and GRB 120729A.

In this work, we used a standard flat ΛCDM model with $\Omega_{\rm m}$ = 0.3 and H_0 = 72 km s^{-1}~\text{Mpc}^{-1}.

2 Redshift Distributions

There is a significant difference between the redshift distributions of LLA GRBs and normal IGRBs as seen in Figure 1a). This is also confirmed by the result of the Kolmogorov-Smirnov test show that the probability for two distributions to be based on the same population is 1.1×10^{-14} . LLA GRBs are on average closer than normal IGRBs. Obviously, the LLA GRB distribution is strongly biased against high redshifts. In order to have a fairer comparison, we restricted both distributions to z < 1, redshift for which we assumed that all LLA GRBs would be detected. Then we applied the Kolmogorov-Smirnov test. It shows that the probability for two distributions to be based on the same population is 9.4×10^{-4} . The lack of observations of intrinsically faint events at large distances can be explained by selection effects, however, there is no clue for the lack of intrinsically bright events in the local Universe.

3 Amati correlation: prompt properties of LLA GRBs

We also investigated the prompt properties of LLA GRBs. As seen in Figure 1b), all outliers to the Amati relation (Amati 2006) are in this sample. It is also found that the $E_{\rm p,i}$ values cluster broadly within the 40-200 keV range which can be a bias effect introduced by instrument. However, the situation is different with $E_{\rm iso}$. There is a clear shift in the $E_{\rm iso}$ axis with respect to most normal IGRBs. We conclude that LLA GRBs are less energetic during their prompt phase compared to normal IGRBs. Because of the correlation between $L_{\rm prompt}$ and $L_{\rm afterglow}$ (D'Avanzo et al. 2012), this is not surprising.

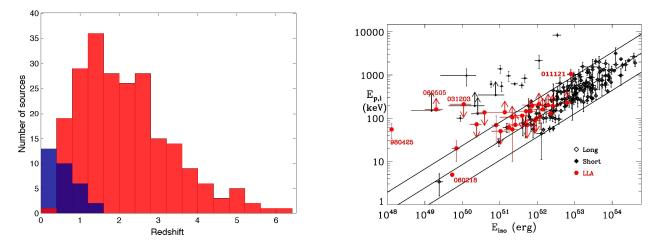
4 Host properties of LLA GRBs

The differences between the host galaxies of LLA GRBs and those of normal IGRBs are very small.

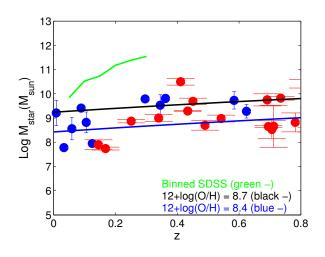
4.1 Mass and Metallicity

The mean value of the host masses is $10^{9.5}~M_{\odot}$ for normal IGRBs, while it is slightly smaller for LLA GRBs, the mean value being $10^{9.1}~M_{\odot}$. When we compared the host galaxies of the three samples (LLA GRBs, normal IGRBs and SDSS) at

^{*} husnedereli@gmail.com



Şekil 1. a) Redshift distribution of LLA GRBs (blue) compared to that of normal IGRBs (red). b) Location in the $E_{\rm p,i}$ - $E_{\rm iso}$ plane of LLA GRBs compared to both short and normal IGRBs.



Şekil 2. Mass-redshift distributions of LLA GRBs (blue filled circles) and IGRBs (red filled circles) host galaxies. The solid lines represent the mean value of the metallicity $12~+~\log{\rm (O/H)_{\rm KK04}}~=~8.7$ (black) of SDSS galaxies (Savaglio 2005) and the mean value of the metallicity $12~+~\log{\rm (O/H)_{\rm KK04}}~=~8.4$ (blue) of LLA GRB hosts. The green solid line represents the average binned mass of SDSS galaxies (Wang 2014).

a given matallicity, we found that host galaxies of GRBs have larger masses than those in the SDSS survey at a constant metallicity level, and that the normal IGRB host masses are slightly larger than the LLA GRB host masses at a constant metallicity level. This is seen in Figure 2.

4.2 Metallicity and Brightness

The comparison between the host galaxy properties of LLA GRBs and those of normal IGRBs is difficult since few magnitude values of the host galaxies were obtained. However, we found interesting that host galaxies of GRBs associated to type Ic SN have lower metallicity than that of GRBs without SN. In addition, the metallicity of the host of GRB 011121 associated

Çizelge 1. The observed (considering V_{max} , S_{cov} , T and η_z) and
intrinsic (also considering $B(\theta)$) total rate density are computed by
using the parameters of the 25 LLA GRBs observed by Swift.

$\frac{R_{LLA \ GRB, \ obs}}{{\rm Gpc}^{-3} \ {\rm yr}^{-1}}$	$R_{LLA\ GRB,\ int}\ { m Gpc}^{-3}\ { m yr}^{-1}$
358,83	285316.04

to a type IIn SN, is also above the threshold (Modjaz 2008a) see Figure 3a).

4.3 Star Formation Rate and Metallicity

It is clearly seen in Figure 3b) that the SFR of GRB hosts is larger compared to that of SDSS galaxies (Wang 2014). Additionally, the mean values for the star formation rate are $2.94~M_{\odot}~{\rm yr}^{-1}$ for LLA GRBs and $6.29~M_{\odot}~{\rm yr}^{-1}$ for normal IGRBs. The reason for this difference is that since less stars are formed as a whole, less very massive stars are formed as well, thus limiting the number of normal IGRBs. Thus, the possible progenitor of a LLA GRB would be less massive, and as a result the GRB less energetic.

5 Rate Density of LLA GRBs

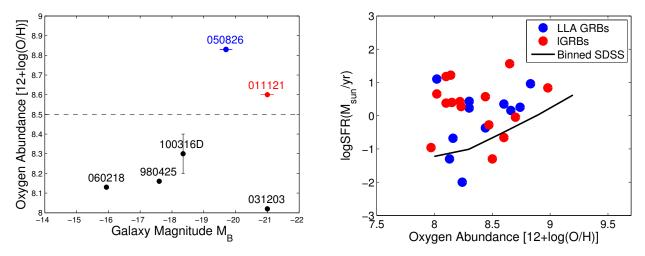
The rate density is calculated by considering only the LLA GRBs observed by the *Swift* satellite:

$$R_{GRB} = \frac{1}{V_{max}} \frac{1}{S_{cov}} \frac{1}{T} B(\theta) \frac{1}{\eta_z},$$
(1)

where S_{cov} is the fractional sky coverage (which is 0.17 for *Swift*), T is the time during which the satellite was observing (6.4 years for LLA GRBs, which takes into account when *Swift* was not observing), V_{max} is the maximum volume (Coward 2012), $B(\theta) = [1 - \cos(\theta)]^{-1}$ and θ is the beaming angle. The efficiency of measuring the redshift η_z is 0.3 for IGRBs observed by the *Swift* satellite.

5.1 Comparison with long GRBs

We found out that the rate density of LLA GRBs is much higher than that of IGRBs (1 Gpc⁻³ yr⁻¹ (Virgili 2009)), see Table 1. However, the rate density in our computation is dominated



Şekil 3. a) The distribution of metallicity-B magnitude of the host of LLA GRBs. The horizontal dashed line represents the cut-off limit of metallicity at $12 + \log (O/H)_{KD02} = 8.5$ (Modjaz 2008a). GRBs associated to broad-line Ic SNe are presented by black points while GRB 011121 (associated to a type IIn SN) and GRB 050826 (no association to SN) are presented by red and blue points respectively. b) The SFR-metallicity distribution of LLA GRBs and IGRBs host galaxies.

by GRB 060218 and GRB 100316D (observed rate densities 212 Gpc⁻³ yr⁻¹ and 145.6 Gpc⁻³ yr⁻¹ respectively). This is because these two bursts are extremely close (z < 0.1) and their maximum fluxes are below the theoretical flux detection threshold. Interestingly, if we remove these two bursts from the computation, we found that the local rate density of LLA GRBs (1.23 Gpc⁻³ yr⁻¹) is compatible to that of normal IGRBs.

5.2 Comparison with short GRBs

Another comparison is performed between LLA GRBs and short bursts. This is important as the position of some LLA GRBs in the $E_{\rm p}$ - $E_{\rm iso}$ plane is compatible with the position of short GRBs. The total rate of short GRBs was estimated to be $8^{+5}_{-3}~{\rm Gpc}^{-3}~{\rm yr}^{-1}$ if the emission is not collimated in a jet, and $1100^{+700}_{-470}~{\rm Gpc}^{-3}~{\rm yr}^{-1}$ if it is collimated in a jet (Coward 2012). Thus, we can conclude that LLA GRBs (except GRB 060505) which are at the position of short GRBs in the $E_{\rm p}$ - $E_{\rm iso}$ plane cannot be considered as short bursts with a duration larger than 2 s, as their individual rate is too small compared to that of short GRBs and in addition as many of the LLA GRBs have an observed association to SN. So, performing the computation for GRB 060505 only gives a observed rate of 0.91 Gpc^{-3}~yr^{-1}, comparable to the average rate (1 Gpc^{-3}~yr^{-1}) of individual short bursts and this GRB has no known association to a SN.

6 Conclusions

LLA GRBs are on average closer and less energetic than normal IGRBs. In addition, they have larger rate density than that of normal IGRBs. However, the differences in the host galaxy properties are small, but it might be the result of a lack of statistics. All these elements put together might indicate a different progenitor for LLA GRBs. The higher rate density of LLA GRBs indicate that the initial mass function of star represent the low-mass, however, the companion SN type (I) need large masses star so we purpose that the ancestor should be in a binary system that can lose its hydrogen shell.

Acknowledgments

This work made use of data supplied by the UK *Swift* Science Data Center at the University of Leicester. Hüsne Dereli is supported by the Erasmus Mundus Joint Doctorate Program by Grant Number 2011-1640 from the EACEA of the European Commission.

Kaynaklar

- Woosley, S. E., Gamma-ray bursts from stellar mass accretion disks around black holes, APJ **405** (273) 1993.
- Watson, D., Hjorth, J., Levan, A., et al., A Very Low Luminosity X-Ray Flash: XMM-Newton Observations of GRB 031203, APJL 605 (L101) 2004.
- Virgili, F. J., Liang, E.-W., and Zhang, B., Low-luminosity gammaray bursts as a distinct GRB population: a firmer case from multiple criteria constraints, MNRAS **392** (91) 2009.
- Gendre, B. and Stratta, G. and Atteia, J. L., et al., The Ultra-long Gamma-Ray Burst 111209A: The Collapse of a Blue Supergiant?, APJ 766 (30) 2013.
- Gendre, B. and Boër, M., Decay properties of the X-ray afterglows of gamma-ray bursts, APJ **430** (465-470) 2005.
- Gendre, B., Galli, A., and Boër, M., X-Ray Afterglow Light Curves: Toward A Standard Candle?, APJ 683 (620) 2008.
- Dereli, H., Study of a Population of Gamma-ray Bursts with Low-Luminosity Afterglows, submitted to astroph - (-) 2014. [arXiv:1503.04580].
- D'Avanzo, P., Salvaterra, R., Sbarufatti, B., et al., A complete sample of bright Swift Gamma-ray bursts: X-ray afterglow luminosity and its correlation with the prompt emission, MNRAS 425 (506) 2012.
- Amati, L., The $E_{p,i}$ - E_{iso} correlation in gamma-ray bursts: updated observational status, re-analysis and main implications, MNRAS **372** (233) 2006.
- Savaglio, S., Glazebrook, K., Le Borgne, D., et al., The Gemini Deep Deep Survey. VII. The Redshift Evolution of the Mass-Metallicity Relation, APJ 635 (260) 2005.
- Wang, F. Y. and Dai, Z. G., Long GRBs are Metallicity-biased Tracers of Star Formation: Evidence from Host Galaxies and Redshift Distribution, APJS 214 (13) 2014.
- Modjaz, M., Kewley, L., Kirshner, R. P., et al., Measured Metallicities at the Sites of Nearby Broad-Lined Type Ic Supernovae and

272 Hüsne Dereli v.ark.

Implications for the Supernovae Gamma-Ray Burst Connection, AJ **135** (1136) 2008.

Coward, D. M., Howell, E. J., Piran, T., et al., The Swift short gamma-ray burst rate density: implications for binary neutron star merger rates, MNRAS **425** (2668) 2006.

Erișim:

O43-1520: UAK-2015 Program — UAK Bildiri — Turkish J.A&A.