

Chemical Composition and Repellent Activity of Methyl Cinnamate-Rich Basil (*Ocimum basilicum*) Essential Oil

Azhari H. Nour¹, Abeer A. Idris¹, Omer A. Ishag^{1*}, Abdurahman H. Nour²

¹International University of Africa (IUA), Department of Applied and Industrial Chemistry, Khartoum, 12223,

Sudan.

²Universiti Malaysia Pahang (UMP), College of Engineering Technology, Gambang, 26300, Malaysia.

Abstract: Basil (Ocimum basilicum L.) is an important culinary herb and essential oil source widely recognized worldwide. The oil of the plant is beneficial for medicinal uses, and it has many biological activities such as insect repellent, larvicidal, and bactericidal. This study aimed to investigate basil's essential oil for its chemical composition and repellent activity. The essential oil of basil was extracted from fresh leaves by steam distillation method, and the chemical composition of the oil was determined by using GC/MS. Also, the repellent activity of the oil was tested against American cockroaches. Ebeling Choice-Box test with a little modification used in repellence test. The obtained results of chemical composition revealed that the amount of the oil contained forty-one chemical constituents (~97.1%); the major constituents were methyl cinnamate (25.3%), linalool (19.1%) and estragole (12.3%) as the major oxygenated monoterpenes. While a-bergamoten (5.3%), germacrene (4.6%), γ -cadinene (2.8%), and β -elemene (2.4%) were the main compounds in sesquiterpene hydrocarbons. Whereas, in oxygenated sesquiterpenes, Tau-cadinol (4.3%) was an important compounds and ocimene the highest compound in monoterpene hydrocarbons. The obtained results also indicated that the essential oil had good activity against the P. American, at a 100% concentration of oil; the repellence reaches 100% after 1 h. The IC50 and IC90 values of basil essential oil against P. Americans were 53.0 and 83.0%, respectively. The major compound methyl cinnamate which exists in basil essential oil is a very important compound and could be used in a wide area of industrial applications as repellent products, medicinal products, and cosmetics.

Keywords: Ocimum basilicum, Basil, Essential oil, Repellent activity, American cockroaches.

Submitted: April 25, 2022. Accepted: October 06, 2022.

Cite this: Nour AH, Idris AA, Ishag OA, Nour AH. Chemical Composition and Repellent Activity of Methyl Cinnamate-Rich Basil (Ocimum basilicum) Essential Oil. JOTCSA. 2022;9(4):1277–84.

DOI: <u>https://doi.org/10.18596/jotcsa.1108807</u>.

*Corresponding author. E-mail: <u>adamomer4@gmail.com</u>.

INTRODUCTION

Natural products, especially plants, have served humanity as an important source for many uses. Humans use plants or their derivatives for many benefits, such as foods and medicines (1), antioxidant (2), rhizoremediation (3), fertilizers and pesticides (4), lipid-lowering potential, anti-malarial, anti-ulcer, antipyretic, anti-cancer, and antiproliferation (5). The genus *Ocimum*, of *Ocimum basilicum* (Family: Lamiaceae formerly Labiatae), called basil has long been known worldwide as a diverse, rich source of essential oils and a significant culinary herb. Basils exhibit great variation in both morphology and diversity, such as inflorescence, leaf, and essential oil components (6). The taxonomy of *O. basilicum* more complicated due to the numerous varieties, cultivars and chemotypes within the species that do not vary significantly in morphology. The essential oil composition was utilized to characterize the diversity among the most economically important *Ocimum* species (7). The essential oils of basils are used as a food flavoring, medicines, and in the perfumery industry. In addition, previous studies have reported very interesting biological activities of these oils, such as being bactericidal (8), mosquito repellent (9) and larvicidal (10), etc. Besides, it was used in traditional medicine to sooth pain, treat vomiting and stress, and as an insect repellent (11). The leaves and flower of basil are utilized in folk medicine as a tonic and vermifuge, also basil tea is good for treating dysentery, nausea, and flatulence, its oil is useful for the mitigation of spasm, rhinitis, mental fatigue, cure of wasp stings and snake bites (12,13). It has used as a folk medicine for boredom and convulsion. Basil heals headache, improves digestion, and as well helpful for toothache, earache, and for curing epistaxis when used with camphor. The plant infusion is effective in cephalic, gouty joints, fever, otitis, and snakebite(12,14). In addition, it is efficient in remediation of stomach problems, fever, cough, gout, and given internally to cure cystitis, nephritis and interior piles. The plant is also used to keep away insects and snakes (12). The use of chemically synthetic repellents of insect control may result in disturbing natural ecosystems and resulted in the development of resistance to insecticides, and even adverse impact on non-target organisms. Hence, the idea of using natural repellent products as an alternative to develop new eco-friendly repellents could be a friendly solution for the reduction of adverse effects on the environment and human health. Therefore, this study aimed to investigate the chemical composition and repellent activity of O. basilicum essential oil.

MATERIALS AND METHODS

Plant Material

The fresh leaves of *O. basilicum* were collected in October 2017 from the Ministry of Agriculture and Forestry, General Directorate of Horticultural Production, Department of Medicinal and Aromatic Plants, Khartoum, Sudan.

Extraction of Essential oils

The fresh leaves of *O. basilicum* are used to obtain their essential oils. The extraction was conducted on a laboratory scale by Steam Distillation (SD) unit as the method described by Mesomo et al. (15) with slight modification. In brief, 100 g of fresh *O. basilicum* leaves were steam distilled for 4 h. Then, the extracted essential oils were dried over anhydrous sodium sulfate, filtered, stored in hermetically closed dark bottles, and kept at -4 °C for further studies. The percentage of extracted oils (v/w %) from the SD method was calculated according to the following formula (Equation 1):

The Essential oil (%) =
$$\frac{\text{volume of oil}}{\text{weight of sample}} X 100$$
 (Eq. 1)

Gas chromatography-mass Spectrometry Analysis

The chemical composition of extracted *O. basilicum* essential oils was determined using an Agilent 7890A GC-MS instrument equipped with column

nonpolar capillary DB-1 of 100% dimethylpolysiloxane (30 m, 0.25 mm i.d, film thickness 0.25 μ m) and mass spectrophotometric detector. The carrier gas was helium with a flow rate of 1 mL/min, and the injector mode was splitless with an injection volume of 1 μ L/L and an injection temperature of 250 °C. The temperature program was 60 °C for 3 min, 240 °C at the rate of 3 °C/min, and held for 10 min. The run time was 93 min, and the lab data system was NIST Library Chem Station software.

Cockroaches Collection and Repellent Test

About 600 adults (male and female) of American cockroaches (P. Americana) were collected from the University of Khartoum, Sudan. They were kept in boxes and reared in the laboratory by feeding on water and biscuits. The healthy nymphs and adults (male & female) cockroaches were used in this repellence test. The temperature was maintained at 28±5 °C. The Ebeling choice box test, which describe by Ebeling (16) with some modification used in this experiment. The O. basilicum leaves essential oil was prepared in various concentrations (5, 25, 50, 75, and 100 v/v %) by dissolving in 1% DMSO. Ten adult and nymph cockroaches (male and female) were then released into the central choice box (untreated zone). Then, the choice boxes (treated and untreated location) were exposed to a photoperiod of 27 °C for 72 hrs. 1% DMSO and naphthalene were used as negative and positive controls, respectively. The cockroaches at the treated and untreated zone were carefully observed and counted for 0, 3, 6, 9, 12, 24, 48, and 72 hrs. of treatment. Each treatment with a different concentration was conducted in three replicates. The percentage of repellency is calculated as follows (Equation 2):

Repellency % = 100 -
$$(\frac{T}{N} \times 100 \%)$$
 (Eq. 2)

Where T is the number of cockroaches located at the treated zone, and N stands for the total number (ten heads) of cockroaches been used in the repellency test. The mean percentage of the repellence was then calculated from the values obtained in three replicates.

Statistical Analysis

Statistical analysis of the obtained results conducted using MS Excel (2007), version 12.0.4518.1014. The results performed in three repetitions and expressed as mean \pm standard deviation.

RESULTS AND DISCUSSION

Yield of essential oil

The essential oil of the collected *O. basilicum* leaves was extracted using the steam distillation method, and the percentage yield of the oil was expressed on a fresh leaf weight basis (v/w %). The oil content

was found to be 0.78%, and the color is light yellow with a camphor-like smell. Previously, reported *O. basilicum* had a yield of 1.56% essential oil with yellowish green color (17) and also a yield of $1.98\pm$ 0.01% with a pale yellow oil (18). In addition, a yield of 0.65 to 1.90% (19) and 0.9–1.7% essential oil (20), where these results were higher than the obtained results in this study. Whereas, the yields were found to be 0.05 to 0.55% (19), 0.6% (20) and 0.28% essential oil too (21); where these results were lower than the result obtained in this study. The variation in the results may be due to climate and soil conditions, but the oil content is still in the range obtained in the previous studies.

Chemical Composition of Essential Oil

The chemical composition of the extracted *O. basilicum* essential oils was determined using GC-MS instrument and the obtained results were shown in Table 1. The obtained results were indicated forty-one chemical constituents (~97.1%); the major constituents were methyl cinnamate (25.3%),

linalool (19.1%) and estragole (12.3%) as the major oxygenated monoterpenes. While hydrocarbons, sesquiterpenes a-bergamoten (5.3%), germacrene (4.6%), γ-cadinene (2.8%) and β -elemene (2.4%) were major constituents. Whereas, in oxygenated sesquiterpenes, Taucadinol (4.3%) was major constituent and ocimene constituent monoterpene the maior in hydrocarbons. In previous studies reported basil essential oils consisted of linalool were the most abundant component (56.7-60.6%), followed by epi-a-cadinol (8.6-11.4%), a-bergamotene (7.4-9.2%) and y-cadinene (3.2-5.4%) (21,22). In addition, a total of 17 compounds were identified with linalool (70.44%) as the major compound, followed by an estragole (14.4%), tau-cadinol (4.1%) and *a*-bergamoten (3.7%) (23). Also reported the dominant components were methyl chavicol (81.8%), β-(E)-ocimene (2.9%), a-(E)bergamotene (2.5 %), a-epi-cadinol (2.1%), 1,8cineole (1.6%), methyl eugenol (1.1%) and camphor (1.1%) (24).

Table 1: Chemical composition of essential oil.

Compound	Formula	Area %
Monoterpene hydrocarbons		
alpha-Pinene	C ₁₀ H ₁₆	0.2
Camphene	C ₁₀ H ₁₆	0.0
Sabinene	C ₁₀ H ₁₆	0.3
Pseudopinen	C ₁₀ H ₁₆	0.5
Myrcene	C ₁₀ H ₁₆	0.9
Limonene	C ₁₀ H ₁₆	0.5
Ocimene	C ₁₀ H ₁₆	1.5
Total monoterpene hydrocarbons		3.9
Oxygenated monoterpenes		
Cineole	C ₁₀ H ₁₈ O	5.6
Sabinene hydrate	C ₁₀ H ₁₈ O	0.3
Fenchone	C ₁₀ H ₁₆ O	0.9
Linalool	C ₁₀ H ₁₈ O	19.1
Fenchol	C ₁₀ H ₁₈ O	0.6
(a)	C ₁₀ H ₁₄ O ₂	0.2
Camphor	C ₁₀ H ₁₆ O	0.4
Isoborneol	C ₁₀ H ₁₈ O	0.3
Terpinenol-4	C ₁₀ H ₁₈ O	0.1
Terpineol schlethin	C ₁₀ H ₁₈ O	0.9
Estragole	C ₁₀ H ₁₂ O	12.3
Beta-Citral	C ₁₀ H ₁₆ O	0.1
Geraniol	C ₁₀ H ₁₈ O	1.2
Alpha-Citral	C ₁₀ H ₁₆ O	0.2
Methyl cinnamate	$C_{10}H_{10}O_2$	25.3
3-Allylguaiacol	C ₁₀ H ₁₂ O ₂	1.0
8-Hydroxylinalool	C ₁₀ H ₁₈ O ₂	0.04
Total oxygenated monoterpenes		68.5
Sesquiterpene hydrocarbons		
Elixene	C ₁₅ H ₂₄	0.3
Alpha-Ylangene	C ₁₅ H ₂₄	0.1
Copaene	C ₁₅ H ₂₄	0.2
b-Elemene	C ₁₅ H ₂₄	2.4
Caryophyllene	C ₁₅ H ₂₄	1.0
Alpha-Bergamoten	C ₁₅ H ₂₄	5.3
(b)	C ₁₅ H ₂₄	0.1

RESEARCH ARTICLE

Beta-Farnesene	C ₁₅ H ₂₄	0.2	
Humulene	$C_{15}H_{24}$	0.6	
Beta-Cubebene	C ₁₅ H ₂₄	0.6	
Germacrene	C ₁₅ H ₂₄	3.6	
Alpha-Bulnesene	C ₁₅ H ₂₄	1.4	
Gamma-Cadinene	C ₁₅ H ₂₄	2.8	
Total sesquiterpene hydrocarbons		19.1	
Oxygenated sesquiterpenes			
Beta-Elemol	C ₁₅ H ₂₆ O	0.5	
Cubedol	C ₁₅ H ₂₆ O	0.8	
Tau-Cadinol	C15H26O	4.3	
Total oxygenated sesquiterpenes		5.5	
Others		2.9	
(a): Oxirane,2-(hexyn-1-yl)-3-methoxymethylene, (b): Cis-Muurola-3,5-diene			

The qualitative and quantitative composition of essential oils was quite different: *O. basilicum* var. purpureum essential oil contained 57.3% methyl-chavicol (estragol); *O. basilicum* var. thyrsiflora oil had 68.0% linalool; the main constituents of *O. citriodorum* oil were nerol (23.0%) and citral (20.7%) (25). Moreover, claimed the major compounds were: linalool (32.8%), linalyl acetate (16.0%), elemol (7.4%), geranyl acetate (6.2%), myrcene (6.1%), allo-ocimene (5.0%), *a*-terpineol (4.9%), (*E*)- β -ocimene (3.7%) and neryl acetate (3.5%) (18). Thus, the most of previously mentioned compounds were present in the obtained results.

The obtained results in Table 1 also showed that the total monoterpenes represents 72.4% of the oil, the ratio is hydrocarbon 3.9% and oxygenated 68.5%. While the total monoterpene was sesquiterpenes were 24.6%, representing 19.1% sesquiterpene hydrocarbon and 5.5% are oxygenated sesquiterpenes. The distribution of mono and sesquiterpenes in O. basilicum essential oil was shown in Figure 1. Previously, reported samples collected in winter were found to be richer in oxygenated monoterpenes (68.9%), compared to those collected in summer where were higher in sesquiterpene hydrocarbons (24.3%) (21,22).

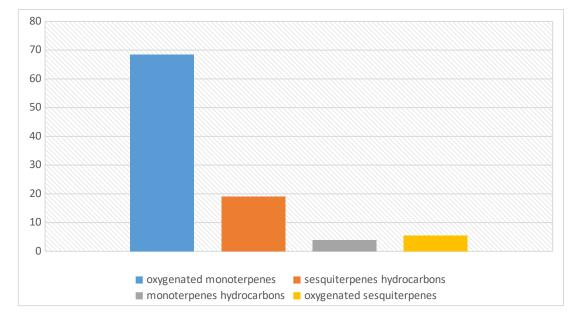


Figure 1: Distribution of mono and sesquiterpenes in O. basilicum essential oil.

Repellent Activity of Essential Oil

Repellency activity of *O. basilicum* essential oil (100%) against A. cockroaches after 72 hrs. of treatment and the IC50 and IC90 values against A. cockroaches after 24 hrs. of treatment was tested in this study and the obtained result showed in Figure 2 and Figure 3. The obtained results indicated that the essential oil had a good activity against the cockroaches, at a 100% concentration of oil; the

repellence reaches 100% up to 1 h of exposure; whereas the repellency reaches 80.0% for more than 4 h and more than 70.0% after 10 h. The IC50 and IC90 values of *O. basilicum* essential oil against cockroaches were 53.0% and 83.0%, respectively. Yoon (26) was tested the repellent efficacies of certain components and their obtained results indicated that the efficacies were varied with different doses and the cockroach species, and the

major components responsible for the repellent

activity of the essential oils were limonene, β -pinene and γ -terpinene.

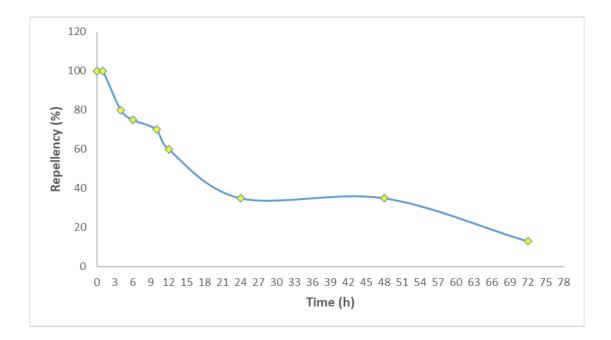


Figure 2: Repellency activity of *O. basilicum* essential oil (100%) against cockroaches after 72 h of treatment.

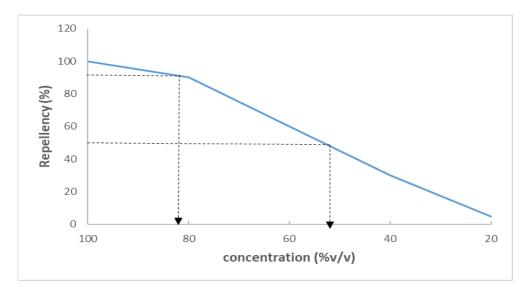


Figure 3: The IC50 and IC90 values of *O. basilicum* essential oil against cockroaches after 24 h of treatment.

El-Seedi et al. (27) claimed that the *O. basilicum* oil with major compounds of 1,8-cineole, camphor, linalool, 4-terpineol, borneol, and carvone was the most repellent oil among many oils tested against

cockroach. In addition a number of compounds were showed repellent activity against insects such as: linalool (28), Estragole (29), ocimene (30), cineole (31), a-pinene (32), camphene (100%) against

German cockroaches (33), camphor (34), limonene (35), sabinene (36), terpinene 4-ol (35), myrcene (34), geraniol was toxic to the cockroaches by contact or injection and repellency (32). Moreover, caryophyllene (34), fenchone (29), β -citral and acitral (37), β -elemene (38), β -cubebene, fenchol, abergamoten, *a*-guaiene and β -farnesene (32), *a*- γ -cadinene β-elemol and ylangene, (35), germacrene (39), humulene (35), β -bulnesene (38), β -cubebene (32), verbenone (33) and a-copaene (32). Nour et al. investigated the repellent activity of Cyperus rotundus rhizomes essential oil against American cockroaches; his obtained results indicated that the IC50 and IC90 values of C. rotundus rhizomes essential oil against American cockroaches were 57 and 88%, respectively (40). Sittichok et al. evaluated the repellent activity of the essential oils derived from Cymbopogon citratus (lemon grass), Cymbopogon nardus (citronella grass) and Syzygium aromaticum (clove) against adult American cockroach; in his results all of the essential oils in ethyl alcohol showed higher percent repellency (81-100%) against P. americana than all of the essential oils in soybean oil (66-84% repellency), The essential oil from C. citratus in ethyl alcohol exhibited the highest repellency (100%) among the tested repellents and naphthalene (83% repellency)(41). The repellent activity of essential oil in this study could be due to the presence of compounds that had already demonstrated repellent activity against certain insects, including cockroaches.

CONCLUSION

The obtained results in this study indicated that the *O. basilicum* essential oil contained various chemical constituents include monoterpenes, oxygenated monoterpenes, sesquiterpenes, and oxygenated sesquiterpenes. Also indicated that oil had a repellent activity, and it could be attributed to the presence of compounds that have already demonstrated their repellent activity towards certain insects, including cockroaches.

CONFLICTS OF INTEREST

The authors declare no conflicts of interest exist.

ACKNOWLEDGMENTS

The authors are grateful to the laboratory staff of department of applied and industrial chemistry, international university of Africa for their supports.

REFERENCES

1. Che C-T, Zhang H. Plant natural products for human health. International journal of molecular sciences. 2019 Jan; 20(4):830 - 4. Available from: <u><URL></u>.

2. Saeed Z, Iqbal S, Younas U, Bukhari SM, Zaidi A. Variation in antioxidant potential of Vigna unguiculata

grown in pure and amended soil. Kuwait Journal of Science. 2020;47(3), 2-14. Available from: <u><URL></u>.

3. Ubogu M, Odokuma LO. Growth and lolerance evaluation of selected plants to crude oil contamination for rhizoremediation potentials in the Niger Delta. Kuwait Journal of Science. 2019;46(4), 93-103. Available from: <URL>.

4. Elmi AO, Anderson AK, Albinali AA. Demand for organic food and public perception in the state of Kuwait: A Comparison of conventional and organic vegetable produce quality. Kuwait Journal of Science. 2019;46(4), 120-127. Available from: <<u>URL></u>.

5. Lim PJ, Gan CS, Yusof A. Lipid lowering effect of Eurycoma longifolia Jack aqueous root extract in hepatocytes. Kuwait Journal of Science. 2019;46(2), 52-58. Available from: <<u>URL></u>.

6. Telci I, Bayram E, Yılmaz G, Avcı B. Variability in essential oil composition of Turkish basils (Ocimum basilicum L.). Biochemical Systematics and Ecology. 2006;34(6):489–97. Available from: <<u>URL></u>.

7. Abduelrahman A, Elhussein S, Osman NA, Nour A. Morphological variability and chemical composition of essential oils from nineteen varieties of Basil (Ocimum basilicum L.) growing in Sudan. International Journal of Chemical Technology. 2009;1(1):1–10. Available from: <URL>.

8. Nour A, Elhussein S, Osman N, Ahmed N, Abduelrahman A, Yusoff M. Antibacterial activity of the essential oils of Sudanese accessions of basil (Ocimum basilicum L.). Journal of Applied Sciences. 2009;9(23):4161–7. Available from: <<u>URL></u>.

9. Nour A, Elhussein S, Osman N. Repellent activities of the essential oils of four Sudanese accessions of basil (Ocimum basilicum L.) against Anopheles mosquito. Journal of Applied Sciences. 2009;9(14):2645–8.

10. Nour AH, Elhussein SA, Osman NA, Yusoff M. A study of the essential oils of four Sudanese accessions of basil (Ocimum basilicum L.) against Anopheles mosquito larvae. American Journal of Applied Sciences. 2009;6(7):1359–63. Available from: ">URL>.

11. Aidaross M, Kohob W, Galalb M. Evaluation of repellent and larvicidal activity of Ocimum basilicum L. and Cymbopogon citratus DC. Against Culex quinquefasciatus. Inti Chern. Pharm. Med J. 2005;2(2):243–6. Available from: \leq URL \geq .

12. Ch MA, Naz SB, Sharif A, Akram M, Saeed MA. Biological and pharmacological properties of the sweet basil (Ocimum basilicum). Journal of Pharmaceutical Research International. 2015;330–9. Available from: <<u>URL></u>.

13. Baytop T. Therapy with medicinal plants in Turkey (Past and Present), (p. 189) Publication no 325. Istanbul University, Istanbul. 1984.

14. Kīrtikara KR, Basu BD, An I, Blatter E, Caius JF, Mhaskar K. Indian medicinal plants, with illustrations. 2001. Available from: \leq URL \geq .

15. Mesomo MC, Corazza ML, Ndiaye PM, Dalla Santa OR, Cardozo L, Scheer A de P. Supercritical CO2 extracts and essential oil of ginger (Zingiber officinale R.): Chemical composition and antibacterial activity. The Journal of Supercritical Fluids. 2013 Aug 1;80:44–9. Available from: <URL>.

16. Ebeling W, Wagner R, Reierson DA. Influence of repellency on the efficacy of blatticides. I. Learned modification of behavior of the German cockroach. Journal of Economic Entomology. 1966;59(6):1374–88. Available from: <<u>URL></u>.

17. Bilal A, Jahan N, Ahmed A, Bilal SN, Habib S, Hajra S. Phytochemical and pharmacological studies on Ocimum basilicum Linn-A review. International Journal of Current Research and Review. 2012;4(23), 73-83. Available from: <<u>URL></u>.

18. Hadj Khelifa L, Brada M, Brahmi F, Achour D, Fauconnier ML, Lognay G. Chemical composition and antioxidant activity of essential oil of Ocimum basilicum leaves from the northern region of Algeria. Journal of Herbal Medicine. 2012;1(2), 53–8. Available from: <ur>

19. Beatovic D, Krstic-Milosevic D, Trifunovic S, Siljegovic J, Glamoclija J, Ristic M, et al. Chemical composition, antioxidant and antimicrobial activities of the essential oils of twelve Ocimum basilicum L. cultivars grown in Serbia. Records of Natural Products. 2015;9(1), 62-75. Available from: <<u>URL></u>.

20. Koroch AR, Simon JE, Juliani HR. Essential oil composition of purple basils, their reverted green varieties (Ocimum basilicum) and their associated biological activity. Industrial crops and products. 2017;107,526–30. Available from:
URL>.

21. Hussain AI, Anwar F, Sherazi STH, Przybylski R. Chemical composition, antioxidant and antimicrobial activities of basil (Ocimum basilicum) essential oils depends on seasonal variations. Food chemistry. 2008;108(3), 986–95. Available from: <<u>URL></u>.

22. Rubab S, Hussain I, Khan B, Unar A, Abbas K, Khichi Z, et al. Biomedical description of Ocimum basilicum L. Journal of Islamic International Medical College. 2017;12(1), 57–69. <<u>URL></u>.

23. Nawaz H, Hanif MA, Ayub MA, Ishtiaq F, Kanwal N, Rashid N, et al. Raman spectroscopy for the evaluation of the effects of different concentrations of Copper on the chemical composition and biological activity of basil essential oil. Spectrochimica Acta Part A: Molecular and Biomolecular Spectroscopy. 2017;185, 130–8. Available from: <<u>URL></u>.

24. Pripdeevech P, Chumpolsri W, Suttiarporn P, Wongpornchai S. The chemical composition and antioxidant activities of basil from Thailand using retention indices and comprehensive two-dimensional gas chromatography. Journal of the Serbian Chemical Society. 2010;75(11):1503–13. Available from: <<u>URL></u>.

25. Avetisyan A, Markosian A, Petrosyan M, Sahakyan N, Babayan A, Aloyan S, et al. Chemical composition and some biological activities of the essential oils from basil Ocimum different cultivars. BMC complementary and alternative medicine. 2017;17(1):1–8. Available from: <<u>URL></u>.

26. Yoon C, Kang SH, Yang JO, Noh DJ, Indiragandhi P, Kim GH. Repellent activity of citrus oils against the cockroaches Blattella germanica, Periplaneta americana and P. fuliginosa. Journal of Pesticide Science. 2009;34(2), 77–88. Available from: <<u>URL></u>.

27. El-Seedi HR, Khalil NS, Azeem M, Taher EA, Göransson U, Pålsson K, et al. Chemical composition and repellency of essential oils from four medicinal plants against Ixodes ricinus nymphs (Acari: Ixodidae). Journal of medical entomology. 2014;49(5), 1067–75. Available from: <<u>URL></u>.

28. Campos EV, Proença PL, Oliveira JL, Melville CC, Della Vechia JF, De Andrade DJ, et al. Chitosan nanoparticles functionalized with β -cyclodextrin: a promising carrier for botanical pesticides. Scientific reports. 2018;8(1), 1–15. Available from: <<u>URL></u>.

29. Bedini S, Bougherra HH, Flamini G, Cosci F, Belhamel K, Ascrizzi R, et al. Repellency of anethole-and estragole-type fennel essential oils against stored grain pests: the different twins. Bull Insectol. 2016;69(1), 149–57. Available from: <<u>URL></u>.

30. Dube FF, Tadesse K, Birgersson G, Seyoum E, Tekie H, Ignell R, et al. Fresh, dried or smoked, Repellent properties of volatiles emitted from ethnomedicinal plant leaves against malaria and yellow fever vectors in Ethiopia. Malaria Journal. 2011;10(1), 1–14. Available from: <<u>URL></u>.

31. Cansian R, Astolfi V, Cardoso R, Paroul N, Roman S, Mielniczki-Pereira A, et al. Insecticidal and repellent activity of the essential oil of Cinnamomum camphora var. linaloolifera Y. Fujita (Ho-Sho) and Cinnamomum camphora (L.) J Presl. var. hosyo (Hon-Sho) on Sitophilus zeamaisMots.(Coleoptera, Curculionedae). Revista Brasileira de Plantas Medicinais. 2015;17(4), 769–73. Available from: <URL>.

32. Azhari H, Yap SS, Nour AH. Extraction and chemical compositions of ginger (Zingiber officinale Roscoe) essential oils as cockroaches repellent. Australian Journal of Basic and Applied Sciences. 2017;11(3), 1–8.

33. Athuman I, Innocent E, Machumi F, Augustino S, Kisinza W. Repellency properties of oils from plants traditionally used as mosquito repellents in Longido district, Tanzania. Int. J. Mosq. Res. 2016; 3(1): 04-08. Available from: <<u>URL></u>.

34. Maia MF, Moore SJ. Plant-based insect repellents: a review of their efficacy, development and testing. Malaria journal. 2011;10(1), 1–15. Available from: $\langle URL \rangle$.

35. Carroll JF, Tabanca N, Kramer M, Elejalde NM, Wedge DE, Bernier UR, et al. Essential oils of Cupressus funebris, Juniperus communis, and J. chinensis (Cupressaceae) as repellents against ticks (Acari: Ixodidae) and mosquitoes (Diptera: Culicidae) and as toxicants against mosquitoes. Journal of Vector Ecology. 2011;36(2), 258–68. Available from: <<u>URL></u>.

36. Benelli G, Flamini G, Canale A, Molfetta I, Cioni PL, Conti B. Repellence of Hyptis suaveolens whole essential oil and major constituents against adults of the granary weevil Sitophilus granarius. Bulletin of Insectology. 2012;65(2), 177–83. 37. Baldacchino F, Tramut C, Salem A, Liénard E, Delétré E, Franc M, et al. The repellency of lemongrass oil against stable flies, tested using video tracking. Parasite. 2013;20, 21. Available from: <<u>URL></u>.

38. Gokulakrishnan J, Kuppusamy E, Shanmugam D, Appavu A, Kaliyamoorthi K. Pupicidal and repellent activities of Pogostemon cablin essential oil chemical compounds against medically important human vector mosquitoes. Asian Pacific Journal of Tropical Disease. 2013;3(1), 26–31. Available from: <URL>.

40. Nour A.H., Idris A.A., Ishag O.A., Nour A.H., Alara O.R. Chemical constituents and cockroach repellent activity of essential oil from Cyperus rotundus. J Res Pharm. 2022; 26(4): 920-930. Available from: <ur>

41. Sittichok S, Phaysa W, Soonwera M. Repellency activity of essential oil on thai local plants against american cockroach (Periplaneta americana L.; Blattidae: Blattodea). Journal of Agricultural Technology. 2013;9(6):1613–20. Available from: <<u>URL></u>.