Köseoğlu, D. ve Tuncer, İ. (2023). "The Importance of Store Image in Retail Food Markets: An Analysis within the Framework of the S-O-R Paradigm", Eskişehir Osmangazi Üniversitesi İİBF Dergisi, 18(2), 615 – 636. Doi: 10.17153/oguiibf.1233199

Başvuru: 12.01.2023 Kabul: 04.05.2023

Araştırma Makalesi/Research Article

## The Importance of Store Image in Retail Food Markets: An Analysis within the Framework of the S-O-R Paradigm

Demet Köseoğlu<sup>1</sup>

İlhami Tuncer<sup>2</sup>

Perakende Gıda Pazarlarında Mağaza İmajının Önemi: S-O-R Paradigması Çerçevesinde Bir Analiz	The Importance of Store Image in Retail Food Markets: An Analysis within the Framework of the S-O-R Paradigm		
Öz	Abstract		
Rekabetin son derece yoğun olduğu perakende sektöründe mağazaların rakiplerinden farklılaşması ve avantaj elde etmesi oldukça zorlayıcı bir hal almıştır. Bu bağlamda tüketicilerin satın alma niyetini belirlemeye yönelik birçok çalışma yapılmış olmasına rağmen mağaza imaj boyutlarının belirlenerek uyarıcı-organizma-tepki (S- O-R) modeli çerçevesinde ele alınan çalışma sayısı oldukça sınırlıdır. Bu çalışmada mağaza imajının marka bilinirliği, müşteri memnuniyeti, algılanan değer ve satın alma niyeti üzerindeki etkileri S-O-R modeli kullanılarak incelenmiştir. Bu çalışmanın sonucunda, perakende pazarlarının mağaza imajını nasıl güçlendirebileceğine ve dolayısıyla mağaza performansını nasıl iyileştirebileceğine dair kanıtlar sunulmaktadır.	In the retail industry, where competition is extremely intense, it has become quite challenging for the stores to differentiate themselves from their competitors and gain an advantage. In this context, although many studies have been conducted to determine the purchase intention of consumers, the number of studies that have been handled within the framework of the stimulus- organism-response (S-O-R) model by determining the store image dimensions is quite limited. In this study, the effects of store image on brand awareness, customer satisfaction, perceived value and purchase intention were investigated using the S-O-R model. As a result of this study, evidence is presented on how retail markets can strengthen store image and therefore improve store performance.		
Anahtar Kelimeler: Mağaza İmajı, Algılanan Değer, Memnuniyet, Satın Alma Niyeti, Uyaran-Organizma- Tepki (S-O-R)	<b>Keywords:</b> Store Image, Perceived Value, Satisfaction, Purchase Intention, Stimulus-Organism-Response (S-O-R)		
JEL Kodları: M10, M30, M31	JEL Codes: M10, M30, M31		
	esi Bilimsel Araştırma ve Yayın Etik Kurulu tarafından 10.12.2021 si ile bilimsel araştırma ve yayın etiği kurallarına uygun olarak		

 Makaleye Olan
 Yazar 1'in makaleye katkısı %50, Yazar 2'nin makaleye katkısı %50'dir.

 Katkıları

Çıkar Beyanı 🔰 Yazarlar açısından ya da üçüncü taraflar açısından çalışmadan kaynaklı çıkar çatışması bulunmamaktadır.

<sup>&</sup>lt;sup>1</sup> Karamanoğlu Mehmetbey Üniversitesi, <u>demetkoseoglu@hotmail.com.tr</u>

<sup>&</sup>lt;sup>2</sup> Doç. Dr., Karamanoğlu Mehmetbey Üniversitesi İİBF Uluslararası Ticaret ve İşletmecilik, ituncer@kmu.edu.tr

#### 1. Introduction

The retail sector in the world continues to grow with the effect of many factors. According to Statista data, sales of 27 trillion dollars were realised in the retail sector in 2021 and it is estimated that this figure will reach 30 trillion dollars by 2024 (Sabanoglu, 2021). This growth attracts the interest of many businesses in the sector and can increase competition in the sector. Therefore, it becomes very important for businesses to be able to influence the behaviour of consumers in an increasingly competitive environment. Consumers today seek an experience in retail stores that is more than product variety and quality. This situation, which is a very critical issue for retail management, includes factors such as determining the factors affecting satisfaction, identifying and targeting customer segments, and long-term customer retention (Theodoridis and Chatzipanagiotou, 2009: 709). The concept of retail store image first attracted attention when Pierre Martineau (1958) defined the personality of the retail store (Porter and Claycomb, 1997: 374). Retailers can have the advantage of differentiation in the market thanks to the store image related to the offered product or service, which increases the purchase intention of the customers. Retailers must be vigilant in responding to customer needs and strategically communicating their market image (Graciola et al., 2020: 1). Similarly, some scholars (Yeniçeri, 2005; Ercis et al., 2016; Ülker and Tosun (2021) stated that store image is a strategic marketing tool that can provide retailers with a competitive advantage. Therefore, realising how to store image is perceived by consumers and understanding the impact of store image dimensions can be a critical factor for retailers.

Many studies have been conducted on determining the purchasing behaviour of consumers. Different studies have been conducted to reveal the purchase intentions of store image (Schlosser, 1998; Diallo, 2012; Graciola et al., 2020). When we examined the literature, it was observed that the existing studies (Theodoridis and Chatzipanagiotou, 2009; Aghekyan-Simonian et al., 2012; Graciola et al., 2020) mostly focus on different designs in store image dimensions. On the other hand, there are many studies examining the relationship between store image and structures such as customer satisfaction, perceived value, and brand awareness (Chang and Tseng, 2013; Sharifi, 2014). However, the relationship of store image with these dependent variables has been tested through the main structure. However, explorations on whether store image dimensions have an effect on these dependent variables have been ignored. Testing these relationships directly will be clearly understood whether the store image dimensions have a direct effect on the dependent variables. In summary, the relationship of store image dimensions with these variables has been examined indirectly. However, no study has tested the relationship between dimensions such as customer service, price level and customer satisfaction, perceived value and brand awareness variables. In this study, it is thought to reveal the relationship between these variables. Therefore, a clear understanding of these relationships will provide important implications for business managers in practice. The stimulus-organism-response (S-O-R) model has an important function in revealing these relationships. In the context of consumer behaviour, the S-O-R model provides a theoretical infrastructure to reveal the relationship between many structures (Xu et al., 2020). In this study, the relationship between store image dimensions (price level, customer service, merchandise and architecture project), brand awareness, customer satisfaction, perceived value and purchase intention in retail grocery stores is examined within the framework of S-O-R model.

It is thought that this study will make some contributions to the existing literature. Firstly, this study will explore the direct relationship between store image dimensions and perceived value, brand awareness and customer satisfaction in retail grocery stores. This discovery may provide an extension of the relationship of store image discovered through the main construct in the existing literature. Secondly, the S-O-R model is used as the theoretical infrastructure to investigate the effect of store image on other variables. This will provide an infrastructure for explaining the relationships between similar constructs in future research. Finally, it provides evidence on how retail markets should improve store image, achieve higher brand awareness and greater customer satisfaction, increase perceived value with find, and therefore improve store performance.

The structure of this study is as follows. In the second section, the theoretical background of the study and the relationship between the used theory and the variables in the research model is explained. In addition, hypotheses regarding the relationship between variables are also explained in this section. In the third section, the methodology is included. In the fourth section, the findings are explained; in the fifth section, the results of the study are discussed and suggestions for future studies are made.

#### 2. Theoretical Background and Hypothesis Development

#### 2.1. Stimulus-Organism-Response (Stimulus-Organism-Response: S-O-R) Paradigm

Mehrabian and Russell's (1974) S-O-R model describes how humans respond to environmental stimuli in three stages: stimulus, organism, and response. Following changes in the inner personality, such as exposure to environment-stimulating sensory systems (stimulus) and emotions or thoughts (organism), affect approach-avoidance behaviors (response) that respond to the environment, according to the S-O-R model (Lee et al., 2021: 535). This model aims to integrate individuals' perceptions and feelings about external stimuli and their individual responses to explain positive or negative behaviors that are subsequently created (Chen and Yao, 2018: 2). Donovan and Rossiter (1982) applied the S-O-R model to retail contexts and discovered that shopping experiences (stimulus) in a retail store lead to changes in consumers' inner identities (organism), and that these changes (organism) mediate the causality between shopping experiences (stimulus) and store preferences (response).

Despite its origins in environmental psychology, the S-O-R model has been used in numerous studies in the marketing literature to reveal the effects of stimuli on consumer behavior in the retail industry (Chang et al., 2011; Kim and Lennon, 2013; Chen and Yao, 2018; Mkedder et al., 2021; Tuncer, 2021). There are also studies combining the store image with the S-O-R model (Oh et al., 2008; Kim et al., 2009; Decré and Pras, 2013; Saricam, 2022). Adopting the S-O-R model while examining consumer behavior helps to distinguish between environmental stimuli and internal and external behaviors of consumers (Chen and Yao, 2018: 2). This model shows that the created environment (S - Stimulus) can affect the customer's mood (O - Organism) and evoke behavioral response (R - Response) (Goi et al., 2014: 462).

Store image consists of a number of components such as merchandise, price and physical characteristics. These components that make up the image can be an environmental stimulus for consumers. For example, the excellent service provided by the store staff can increase the satisfaction and excitement of customers (Kim and Lennon, 2013). Therefore, image can affect the cognitive and emotional mood of consumers. Tian et al. (2022) used image as an environmental stimulus in their study. On the other hand, perceived value (Wu and Li, 2018),

customer satisfaction (Dagger and David, 2012) and brand awareness (Xu, Bai, and Li, 2020., 2020) can create an emotional and cognitive state in consumers with the effect of environmental stimuli. Hewei and Youngsook (2022) used purchase intention as a reaction factor. In light of this information, store image dimensions (stimulus), brand awareness, satisfaction, perceived value (organism) and purchase intention (response) were used in this study. The research model created in this context is shown in Figure 1.

#### 2.2. Store Image Dimensions

Store image is defined as the set of brand associations associated with the store in the consumer's memory. It focused on factors such as the dimensions of the store image, the quality and variety of the products sold, the prices of the products, the physical facilities of the store and the services provided by the sales personnel (Erdil, 2015: 199). Through the manipulation of store attributes, retailers can develop strong and unique retail brand associations, namely store image (Noordwyk, 2008:15). Retailers can create a brand/store image among consumers based on various factors, including the range of products they offer, their pricing policies, the quality of their services, and other related aspects (Keller, 1993: 11). The image of a store serves not only as a direct indicator of store quality, but also as a risk mitigating factor (Semeijn et al., 2004: 249). The perception of consumers regarding the extensive range of products and services offered by a retailer within a single establishment holds a significant impact on the formation of the store's image (Ailawadi and Keller, 2004: 334).

Store image is seen as a multidimensional concept that includes some elements for retail stores. For example, Graciola et al. (2020) discussed the dimensions of price level, merchandise, store atmosphere, customer service and architectural structure in the context of store image. On the other hand, Ulusu (2009) divided the store image into three dimensions: physical features, after-sales service and employees. Noordwyk (2008), on the other hand, collected the dimensions of store image defined in the literature in eight dimensions store atmosphere, convenience, facilities, corporate, product, promotion, sales personnel and service. Semeijn et al. (2004: 257) argued that a better understanding of the effects of various store image factors could lead to greater strategic consistency and better resource allocation decisions.

There are studies in the literature examining the relationship between store image and purchase intention. For example, Wu et al. (2011) found that store image dimensions such as product variety, product quality, price, value for money, and store atmosphere have a direct and positive effect on purchase intention. Porral and Lang (2015), in their study of the Spanish market, revealed that variables such as price, familiarity, and store image greatly affect purchase intention. Mathur and Gangwani (2016), in their study in India, showed that store image significantly affects the purchase intention of private label apparel brands in retail stores. Graciola et al. (2020), on the other hand, investigated the relationship between store image and purchase intention on different store formats in Brazil and concluded that there is a direct significant effect on this relationship. In this study, the store image consists of 4 dimensions adapted from previous store image studies (Price level, customer service, merchandise and architecture project).

Price Level. Pricing is one of the most important issues of retail competition (Zielke, 2006: 297). Customers are more satisfied when they shop at a low-cost store because they can buy products that are proportional to their purchasing power (Jinfeng and Zhilong, 2009: 489).

The price level refers only to the amount of money customers have to pay (Zielke, 2006: 300). Graciola et al. (2018: 209) showed that low price level affects purchase intention. Erdil (2015), on the other hand, concluded that price image has a significant effect on consumers' purchase intention in his study investigating the effects of brand image, price image, and perceived risk on consumers' store image and purchase intention.

Merchandise. Customers' perception of product variety is a factor that affects their shopping preferences. Therefore, the products must be well stocked and displayed correctly (Graciola et al., 2020: 3). Product perception refers to the degree to which a product category is associated with a store in the minds of consumers. A high level of product perception corresponds to a strong perceptual link between a store and a product. Store image and product perception offer store-specific clues (Bao et al., 2011: 221). Mathur and Gangwani (2016) concluded that product quality, variety and style lead consumers to purchase private label products.

Customer service. In this study, within the scope of the customer service dimension of the store image, the appearance and physical attractiveness of the store employees and other non-verbal factors such as body language that contribute to these are also focused. Qualified features of store employees contribute to the perception of quality service offered by the store, and this affects the purchase intention (Graciola et al., 2020: 3). According to the study of Diallo (2012), it is emphasized that investment in the quality of customer service is necessary in order to make inferences about the purchasing behavior of consumers.

Architecture project. Retailers make distinctive visual identities a part of their store strategies in order to reinforce the power of their brands (Kirby and Kent, 2010). In addition, retail stores include the use of architecture in their strategies to present their brands to consumers. Designing stores from a commercial point of view is seen as a strategy for retail stores that facilitates the creation of distinctive visual identities and reinforces the brand's leadership and strengths in the market (Graciola et al., 2020: 3). Yuan et al. (2021) showed in their study that the architecture project has a very high impact on the consumer experience.

#### 2.3. The Relationship Between Store Image Dimensions and Brand Awareness

Brand awareness creates a specific brand image with strong associations. Since high brand awareness can be a sign of quality and loyalty, it leads the buyer to consider the brand at the point of purchase (Yoo et al., 2000: 197). The store image in the minds of customers is the foundation of brand equity (Ailawadi and Keller, 2004: 332). Brand awareness affects consumer decision making by influencing the formation and strength of brand associations in the brand/store image (Keller, 1993: 3). Brand awareness is the extent to which consumers recognize a specific brand, as well as a brand's ability to achieve a predetermined level of recognition and awareness (Sharifi, 2014: 45). Keller et al. (2011) regarded brand recognition and brand recall as two main constructs of brand awareness. According to Yoo et al. (2000), perceived quality, brand associations, and brand awareness can all impact brand equity by influencing brand loyalty. Graciola et al. (2020: 12), in their research on the relationship between store image and brand awareness, found a significant result with high effect. Huang and Sarigöllü (2012) found a positive relationship between price and brand awareness. From the point of view of brand awareness, an attractive in-store atmosphere and architectural structure offers great potential in terms of creating a unique store image and providing differentiation (Ailawadi and Keller, 2004). According to Keller (1993), consumers' recall of products in a store supports brand awareness. Graciola et al. (2020) found that investment in customer service has positive effects on brand awareness.

From this point of view, we propose the following hypotheses regarding store image dimensions and brand awareness:

H1a. Price level positively influences brand awareness.

H1b. Merchandise positively influences brand awareness.

H1c. Customer service positively influences brand awareness.

H1d. Architecture positively influences brand awareness.

#### 2.4. Store Image Dimensions and Customer Satisfaction Relationship

There is no single accepted measure for customer satisfaction, which has become an important structure in marketing. In the literature, customer satisfaction tends to be a combination of reactions after purchasing and consuming a product/service within a certain timeline (Dash et al., 2021: 612). The majority of current marketing research focuses on the impact of store image on customer satisfaction and loyalty (Jinfeng and Zhilong, 2009: 486). Because the level of customer satisfaction is derived from the approval or disapproval of expectations regarding all features of the service, satisfaction may be the strongest predictor of behavioral intentions (Grace and O'Cass, 2005: 228). On the other hand, addressing the hedonic and utilitarian motives of customers increases satisfaction (Bolton et al., 2021: 5). When purchasing decisions are made with the assistance or advice of store staff, the manner in which this service is provided has an effect on customer satisfaction. However, the extent to which interaction with store employees affects customer satisfaction may vary (Grace and O'Cass, 2005: 229). Theodoridis and Chatzipanagiotou (2009) stated that pricing and products are the main determinants of customer satisfaction. Kursunluoglu (2014) showed that customer service is effective in customer satisfaction and loyalty. Jalil et al. (2016) found that the architectural structure and atmosphere of the store (facility aesthetics, ambiance, spatial layout and employee factor) have a significant impact on customer satisfaction.

From this point of view, we propose the following hypotheses regarding store image dimensions and customer satisfaction:

H2a. Price level positively influences customer satisfaction.

H2b. Merchandise positively influences customer satisfaction.

H2c. Customer service positively influences customer satisfaction.

H2d. Architecture positively influences customer satisfaction.

#### 2.5. The Relationship Between Store Image Dimensions and Perceived Value

In research on consumer behavior, perceived value is used as an important antecedent (Jin et al., 2015: 85). Perceived value includes utilitarian value and hedonic value (Chang and Tseng, 2013: 865). By bringing together the customer and the retailer, the store's image influences perceived value in terms of both hedonic and utilitarian values. As a result, perceived value is determined by the benefits versus sacrifices that customers accept when purchasing a product or service (Graciola et al., 2020: 3). This service delivery is important in the value equation because the store's service benefits customers during the retail exchange experience (Grace and O'Cass, 2005: 230). It is assumed that stimuli in retail environments, such as music and ambient odors influence consumers' internal evaluations, such as emotional responses, which in turn elicits approach or avoidance responses. When these

stimuli are used correctly, the customer's perception of the store environment can be positively influenced, making the location more convenient for shopping (Spangenberg et al., 2006: 1282). Ligas and Chaudhuri (2012) studied a comprehensive model that explains the effect between the price level and perceived value and obtained positive results. Jalil et al. (2016) found that the architectural structure and atmosphere of the store (facility aesthetics, ambiance, spatial layout, and employee factor) had a significant impact on perceived value. Kumar (2017) argues that stores can increase perceived value by offering sufficient goods and affordable prices. Helkkula and Kelleher (2010) found significant results between customer service experience and perceived value.

Therefore, we propose the following hypotheses regarding store image dimensions and perceived value:

H3a. Price level positively influences perceived value.

H3b. Merchandise positively influences perceived value.

H3c. Customer service positively influences perceived value.

H3d. Architecture positively influences perceived value.

# 2.6. The Relationship Between Brand Awareness, Customer Satisfaction and Perceived Value and Purchasing Intention

The likelihood and willingness of consumers to purchase a specific product or service is referred to as purchasing intention (Wu et al., 2011). Purchase intention represents the degree of probability and willingness of consumers to purchase the product or service. Brand awareness, on the other hand, shows that consumers recognize and remember the brand, which can reflect the attitude of consumers towards the brand (Tan et al., 2021: 3). Brand awareness is the measure of a brand's accessibility in the customer's memory (Shahid et al., 2017: 35) and has a significant impact on consumer decision-making. In this context, consumers typically make decisions based on brand awareness. A well-known brand is much more likely to be chosen by consumers than an unknown brand (Huang and Sarigöllü, 2012: 93). According to Huang and Sarigöllü (2012), brand awareness has a positive relationship and effect on customer reactions. While this relationship represents improved brand performance, it also influences consumer purchasing decisions and intentions. As a result, brand awareness is critical in the customer's decision-making process and serves as a guide in purchasing decisions. Shahid et al. (2017), a brand with high brand awareness will achieve more growth in the market. Therefore, it will help the company to make profits and eventually there will be an increase in market share and profitability. Therefore, for this study, it is important to know the effects of brand awareness on purchase intention. Accordingly, we propose the following hypotheses:

H4. Brand awareness positively influences purchase intentions

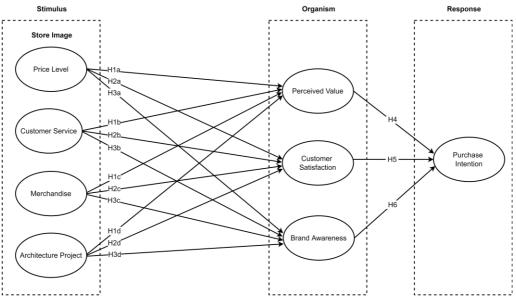
Customer satisfaction is widely acknowledged as a significant consumer response variable (Grace and O'Cass, 2005: 230). Consumers who are more satisfied are more likely to repurchase and recommend the product they purchased. In other words, as customer satisfaction rises, repeat purchases may become more common (Kuo et al., 2009: 890). Customer satisfaction is considered a good indicator of purchase intention, a strong predictor of customer loyalty, and a combination of transaction-specific evaluation and overall evaluation (Dash et al., 2021: 612). Accordingly, we propose the following hypotheses:

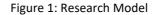
#### H5. Customer satisfaction positively influences purchase intentions

Zeithaml (1988: 14) defines perceived value as "the consumer's overall assessment of the usefulness of a product or service based on his perceptions of what is given and received". Zeithaml (1988) points out that the customer sees value in different ways. Some customers describe it simply as a low price, while others simply see the benefits they get. Others consider quality as a value obtained from the product or service they pay for, or view value as the value they get in return for what they give. The research conducted by Konuk (2018) confirms that perceived value increases purchase intention. As a result, consumers tend to buy from stores that offer products at maximum value. Accordingly, we propose the following hypotheses:

H6. Perceived value positively influences purchase intention.

Figure 1 depicts the research model developed within the framework of the S-O-R model.





#### 3. Method

The purpose of this study was to investigate the relationship between store image, brand awareness, satisfaction, and perceived value in retail markets using the Stimulus-Organism-Response (S-O-R) model. The design of the research is relational and the quantitative research method is used. Furthermore, the data was collected using the convenience sampling method. The data collected by the online survey method are tested using partial least squares structural equation modeling (PLS-SEM).

#### 3.1. Sampling and Data Collection

The sample of this study consists of individuals over the age of 18. Social networking platforms such as Instagram, Facebook, Twitter and WhatsApp were used to reach the target participants. Before collecting primary data, a face validity test was performed. First, the questionnaires were distributed to 37 participants in a pilot study. The participants were

asked if there was any uncertainty in the scale items, and they were asked to complete a questionnaire. Adjustments were made on some items in line with the suggestions of the participants. Opinions of one expert and three academicians were taken on content validity and translation processes. Furthermore, the obtained data were analyzed, and the factor loadings and other item values were controlled.

A total of 210 people participated in the online survey. 57.1% of the 210 participants were female and 42.9% were male. The sample's age distribution shows that the majority of participants are young. 51.4% of the participants are under the age of 34 and 35.7% are between the ages of 35-49. 62.4% of the respondents have a bachelor's degree or higher.

#### 3.2. Scale Design

All scales used in this study were taken from the previous literature. A comprehensive literature review was carried out in order to create a questionnaire. The scales determined as a result of the literature review were adapted and included in the survey. The sources used for the survey are presented in Table 1.

Scales		Number of Items	Scale Creation Format	Resources
	Price Level (PL)	4	Adapted	Zielke and Toporowski (2012)
Store	Customer Service (CSE)	5	Adapted	Theodoridis and Chatzipanagiotou (2009)
Image	Merchandise (ME)	5	Adapted	Kumar and Kim (2014)
	Architecture Project (AP)	4	Adapted	Wang et al. (2012)
Brand A	Brand Awareness (BA)		Adapted	Yoo et al. (2000)
Custom	Customer Satisfaction (CSA)		Adapted	Slack et al. (2020)
Perceived Value (PV)		6	Adapted	De Toni and Mazzon (2014)
Purchase Intention (PI)		4	Adapted	Watanabe (2014)W14)

Table 1: Scales and Resources Utilized

The questionnaire form consists of six parts. The first part includes store image, the second part includes perceived value, the third part includes customer satisfaction, the fourth part includes brand awareness, and the fifth part includes purchase intention scales. In the sixth part, there are statements about the demographic characteristics of the participants (age, gender, education level and monthly income and monthly grocery shopping amount). The survey parts were formed in accordance with the 5-point Likert Scale Type, between 1 and 5 as "1 = 1 strongly disagree", "5 = 1 strongly agree". There are 37 items in total in the questionnaire, excluding demographic information. Variables and scale items are given in Appendix 1.

#### 3.3. Data Analysis

The collected data were analyzed with SmartPLS software using Structural equation modeling (SEM). Before the analysis of the research model, reliability and validity analyzes of the structures included in the research were carried out. In this context, reliability, convergence and divergence validity were evaluated.

Variables	Items	Loadings	Cronbach's $\alpha$	CR	AVE	
	PL1	0.871		0.959	0.000	
Price Level (PL)	PL2	0.549	- 0.774			
Price Level (PL)	PL3	0.843	- 0.774	0.858	0.608	
	PL4	0.814	-			
	ME1	0.715				
	ME2	0.774	0.753		0.504	
Merchandise (ME)	ME3	0.682		0.835		
	ME4	0.742	-			
	ME5	0.626	-			
	CSE1	0.841			0.691	
	CSE2	0.883	-			
Customer Service (CSE)	CSE3	0.870	0.887	0.918		
	CSE4	0.840	-			
	CSE5	0.713	_			
	AP1	0.929				
	AP2	0.923	-	0.950	0.827	
Architecture Project (AP)	AP3	0.923	0.930			
	AP4	0.861	-			
	PV1	0.505		0.910	0.634	
	PV2	0.847	-			
Denotional Materia (DM)	PV3	0.899	-			
Perceived Value (PV)	PV4	0.829	- 0.878			
	PV5	0.879	-			
	PV6	0.751				
	CSA1	0.894		0.908	0.767	
Customer Satisfaction (CSA)	CSA2	0.908	0.848			
	CSA3	0.824				
	BA1	0.685			0.503	
	BA2	0.788	-	0.831		
Brand Awareness (BA)	BA3	0.781	0.758			
	BA4	0.829	-			
	BA5	0.792	-			
	PI1	0.913			0.774	
	PI2	0.900	- 0.903	0.932		
Purchase Intention (PI)	PI3	0.827				
	PI4	0.877	-			

Table 2: Measurement Model Results

#### 4. Findings

#### 4.1. Common Method Variance

Before applying the PLS method, it is necessary to examine the data for the presence of common method bias (Tehseen et al., 2017). The most commonly used method to examine common method variance is Harman's Single Factor Test. This test is performed to determine whether a single factor explains the variance in the collected data (Chang et al., 2010). Accordingly, all items were subjected to factor analysis under a single factor. Data were analyzed with SPSS. The percentage of variance explained by a single factor was 35.8%. The results show that there is no problem with common method variance in the study.

#### 4.2. Reliability and Validity

The validity and reliability of the research model were tested using the measurement model. The measurement model results are shown in Table 2. To test its reliability, Cronbach's alpha and composite reliability (CR) coefficients were examined. According to the measurement model results in Table 2, it is observed that cronbach's alpha values vary between 0.753 and 0.930 and CR values vary between 0.831 and 0.950. Therefore, it shows that both parameters exceed the threshold value of 0.7 (Fornell and Larcker, 1981), which provides the reliability requirement, and the reliability of the scales is ensured.

For construct validity, convergent and discriminant validity were examined. The mean variance (AVE) and indicator loads extracted for convergent validity were examined. It is expected that the explained mean variance (AVE) value will be  $\geq 0.50$  (Fornell and Larcker, 1981) and factor loads  $\geq 0.50$  (Hair et al., 2021: 96). Accordingly, as shown in Table 2, all AVE values are above the recommended 0.5 level. The loadings of all items are above the expected threshold of  $\geq 0.5$ . Accordingly, the convergent validity was confirmed. Only BA06 was excluded because it gave results below the expected value (-0.047).

For discriminant validity, Fornell-Larcker criterion, cross-loads and HTMT ratio were examined. According to the Fornell and Larcker criterion, which is the first method, the square roots of AVE must exceed the correlation coefficients of each latent variable (Fornell and Larcker, 1981). According to the information in Table 3, the validity was confirmed since the condition that the Fornell Larcker values were higher than the correlation values in the rows and columns of the latent variables was met.

	PV	PL	BA	CSE	CSA	AP	Ы	ME
PV	0.796							
PL	0.619	0.780						
BA	0.393	0.313	0.709					
CSE	0.560	0.337	0.353	0.832				
CSA	0.656	0.514	0.467	0.528	0.876			
AP	0.586	0.309	0.221	0.568	0.495	0.909		
PI	0.591	0.485	0.628	0.460	0.722	0.396	0.880	
ME	0.585	0.445	0.286	0.442	0.561	0.490	0.485	0.710

In the second step, cross factor loadings were examined. Chin (1998) proposed determining discriminant validity by determining whether each factor loading is greater than all of its cross-loadings. Table 4 shows that each factor loading is greater than all cross loadings.

PV010.5050.2580.2620.2410.3380.3710.360PV020.8470.5030.3330.5420.5980.5160.524PV030.8990.5710.3290.5270.5610.5360.506PV040.8290.5470.3390.4680.5280.5050.459PV050.8790.5580.3540.4510.5630.4850.525PV060.7510.4570.2570.3780.5050.3660.436PL010.6250.8710.2220.3440.4850.3820.409PL020.3370.5490.2420.2660.3000.1810.249PL030.4580.8430.2750.2580.4230.1760.435PL040.4650.8140.2540.1730.3690.1860.396BA010.3460.3380.6850.2880.3270.1130.488	0.215 0.570 0.496 0.516 0.510 0.410 0.420 0.152 0.382 0.388 0.320 0.203 0.203 0.141 0.252 0.169
PV030.8990.5710.3290.5270.5610.5360.506PV040.8290.5470.3390.4680.5280.5050.459PV050.8790.5580.3540.4510.5630.4850.525PV060.7510.4570.2570.3780.5050.3660.436PL010.6250.8710.2220.3440.4850.3820.409PL020.3370.5490.2420.2660.3000.1810.249PL030.4580.8430.2750.2580.4230.1760.435PL040.4650.8140.2540.1730.3690.1860.396BA010.3460.3380.6850.2880.3720.2610.376	0.496 0.516 0.510 0.410 0.420 0.152 0.382 0.388 0.320 0.203 0.141 0.252
PV040.8290.5470.3390.4680.5280.5050.459PV050.8790.5580.3540.4510.5630.4850.525PV060.7510.4570.2570.3780.5050.3660.436PL010.6250.8710.2220.3440.4850.3820.409PL020.3370.5490.2420.2660.3000.1810.249PL030.4580.8430.2750.2580.4230.1760.435PL040.4650.8140.2540.1730.3690.1860.396BA010.3460.3380.6850.2880.3720.2610.376	0.516 0.510 0.410 0.420 0.152 0.382 0.388 0.320 0.203 0.141 0.252
PV050.8790.5580.3540.4510.5630.4850.525PV060.7510.4570.2570.3780.5050.3660.436PL010.6250.8710.2220.3440.4850.3820.409PL020.3370.5490.2420.2660.3000.1810.249PL030.4580.8430.2750.2580.4230.1760.435PL040.4650.8140.2540.1730.3690.1860.396BA010.3460.3380.6850.2880.3720.2610.376	0.510 0.410 0.420 0.152 0.382 0.388 0.320 0.203 0.141 0.252
PV06         0.751         0.457         0.257         0.378         0.505         0.366         0.436           PL01         0.625         0.871         0.222         0.344         0.485         0.382         0.409           PL02         0.337         0.549         0.242         0.266         0.300         0.181         0.249           PL03         0.458         0.843         0.275         0.258         0.423         0.176         0.435           PL04         0.465         0.814         0.254         0.173         0.369         0.186         0.396           BA01         0.346         0.338         0.685         0.288         0.372         0.261         0.376	0.410 0.420 0.152 0.382 0.388 0.320 0.203 0.141 0.252
PL01         0.625         0.871         0.222         0.344         0.485         0.382         0.409           PL02         0.337         0.549         0.242         0.266         0.300         0.181         0.249           PL03         0.458         0.843         0.275         0.258         0.423         0.176         0.435           PL04         0.465         0.814         0.254         0.173         0.369         0.186         0.396           BA01         0.346         0.338         0.685         0.288         0.372         0.261         0.376	0.420 0.152 0.382 0.388 0.320 0.203 0.141 0.252
PL02         0.337         0.549         0.242         0.266         0.300         0.181         0.249           PL03         0.458         0.843         0.275         0.258         0.423         0.176         0.435           PL04         0.465         0.814         0.254         0.173         0.369         0.186         0.396           BA01         0.346         0.338         0.685         0.288         0.372         0.261         0.376	0.152 0.382 0.388 0.320 0.203 0.141 0.252
PL03         0.458         0.843         0.275         0.258         0.423         0.176         0.435           PL04         0.465         0.814         0.254         0.173         0.369         0.186         0.396           BA01         0.346         0.338         0.685         0.288         0.372         0.261         0.376	0.382 0.388 0.320 0.203 0.141 0.252
PL04         0.465         0.814         0.254         0.173         0.369         0.186         0.396           BA01         0.346         0.338         0.685         0.288         0.372         0.261         0.376	0.388 0.320 0.203 0.141 0.252
<b>BA01</b> 0.346 0.338 <b>0.685</b> 0.288 0.372 0.261 0.376	0.320 0.203 0.141 0.252
	0.203 0.141 0.252
BA02         0.309         0.282         0.788         0.248         0.327         0.113         0.488	0.141 0.252
	0.252
<b>BA03</b> 0.242 0.217 <b>0.781</b> 0.289 0.312 0.106 0.478	
BA04         0.336         0.241         0.829         0.286         0.414         0.189         0.557	0 160
BA05         0.243         0.102         0.792         0.243         0.349         0.152         0.515	0.109
<b>CSE01</b> 0.444 0.281 0.329 <b>0.841</b> 0.428 0.444 0.404	0.360
<b>CSE02</b> 0.403 0.238 0.312 <b>0.883</b> 0.407 0.416 0.373	0.293
<b>CSE03</b> 0.512 0.361 0.342 <b>0.870</b> 0.510 0.486 0.413	0.379
<b>CSE04</b> 0.448 0.207 0.263 <b>0.840</b> 0.384 0.486 0.293	0.400
CSE05         0.503         0.290         0.210         0.713         0.446         0.517         0.416	0.396
CSA01         0.638         0.521         0.447         0.511         0.894         0.432         0.709	0.483
<b>CSA02</b> 0.604 0.441 0.373 0.473 <b>0.908</b> 0.514 0.619	0.532
<b>CSA03</b> 0.465 0.377 0.411 0.395 <b>0.824</b> 0.342 0.560	0.458
AP01         0.565         0.311         0.222         0.535         0.502         0.929         0.401	0.475
AP02         0.505         0.283         0.260         0.500         0.456         0.923         0.398	0.467
AP03         0.532         0.244         0.158         0.526         0.391         0.923         0.325	0.431
AP04         0.528         0.279         0.159         0.502         0.441         0.861         0.308	0.405
PI01         0.445         0.408         0.637         0.390         0.600         0.296         0.913	0.410
PIO2         0.441         0.350         0.591         0.322         0.559         0.290         0.900	0.394
PI03         0.702         0.546         0.482         0.526         0.743         0.453         0.827	0.498
PI04         0.453         0.371         0.503         0.352         0.609         0.331         0.877	0.387
ME01         0.412         0.328         0.196         0.239         0.418         0.286         0.418	0.715
ME02         0.382         0.361         0.207         0.272         0.395         0.400         0.358	0.774
<b>ME03</b> 0.366 0.370 0.279 0.310 0.357 0.285 0.321	0.682
ME04         0.540         0.306         0.138         0.374         0.464         0.444         0.290	0.742
ME05         0.347         0.211         0.215         0.373         0.340         0.304         0.348	0.626

Table 4: Cross Factor Loads

#### 4.3. Structural Model

After the measurement model was verified, as a second step, a path analysis test was applied to test the hypotheses. The effect levels between the variables were analyzed using the SmartPLS program. While examining the relationship between the observed variables and latent variables in the measurement model, the relationships between the latent structures that constitute the aims of the research were tested at this stage. In this study, 15 hypotheses were tested. While 13 of these hypotheses were accepted, 2 of them were rejected. The analysis of the structural model including  $R^2$ , beta ( $\beta$ ) and P values obtained as a result of the analysis is presented in Figure 2.

In the table of hypothesis results in Table 5, the results of the dimensions of the store image such as price level, customer service, merchandise and architecture project on perceived value, customer satisfaction and brand awareness are seen.

The dimensions of store image are price level (H1a,  $\beta$ =0.384, P<0.00), customer service (H1b,  $\beta$ =0.194, P<0.01), merchandise (H1c,  $\beta$ =0.201, P<0.00) and architecture project (H1d). ,  $\beta$ =0.194, P<0.01), there is a positive and significant relationship on the perceived value. Accordingly, H1a, H1b, H1c and H1d were accepted. On the other hand, the dimensions of the store image are price level (H2a,  $\beta$ =0.272, P<0.00), customer service (H2b,  $\beta$ =0.238, P<0.00), merchandise (H2c,  $\beta$ =0.263, P<0.00) and architecture project (H2d,  $\beta$ =0.146, P<0.05) there is a positive and significant relationship on customer satisfaction. Accordingly, H2a, H2b, H2c and H2d were accepted. Finally, while price level (H3a,  $\beta$ =0.185, P<0.05) and customer service (H3b,  $\beta$ =0.268, P<0.01) found a positive and significant relationship on brand awareness; merchandise (H3c,  $\beta$ =0.100, P<1.126) and architecture project (H3d,  $\beta$ =-0.043, P<0.592) do not have a positive and significant relationship on brand awareness. Accordingly, H3a, H3b were accepted, while H3c and H3d were rejected.

On the other hand, the effects of perceived value, customer satisfaction and brand awareness on purchase intention were also examined. As a result of the findings obtained in this context, a positive and significant relationship was found between perceived value and purchase intention (H4,  $\beta$ =0.151, P<0.05). A positive and significant relationship was found between customer satisfaction and purchase intention (H5,  $\beta$ =0.454, P<0.00). A positive and significant relationship was found between customer satisfaction and purchase intention (H5,  $\beta$ =0.454, P<0.00). A positive and significant relationship was found between brand awareness and purchase intention (H6,  $\beta$ =0.361, P<0.00). Accordingly, hypotheses H4, H5 and H6 were accepted.

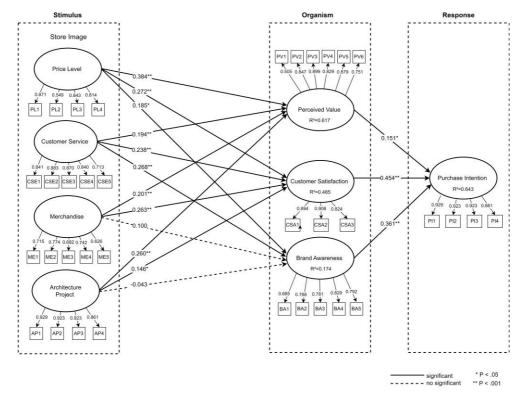


Figure 2: Analysis of the Structural Model

	Hypothesis	Path coefficient (β)	t-value	p-value	Result
PL -> PV	H1a	0.384	7.226	0.000	Supported
CSE -> PV	H1b	0.194	3.337	0.001	Supported
ME -> PV	H1c	0.201	3.960	0.000	Supported
AP -> PV	H1d	0.260	4.694	0.000	Supported
PL -> CSA	H2a	0.272	5.722	0.000	Supported
CSE -> CSA	H2b	0.238	3.649	0.000	Supported
ME -> CSA	H2c	0.263	3.516	0.000	Supported
AP -> CSA	H2d	0.146	2.100	0.036	Supported
PL -> BA	H3a	0.185	2.512	0.012	Supported
CSE -> BA	H3b	0.268	3.289	0.001	Supported
ME -> BA	H3c	0.100	1.126	0.261	Not supported
AP -> BA	H3d	-0.043	0.592	0.554	Not supported
PV -> PI	H4	0.151	2.425	0.016	Supported
CSA -> PI	H5	0.454	7.068	0.000	Supported
BA -> PI	H6	0.361	7.076	0.000	Supported
*** PL: Price Level, CSE: Customer Service, ME: Merchandise, AP: Architecture Project, PV: Perceived Value, CSA:					

Customer Satisfaction, BA: Brand Awareness, PI: Purchase Intention

#### 5. Discussion and Conclusion

Based on the S-O-R framework, the main purpose of this study is to examine the relationships between price level (S), customer service (S), merchandise (S) and architecture project (S), perceived value (O), customer satisfaction (O), brand awareness (O) and purchase intention (R). It is thought that the findings of this study contribute to the literature.

According to the research findings, price level, customer service, merchandise and architecture project have a positive and significant effect on customer satisfaction. Therefore, these findings show that maintaining an appropriate price level for the customer, providing product variety, equipping sales staff with the competencies to represent the store and investing in the attractiveness of the store architecture (stimuli such as decor, music and ambient odours) can increase customer satisfaction. Product and price level are the dimensions that have the highest impact on customer satisfaction. Similarly, it was confirmed that image dimensions have a positive and significant effect on perceived value. It can be stated that price level has the strongest effect on perceived value. This finding shows that customers are more price sensitive and have a cost-benefit based perspective. The customer service dimension has the weakest effect. Therefore, this finding shows that the level of customer service is a less utilitarian factor on the customer. While price level and customer service have a positive effect on brand awareness, architectural structure and product have no effect on brand awareness. In previous studies, contradictory results have emerged on the relationship between store image and brand awareness. Therefore, these different results may be due to the samples obtained from different types of shopping stores. For example, consumers who shop in price competition-oriented grocery stores may have an awareness of the price level of the brand. Therefore, the architectural structure of such stores may not create a brand association in the customer. The relationship between perceived value, customer satisfaction and brand awareness and purchase intention was confirmed by positive and significant effects. These findings indicate that a good image and a high awareness brand can increase customer satisfaction and improve customer purchase intentions. These results are consistent with Chi et al. (2009), Kuo et al. (2009) and Jiao et al. (2021), is consistent with the results of studies developed by.

The findings of this study offer several theoretical contributions to the existing literature. Firstly, in previous studies (Chang and Tseng, 2013; Graciola et al., 2020; Sharifi, 2014), the relationship between store image and other dependent variables has been analysed on the basis of the main construct. In this study, the relationship between store image dimensions and other dependent variables was directly explored and the impact level of each image dimension was revealed in more detail. For example, previous studies (Beneke and Zimmerman, 2014; Jinfeng and Zhilong, 2009) have revealed different results between store image and brand awareness. However, it was unclear which store image dimensions were effective in these results. This uncertainty has been clarified with the findings of this study. Therefore, the literature on store image has been expanded. Secondly, the theoretical background of the research model of this study is the S-O-R model. Therefore, since this theoretical background is used for the first time within the framework of the model formed by these variables, it has created an infrastructure for similar future studies. Thirdly, perceived value, customer satisfaction and brand awareness of the dimensions of store image within the framework of retail grocery stores have been tested for the first time in this study. Therefore, these findings provide important contributions to the literature. Finally, the results of previous studies have become stronger by confirming the effect of perceived value, customer satisfaction and brand awareness on purchase intention.

The findings of this study provide various managerial contributions for retail stores. According to the findings of this study, price level affects customer satisfaction, perceived value and brand awareness. Therefore, the fact that the products offered to customers are cheaper and more favourable than competitor stores may affect customer satisfaction and perceived value. On the other hand, the cheap product approach may increase brand awareness by creating an image in the consumer. Moreover, product, customer service and architectural structure affect customer satisfaction and perceived value. These findings suggest that businesses with quality products, product variety and sufficient stock can increase consumer satisfaction and perceived value by creating an image. On the other hand, polite, friendly and empathetic store personnel can positively affect consumers. Therefore, it may be useful for businesses to provide customer service training to their staff. Moreover, the importance given by business managers to issues such as the atmosphere, lighting and decoration of the store may affect the satisfaction and perceived value of consumers.

#### 5.1. Limitations and Recommendations

There are some limitations to the study that should be addressed in future research. This research is limited to data obtained through an online survey. In future studies, data can be physically collected in market environments. On the other hand, most of the factors in the research model, which includes the important factors affecting consumers, are of a quality that can attract the attention of researchers who examine their purchasing behavior. More research is needed to determine the extent to which these factors change consumers' purchasing behavior. The findings reflect the consumer preferences of retail markets. As a result, caution should be taken when generalizing these study findings to other retail categories. Finally, using environmental factors, this study can be replicated and applied to other retail sectors.

#### References

Aghekyan-Simonian, M., Forsythe, S., Suk Kwon, W., & Chattaraman, V. (2012). The role of product brand image and online store image on perceived risks and online purchase intentions for apparel. *Journal of Retailing and Consumer Services*, 19(3), 325–331. https://doi.org/10.1016/J.JRETCONSER.2012.03.006

Ailawadi, K. L., & Keller, K. L. (2004). Understanding retail branding: Conceptual insights and research priorities. *Journal of Retailing*, *80*(4), 331–342. https://doi.org/10.1016/j.jretai.2004.10.008

Bao, Y., Bao, Y., & Sheng, S. (2011). Motivating purchase of private brands: Effects of store image, product signatureness, and quality variation. *Journal of Business Research*, *64*(2), 220–226. https://doi.org/10.1016/j.jbusres.2010.02.007

Beneke, J., & Zimmerman, N. (2014). Beyond private label panache: the effect of store image and perceived price on brand prestige. *Journal of Consumer Marketing*.

Bolton, R. N., Gustafsson, A., Tarasi, C. O., & Witell, L. (2021). Managing A Global Retail Brand in Different Markets: Meta-Analyses of Customer Responses to Service Encounters. *Journal of Retailing*. https://doi.org/10.1016/j.jretai.2021.03.004

Chang, E.-C., & Tseng, Y.-F. (2013). Research note: E-store image, perceived value and perceived risk. *Journal of Business Research*, *66*(7), 864–870. https://doi.org/10.1016/j.jbusres.2011.06.012

Chang, H. J., Eckman, M., & Yan, R. N. (2011). Application of the stimulus-organism-response model to the retail environment: The role of hedonic motivation in impulse buying behavior. *International Review of Retail, Distribution and Consumer Research, 21*(3), 233–249. https://doi.org/10.1080/09593969.2011.578798

Chang, S. J., Van Witteloostuijn, A., & Eden, L. (2010). From the Editors: Common method variance in international business research. *Journal of International Business Studies*, *41*(2), 178–184. https://doi.org/10.1057/jibs.2009.88

Chen, C. C., & Yao, J. Y. (2018). What drives impulse buying behaviors in a mobile auction? The perspective of the Stimulus-Organism-Response model. *Telematics and Informatics*, *35*(5), 1249–1262. https://doi.org/10.1016/j.tele.2018.02.007

Chi, K. H., Huery, R. Y., & Ya, Ting Yang. (2009). The Impact of Brand Awareness on Consumer Purchase Intention: The Mediating Effect of Perceived Quality and Brand Loyalty. *The Journal of International Management Studies*, 4(1), 135–144.

Chin, W. W. (1998). Commentary: Issues and Opinion on Structural Equation Modeling. Içinde *MIS Quarterly* (C. 22, Sayı 1). Management Information Systems Research Center, University of Minnesota. http://www.jstor.org/stable/249674

Dagger, T. S., & David, M. E. (2012). Uncovering the real effect of switching costs on the satisfactionloyalty association: The critical role of involvement and relationship benefits. *European Journal of Marketing*, 46(3–4), 447–468. https://doi.org/10.1108/03090561211202558

Dash, G., Kiefer, K., & Paul, J. (2021). Marketing-to-Millennials: Marketing 4.0, customer satisfaction and purchase intention. *Journal of Business Research*, *122*(February 2020), 608–620. https://doi.org/10.1016/j.jbusres.2020.10.016

Decré, B. G., & Pras, B. (2013). Simulating in-store lighting and temperature with visual aids: Methodological propositions and S-O-R effects. *International Review of Retail, Distribution and Consumer Research*, 23(4), 363–393. https://doi.org/10.1080/09593969.2013.781050

Diallo, M. F. (2012). Effects of store image and store brand price-image on store brand purchase intention: Application to an emerging market. *Journal of Retailing and Consumer Services*, 19(3), 360–367. https://doi.org/10.1016/J.JRETCONSER.2012.03.010

Donovan, R. J., & Rossiter, J. R. (1982). Store Atmosphere: An Environmental Psychology Approach. *Journal of Retailing*, *58*(1), 34–57.

Erciş, S., Geçikli, F., & Kalafat Çat, A. (2016). Tüketicilerin mağaza imajı algıları ile mağaza sadakati arasındaki ilişkinin belirlenmesi : Bir alışveriş merkezinde uygulama Determination of the relationship between store loyalty and perception of consumers ' shop image : An application in a mall Giriş. *Abant Kültürel Araştırmalar Dergisi*, 1(2), 46–56.

Erdil, T. S. (2015). Effects of Customer Brand Perceptions on Store Image and Purchase Intention: An Application in Apparel Clothing. *Procedia - Social and Behavioral Sciences, 207,* 196–205. https://doi.org/10.1016/J.SBSPRO.2015.10.088

Fornell, C., & Larcker, D. F. (1981). Evaluating Structural Equation Models with Unobservable Variables and Measurement Error. *Journal of Marketing Research*, *18*(1), 39. https://doi.org/10.2307/3151312

Goi, M. T., Kalidas, V., & Zeeshan, M. (2014). Comparison of Stimulus-Organism-Response Framework between International and Local Retailer. *Procedia - Social and Behavioral Sciences*, 130, 461–468. https://doi.org/10.1016/j.sbspro.2014.04.054

Grace, D., & O'Cass, A. (2005). An examination of the antecedents of repatronage intentions across different retail store formats. *Journal of Retailing and Consumer Services*, 12(4), 227–243. https://doi.org/10.1016/j.jretconser.2004.08.001

Graciola, A. P., De Toni, D., de Lima, V. Z., & Milan, G. S. (2018). Does price sensitivity and price level influence store price image and repurchase intention in retail markets? *Journal of Retailing and Consumer Services*, 44(November 2017), 201–213. https://doi.org/10.1016/j.jretconser.2018.06.014

Graciola, A. P., De Toni, D., Milan, G. S., & Eberle, L. (2020a). Mediated-moderated effects: High and low store image, brand awareness, perceived value from mini and supermarkets retail stores. *Journal of Retailing and Consumer Services*, *55*(July 2019). https://doi.org/10.1016/j.jretconser.2020.102117

Graciola, A. P., De Toni, D., Milan, G. S., & Eberle, L. (2020b). Mediated-moderated effects: High and low store image, brand awareness, perceived value from mini and supermarkets retail stores. *Journal of Retailing and Consumer Services*, *55*, 102117. https://doi.org/10.1016/J.JRETCONSER.2020.102117

Hair, J. F., Hult, T. M. G., Ringle, C. M., Sarstedt, M., Danks, N. P., & Ray, S. (2021). Partial Least Squares Structural Equation Modeling (PLS-SEM) Using R. Içinde Handbook of Market Research. https://doi.org/10.1007/978-3-319-57413-4\_15

Helkkula, A., & Kelleher, C. (2010). Circularity of customer service experience and customer perceived value. *Journal of Customer Behaviour*, *9*(1), 37–53. https://doi.org/10.1362/147539210x497611

Hewei, T., & Youngsook, L. (2022). Factors affecting continuous purchase intention of fashion products on social E-commerce: SOR model and the mediating effect. *Entertainment Computing*, *41*(December 2021), 100474. https://doi.org/10.1016/j.entcom.2021.100474

Huang, R., & Sarigöllü, E. (2012). How brand awareness relates to market outcome, brand equity, and the marketing mix. *Journal of Business Research*, 65(1), 92–99. https://doi.org/10.1016/j.jbusres.2011.02.003

Jalil, N. A. A., Fikry, A., & Zainuddin, A. (2016). The Impact of Store Atmospherics, Perceived Value, and Customer Satisfaction on Behavioural Intention. *Procedia Economics and Finance*, *37*(16), 538–544. https://doi.org/10.1016/s2212-5671(16)30162-9

Jiao, C., Shen, X., & Wang, L. (2021). The Effect of Baby Food E-Store Image (for Ages 0–3) on Consumers' Purchase Intention. *Frontiers in Psychology*, *12*(November), 1–12. https://doi.org/10.3389/fpsyg.2021.796750

Jin, N., Lee, S., & Lee, H. (2015). The Effect of Experience Quality on Perceived Value, Satisfaction, Image and Behavioral Intention of Water Park Patrons: New versus Repeat Visitors. *International Journal of Tourism Research*, *17*, 82–95. https://doi.org/10.1002/jtr.1968

Jinfeng, W., & Zhilong, T. (2009). The impact of selected store image dimensions on retailer equity:

Evidence from 10 Chinese hypermarkets. *Journal of Retailing and Consumer Services*, 16(6), 486–494. https://doi.org/10.1016/j.jretconser.2009.08.002

Keller, K. L., Parameswaran, M. G., & Jacob, I. (2011). *Strategic brand management: Building, measuring, and managing brand equity*. Pearson Education India.

Keller, K. L. (1993). Conceptualizing, Measuring, and Managing Customer-Based Brand Equity. *Journal of Marketing*, *57*(1), 1–22.

Kim, J. E., Ju, H. W., & Johnson, K. K. P. (2009). Sales associate's appearance: Links to consumers' emotions, store image, and purchases. *Journal of Retailing and Consumer Services*, *16*(5), 407–413. https://doi.org/10.1016/j.jretconser.2009.06.001

Kim, J., & Lennon, S. J. (2013). Effects of reputation and website quality on online consumers' emotion, perceived risk and purchase intention: Based on the stimulus-organism-response model. *Journal of Research in Interactive Marketing*, 7(1), 33–56. https://doi.org/10.1108/17505931311316734

Kirby, A. E., & Kent, A. M. (2010). Architecture as brand: Store design and brand identity. *Journal of Product and Brand Management*, *19*(6), 432–439. https://doi.org/10.1108/10610421011085749

Konuk, F. A. (2018). The role of store image, perceived quality, trust and perceived value in predicting consumers' purchase intentions towards organic private label food. *Journal of Retailing and Consumer Services*, 43(March), 304–310. https://doi.org/10.1016/j.jretconser.2018.04.011

Kumar, A., & Kim, Y. K. (2014). The store-as-a-brand strategy: The effect of store environment on customer responses. *Journal of Retailing and Consumer Services*, 21(5), 685–695. https://doi.org/10.1016/j.jretconser.2014.04.008

Kumar, P. (2017). an Examination of the Antecedents of Customer Satisfaction, Behavioral Response and Intentions Among Retail Store Formats. *International Journal of Research -GRANTHAALAYAH*, *5*(1), 239–257. https://doi.org/10.29121/granthaalayah.v5.i1.2017.1887

Kuo, Y. F., Wu, C. M., & Deng, W. J. (2009). The relationships among service quality, perceived value, customer satisfaction, and post-purchase intention in mobile value-added services. *Computers in Human Behavior*, 25(4), 887–896. https://doi.org/10.1016/j.chb.2009.03.003

Kursunluoglu, E. (2014). Shopping centre customer service: Creating customer satisfaction and loyalty. *Marketing Intelligence and Planning*, *32*(4), 528–548. https://doi.org/10.1108/MIP-11-2012-0134

Lee, J., Lee, Y., & Kim, S. (2021). The Effects of Consumers' In-Store Technology Experience on Perceived Interactivity, Retail Brand Commitment, and Revisit Intention in a Korean Beauty Store. *International Journal of Human-Computer Interaction*, 37(6), 534–546. https://doi.org/10.1080/10447318.2020.1834730

Ligas, M., & Chaudhuri, A. (2012). The moderating roles of shopper experience and store type on the relationship between perceived merchandise value and willingness to pay a higher price. *Journal of Retailing and Consumer Services*, 19(2), 249–258. https://doi.org/10.1016/j.jretconser.2012.01.006

Martineau, P. (1958). The personality of the retail store.

Mathur, M., & Gangwani, S. (2016). The Effect of Retail Store Image Dimensions on Consumer's Purchase Intention of Private Label Brands. *International Journal of Research in Finance and Marketing*, *6861*(11), 31–46. http://euroasiapub.org/wp-content/uploads/2016/12/4FMNov-4253.pdf

Mehrabian, A., & Russell, J. A. (1974). An approach to environmental psychology. the MIT Press.

Mkedder, N., Bakir, M., & Lachachi, A. (2021). Investigating the Antecedents of Purchase Intention Toward Local Dairy Products: An Empirical Study Based on the SOR Model. *Central European Management Journal*, *29*(4), 124–148. https://doi.org/10.7206/cemj.2658-0845.62

Noordwyk, H. S. J. V. A. N. (2008). the Development of a Scale for the Measurement of the Perceived Importance of the Dimensions of Apparel Store Image By. Stellenbosch University, Dissertation presented for the Degree of Doctor of Consumer Science.

Oh, J., Fiorito, S. S., Cho, H., & Hofacker, C. F. (2008). Effects of design factors on store image and expectation of merchandise quality in web-based stores. *Journal of Retailing and Consumer Services*, *15*(4), 237–249. https://doi.org/10.1016/j.jretconser.2007.03.004

Porral, C. C., & Lang, M. F. (2015). Private Labels The role of manufacturer identification, Brand loyalty and image on purchase intention. *British Food Journal*, *117*(2), 506–522. https://doi.org/10.1108/BFJ-06-2014-0216

Porter, S. S., & Claycomb, C. (1997). The influence of brand recognition on retail store image. *Journal of Product & Brand Management*, 6(6), 373–387. https://doi.org/10.1108/10610429710190414

Sabanoglu, T. (2021). No Title. Statista.

Saricam, C. (2022). Analyzing the influence of store atmospherics on younger generation in apparel retail market with an extended S-O-R model. *Journal of Global Fashion Marketing*, *00*(00), 1–14. https://doi.org/10.1080/20932685.2022.2032794

Schlosser, A. E. (1998). Applying the Functional Theory of Attitudes to Understanding the Influence of Store Atmosphere on Store Inferences. *Journal of Consumer Psychology*, 7(4), 345–369. https://doi.org/10.1207/S15327663JCP0704\_03

Semeijn, J., van Riel, A. C. R., & Ambrosini, A. B. (2004). Consumer evaluations of store brands: Effects of store image and product attributes. *Journal of Retailing and Consumer Services*, 11(4), 247–258. https://doi.org/10.1016/S0969-6989(03)00051-1

Shahid, Z., Hussain, T., & Zafar, F. (2017). The Impact of Brand Awareness on the Consumers' Purchase Intention. *Journal of Accounting & Marketing*, *06*(01), 34–38. https://doi.org/10.4172/2168-9601.1000223

Sharifi, S. S. (2014). Impacts of the trilogy of emotion on future purchase intentions in products of high involvement under the mediating role of brand awareness. *European Business Review*, *26*(1), 43–63. https://doi.org/10.1108/EBR-12-2012-0072

Slack, N., Singh, G., & Sharma, S. (2020). The effect of supermarket service quality dimensions and customer satisfaction on customer loyalty and disloyalty dimensions. *International Journal of Quality and Service Sciences*, *12*(3), 297–318. https://doi.org/10.1108/IJQSS-10-2019-0114

Spangenberg, E. R., Sprott, D. E., Grohmann, B., & Tracy, D. L. (2006). Gender-congruent ambient scent influences on approach and avoidance behaviors in a retail store. *Journal of Business Research*, *59*(12), 1281–1287. https://doi.org/10.1016/j.jbusres.2006.08.006

Tan, Y., Geng, S., Katsumata, S., & Xiong, X. (2021). The effects of ad heuristic and systematic cues on consumer brand awareness and purchase intention: Investigating the bias effect of heuristic information processing. *Journal of Retailing and Consumer Services*, *63*(May), 102696. https://doi.org/10.1016/j.jretconser.2021.102696

Tehseen, S., Ramayah, T., & Sajilan, S. (2017). Testing and Controlling for Common Method Variance: A Review of Available Methods. *Journal of Management Sciences*, *4*(2), 142–168. https://doi.org/10.20547/jms.2014.1704202

Theodoridis, P. K., & Chatzipanagiotou, K. C. (2009a). Store image attributes and customer satisfaction across different customer profiles within the supermarket sector in Greece. *European Journal of Marketing*, *43*(5–6), 708–734. https://doi.org/10.1108/03090560910947016

Theodoridis, P. K., & Chatzipanagiotou, K. C. (2009b). Store image attributes and customer satisfaction across different customer profiles within the supermarket sector in Greece. *European Journal of Marketing*, *43*(5–6), 708–734. https://doi.org/10.1108/03090560910947016

Tian, H., Siddik, A. B., & Masukujjaman, M. (2022). Factors Affecting the Repurchase Intention of Organic Tea among Millennial Consumers: An Empirical Study. *Behavioral Sciences*, *12*(2). https://doi.org/10.3390/bs12020050

Toni, D. de, & Mazzon, J. A. (2014). Teste de um modelo teórico sobre o valor percebido do preço de um produto. *Revista de Administração*, *49*(3), 549–565. https://doi.org/10.5700/rausp1167

Tuncer, I. (2021). The relationship between IT affordance, flow experience, trust, and social commerce intention: An exploration using the S-O-R paradigm. *Technology in Society*, *65*(March), 101567. https://doi.org/10.1016/j.techsoc.2021.101567

Ülker, Y., & Tosun, N. (2021). Mağaza İmajının İkon Marka Algısına Yansıması. *Türkiye İletişim Araştırmaları Dergisi/26306220*, 1–17. https://doi.org/10.17829/turcom.805829

Ulusu, Y. (2009). Tüketicilerde Marka Güveni Yaratmada Önemli Bir Etken Mağaza İmajı. Marmara İletişim Dergisi, 15, 149–158.

Wang, L. C., Chang, L. H., & Wysong, S. (2012). An empirical investigation of the influence of optimum stimulation levels in retailing. *International Journal of Retail & Distribution Management*, 40(1), 6–20. https://doi.org/10.1108/09590551211193577

Watanabe, E. A. de M. (2014). A Influência da Cultura no Comportamento do Consumidor de Supermercados. https://repositorio.unb.br/handle/10482/16075

Wu, P. C. S., Yeh, G. Y. Y., & Hsiao, C. R. (2011). The effect of store image and service quality on brand image and purchase intention for private label brands. *Australasian Marketing Journal*, 19(1), 30–39. https://doi.org/10.1016/j.ausmj.2010.11.001

Wu, Y. L., & Li, E. Y. (2018). Marketing mix, customer value, and customer loyalty in social commerce: A stimulus-organism-response perspective. *Internet Research*, *28*(1), 74–104. https://doi.org/10.1108/IntR-08-2016-0250

Xu, C., Xu, Y., Xu, S., Zhang, Q., Liu, X., Shao, Y., Xu, X., Peng, L., & Li, M. (2020). Cognitive Reappraisal and the Association Between Perceived Stress and Anxiety Symptoms in COVID-19 Isolated People. *Frontiers in Psychiatry*, *11*(September), 1–8. https://doi.org/10.3389/fpsyt.2020.00858

Xu, F., Bai, Y., & Li, S. (2020). Examining the antecedents of brand engagement of tourists based on the theory of value co-creation. *Sustainability (Switzerland)*, *12*(5), 1–21. https://doi.org/10.3390/su12051958

Yeniçeri, T. (2005). Mağaza İmajı ve Mağaza İmajı Boyutları Arasındaki İlişkilerden Yapısal Eşitlik Modeli İle İncelenmesi. *Yönetim*, *16*(52), 39–53.

Yoo, B., Donthu, N., & Lee, S. (2000). An examination of selected marketing mix elements and brand equity. *Journal of the Academy of Marketing Science*, *28*(2), 195–211. https://doi.org/10.1177/0092070300282002

Yuan, Y., Liu, G., Dang, R., Lau, S. S. Y., & Qu, G. (2021). Architectural design and consumer experience: an investigation of shopping malls throughout the design process. *Asia Pacific Journal of Marketing and Logistics*, *33*(9), 1934–1951. https://doi.org/10.1108/APJML-06-2020-0408

Zeithaml, V. A. (1988). Consumer Perceptions of Price, Quality, and Value: A Means-End Model and Synthesis of Evidence. *Journal of Marketing*, *52*(3), 2. https://doi.org/10.2307/1251446

Zielke, S. (2006). Measurement of retailers' price images with a multiple-item scale. *International Review of Retail, Distribution and Consumer Research*, 16(3), 297–316. https://doi.org/10.1080/09593960600696990

Zielke, S., & Toporowski, W. (2012). Negative price-image effects of appealing store architecture: Do they really exist? *Journal of Retailing and Consumer Services*, *19*(5), 510–518. https://doi.org/10.1016/j.jretconser.2012.06.007

### Appendix 1. Variables and Scale Items

Price level           PL01 – Prices in this market are usually very low.           PL02 – Prices in this market are usually very high.           PL03 – We can buy cheap products from this market.           PL04 – Prices in this market are lower than other markets.           Customer service           CSE01 – Salespeople have a good appearance.           CSE03 – Salespeople take care of the customer.           CSE04 – Salespeople are knowledgeable enough.           CSE05 – There are enough salespeople.           Merchandise           ME01 – Market offers reliable products.           ME02 – There is a wide range of products in the market.           ME03 – The market is full of products.           ME04 – The market has high quality products.           ME05 – Market has differentiated products.           ME04 – The are inchitecture of the market has an attractive character.           AP01 - The architecture of the market has an attractive character.           AP02 – Your market is attractively decorated.           AP03 – The interior wall and floor color schemes are attractive.           AP04 – The overall design of this market.           PV02 – The saying "You get what you pay for" applies to this market.           PV03 – The benefits offered in this market is very high.           PV04 – The benefit uwill get from this market is very high.           PV04 – The shopping experince.	
PL02 – Prices in this market are usually very high.         PL03 – We can buy cheap products from this market.         PL04 – Prices in this market are lower than other markets.         Customer service         CSE01 – Salespeople have a good appearance.         CSE03 – Salespeople are friendly.         CSE04 – Salespeople are friendly.         CSE05 – There are enough salespeople.         Merchandise         ME01 – Market offers reliable products.         ME02 – There is a wide range of products in the market.         ME03 – The market has high quality products.         ME04 – The market has high quality products.         ME05 – Market has differentiated products.         ME04 – The market has high quality products.         AP01 - The architecture of the market has an attractive character.         AP02 – Your market is attractively decorated.         AP03 – The interior wall and floor color schemes are attractive.         AP04 – The overall design of this market.         PV02 – The saying "You get what you pay for" applies to this market.         PV03 – The benefits offered in this market is very high.         PV04 – The benefit I will get from this market is very high.         PV05 – The price in this market is more than good value for money.         PV06 – I think the prices in this market is supermarkets, I am very satisfied         CSA02 – The shopping experience	Price Level
PL03 - We can buy cheap products from this market.         PL04 - Prices in this market are lower than other markets.         Customer service         CSE01 - Salespeople have a good appearance.         CSE03 - Salespeople take care of the customer.         CSE04 - Salespeople are knowledgeable enough.         CSE05 - There are enough salespeople.         Mechandise         ME01 - Market offers reliable products.         ME02 - There is a wide range of products in the market.         ME03 - The market is full of products.         ME04 - The market has high quality products.         ME05 - Market has differentiated products.         ME04 - The warket has differentiated products.         Architectural Project         AP01 - The architecture of the market has an attractive character.         AP02 - Your market is attractively decorated.         AP03 - The interior wall and floor color schemes are attractive.         AP04 - The owerld ledgin of this market.         PV02 - The saying "You get what you pay for" applies to this market.         PV03 - The benefit of this market is more than good value for money.         PV04 - The benefit of this market represent the real value of the competitor market.         PV05 - The price in this market represent the real value of the competitor market.         PV04 - The saying wore and poor a supermarkets. I am very satisfied         C	PL01 – Prices in this market are usually very low.
PL04 – Prices in this market are lower than other markets.         Customer service         CSE01 - Salespeople have a good appearance.         CSE02 - Salespeople take care of the customer.         CSE03 - Salespeople are friendly.         CSE04 - Salespeople are knowledgeable enough.         CSE05 - There are enough salespeople.         Merchandise         ME01 - Market offers reliable products.         ME02 - There are ange of products in the market.         ME03 - The market is full of products.         ME04 - The market is full of products.         ME04 - The market has high quality products.         ME05 - Market has differentiated products.         Architectural Project         AP01 - The architecture of the market has an attractive character.         AP02 - Your market is attractively decorated.         AP03 - The interior wall and floor color schemes are attractive.         AP04 - The overall design of this market.         PV02 - The saying "You get what you pay for" applies to this market.         PV03 - The benefits offered in this market.         PV04 - The benefits offered in this market is very high.         PV05 - The inte in this market is more than good value of money.         PV04 - The benefit will get from this market is very high.         PV05 - The price in this smarket represent the real value of the competitor market.	PL02 – Prices in this market are usually very high.
Customer service         CSE01 – Salespeeople have a good appearance.         CSE02 – Salespeeople take care of the customer.         CSE03 – Salespeeople are friendly.         CSE04 – Salespeeople are knowledgeable enough.         CSE05 – There are enough salespeople.         Merchandise         ME01 – Market offers reliable products.         ME02 – There is a wide range of products in the market.         ME03 – The market is full of products.         ME04 – The market is full of products.         ME05 – Market has differentiated products.         ME06 – The market is all of products.         ME07 – The architecture of the market has an attractive character.         AP02 – Your market is attractively decorated.         AP03 – The interior wall and floor color schemes are attractive.         AP04 – The overall design of this market.         PV01 – Money is easily spent in this market.         PV02 – The saying "You get what you pay for" applies to this market.         PV03 – The benefit soffered in this market.         PV04 – The benefit I will get from this market.         PV05 – The price in this market is more than good value for money.         PV06 – I think the prices in this market represent the real value of the competitor market.         CSA01 – Based on my overall experience with supermarkets, I am very satisfied         CSA02 – The shopping experience offered	PL03 – We can buy cheap products from this market.
CSE01 - Salespeople have a good appearance.         CSE02 - Salespeople are control of the customer.         CSE03 - Salespeople are knowledgeable enough.         CSE05 - There are enough salespeople.         Mechandise         ME01 - Market offers reliable products.         ME02 - There is a wide range of products in the market.         ME03 - The market is full of products.         ME04 - The market has high quality products.         ME05 - Market has differentiated products.         ME05 - Market has differentiated products.         AP01 - The architecture of the market has an attractive character.         AP02 - Your market is attractively decorated.         AP04 - The overall design of this market is interesting.         Perceived Value         PV01 - Money is easily spent in this market.         PV02 - The saying "You get what you pay for" applies to this market.         PV03 - The benefits offered in this market is wery high.         PV04 - The benefit usill get from this market is very high.         PV05 - The price in this market represent the real value of the competitor market.         CSA02 - The shopping experience offered by supermarkets, I am very satisfied         CSA03 - I am happy to shop at supermarkets.         BA01 - I know what this store's brand/logo looks like.         BA02 - I can recognize this store among other competing brands.         BA03	PL04 – Prices in this market are lower than other markets.
CSE02 - Salespeople take care of the customer.         CSE03 - Salespeople are friendly.         CSE05 - There are enough salespeople.         Merchandise         ME01 - Market offers reliable products.         ME02 - There is a wide range of products in the market.         ME03 - The market is full of products.         ME04 - The market has high quality products.         ME05 - Market has differentiated products.         ME04 - The market is attractively decorated.         AP01 - The architecture of the market has an attractive character.         AP02 - Your market is attractively decorated.         AP03 - The interior wall and floor color schemes are attractive.         AP04 - The overall design of this market is interesting.         Perceived Value         PV01 - Money is easily spent in this market.         PV02 - The saying "You get what you pay for" applies to this market.         PV03 - The benefit to will get from this market is very high.         PV04 - The price in this market is wore than good value for money.         PV05 - The price in this market represent the real value of the competitor market.         CSA00 - Based on my overall experience with supermarkets, I am very satisfied         CSA02 - The shopping experience offered by supermarkets exceeds my expectations         CSA02 - I tan know what this store's brand/logo looks like.         BA03 - I am aware of this store among o	Customer service
CSE03 - Salespeople are friendly.         CSE04 - Salespeople are knowledgeable enough.         CSE05 - There are enough salespeople.         Merchandise         ME01 - Market offers reliable products.         ME02 - There is a wide range of products in the market.         ME03 - The market has high quality products.         ME04 - The market has high quality products.         ME05 - Market has differentiated products.         ME04 - The market has high quality products.         Architectural Project         AP01 - The architecture of the market has an attractive character.         AP02 - Your market is attractively decorated.         AP03 - The interior wall and floor color schemes are attractive.         AP04 - The overall design of this market is interesting.         PvCa - The saying "You get what you pay for" applies to this market.         PV02 - The saying "You get what you pay for" applies to this market.         PV03 - The benefit offered in this market are in line with the sacrifices/costs made.         PV04 - The benefit so ffered in this market represent the real value of the competitor market.         CS401 - Based on my overall experience with supermarkets, I am very satisfied         CS402 - The shopping experience offered by supermarkets exceeds my expectations         CS403 - I as may of this store's brand/logo looks like.         BA01 - I know what this store's brand/logo looks like.	CSE01 – Salespeople have a good appearance.
CSE04 – Salespeople are knowledgeable enough.         CSE05 – There are enough salespeople.         Merchandise         ME01 – Market offers reliable products.         ME02 – There is a wide range of products in the market.         ME03 – The market is full of products.         ME04 – The market has high quality products.         ME05 – Market has differentiated products.         Architectural Project         AP01 - The architecture of the market has an attractive character.         AP02 – Your market is attractively decorated.         AP03 – The overall design of this market is interesting.         Perceived Value         PV01 – Money is easily spent in this market.         PV02 – The baying "You get what you pay for" applies to this market.         PV03 – The benefits offered in this market is very high.         PV04 – The benefit I will get from this market is very high.         PV05 – The price in this market is more than good value for money.         PV06 – I think the prices in this market represent the real value of the competitor market.         Customer Satisfaction         CSA01 – Based on my overall experience with supermarkets, I am very satisfied         CSA02 – The shopping experience offered by supermarkets exceeds my expectations         CSA03 – I am happy to shop at supermarkets.         BA04 – I know what this store's brand/logo looks like.         BA	CSE02 – Salespeople take care of the customer.
CSE05 – There are enough salespeople.         Merchandise         ME01 – Market offers reliable products.         ME02 – There is a wide range of products in the market.         ME03 – The market is full of products.         ME04 – The market has high quality products.         ME05 – Market has differentiated products         Architectural Project         AP01 - The architecture of the market has an attractive character.         AP02 – Your market is attractively decorated.         AP03 – The interior wall and floor color schemes are attractive.         AP04 – The overall design of this market is interesting.         Perceived Value         PV01 – Money is easily spent in this market.         PV02 – The saying "You get what you pay for" applies to this market.         PV03 – The benefits offered in this market are in line with the sacrifices/costs made.         PV04 – The benefit I will get from this market is very high.         PV05 – The price in this market is more than good value for money.         PV04 – The shopping experience with supermarkets, I am very satisfied         CSA01 – Based on my overall experience with supermarkets exceeds my expectations         CSA02 – The shopping experience offered by supermarkets exceeds my expectations         CSA03 – I am happy to shop at supermarkets.         BA01 – I know what this store's brand/logo looks like.         BA02 – I can necognize this s	CSE03 – Salespeople are friendly.
Merchandise         ME01 – Market offers reliable products.         ME02 – There is a wide range of products in the market.         ME03 – The market is full of products.         ME04 – The market has high quality products.         ME05 – Market has differentiated products         Architectural Project         AP01 - The architecture of the market has an attractive character.         AP02 – Your market is attractively decorated.         AP03 – The interior wall and floor color schemes are attractive.         AP04 – The overall design of this market is interesting.         Perceived Value         PV01 – Money is easily spent in this market.         PV02 – The saying "You get what you pay for" applies to this market.         PV03 – The prices in this market is oner than good value for money.         PV04 – The benefit I will get from this market is very high.         PV05 – The prices in this market represent the real value of the competitor market.         Customer Satisfaction         CSA01 – Based on my overall experience with supermarkets, I am very satisfied         CSA02 – The shopping experience offered by supermarkets exceeds my expectations         CSA03 – I am happy to shop at supermarkets.         BA01 – I know what this store's brand/logo looks like.         BA02 – I can recognize this store immediately come to mind.         BA05 – I can anucory its store immediately come to mind. <td>CSE04 – Salespeople are knowledgeable enough.</td>	CSE04 – Salespeople are knowledgeable enough.
ME01 - Market offers reliable products.         ME02 - There is a wide range of products in the market.         ME03 - The market is full of products.         ME04 - The market has high quality products.         ME05 - Market has differentiated products.         Architectural Project         AP01 - The architecture of the market has an attractive character.         AP02 - Your market is attractively decorated.         AP03 - The interior wall and floor color schemes are attractive.         AP04 - The overall design of this market is interesting.         Perceived Value         PV01 - Money is easily spent in this market.         PV02 - The saying "You get what you pay for" applies to this market.         PV03 - The benefits offered in this market are in line with the sacrifices/costs made.         PV04 - The benefit I will get from this market is very high.         PV05 - The price in this market is more than good value for money.         PV06 - I think the prices in this market represent the real value of the competitor market.         Customer Satisfaction         CSA01 - Based on my overall experience with supermarkets, I am very satisfied         CSA02 - I an happy to shop at supermarkets.         BA01 - I know what this store's brand/logo looks like.         BA02 - I can recognize this store immediately come to mind.         BA03 - I am aware of this store immediately come to mind. <td< td=""><td>CSE05 – There are enough salespeople.</td></td<>	CSE05 – There are enough salespeople.
ME02 - There is a wide range of products in the market.         ME03 - The market is full of products.         ME04 - The market has high quality products.         ME05 - Market has differentiated products.         AP01 - The architecture of the market has an attractive character.         AP02 - Your market is attractively decorated.         AP03 - The interior wall and floor color schemes are attractive.         AP04 - The overall design of this market is interesting.         Perceived Value         PV01 - Money is easily spent in this market.         PV02 - The saying "You get what you pay for" applies to this market.         PV03 - The benefits offered in this market are in line with the sacrifices/costs made.         PV04 - The benefit I will get from this market is very high.         PV05 - The price in this market is more than good value for money.         PV06 - I think the prices in this market represent the real value of the competitor market.         Customer Satisfaction         CSA01 - Based on my overall experience with supermarkets, I am very satisfied         CSA02 - The shopping experience offered by supermarkets exceeds my expectations         CSA03 - I am happy to shop at supermarkets.         BA01 - I know what this store's brand/logo looks like.         BA02 - I can recognize this store among other competing brands.         BA03 - I am aware of this store.         BA04 - Some features of this store i	Merchandise
ME03 - The market is full of products.         ME04 - The market has high quality products.         ME05 - Market has differentiated products         Architectural Project         AP01 - The architecture of the market has an attractive character.         AP02 - Your market is attractively decorated.         AP04 - The overall design of this market is interesting.         Perceived Value         PV01 - Money is easily spent in this market.         PV02 - The saying "You get what you pay for" applies to this market.         PV03 - The benefits offered in this market are in line with the sacrifices/costs made.         PV04 - The benefit I will get from this market is very high.         PV05 - The price in this market is more than good value for money.         PV06 - I think the prices in this market represent the real value of the competitor market.         Customer Satisfaction         CSA01 - Based on my overall experience with supermarkets, I am very satisfied         CSA02 - The shopping experience offered by supermarkets exceeds my expectations         CSA03 - I am happy to shop at supermarkets.         BA04 - I know what this store's brand/logo looks like.         BA03 - I know what this store brane other competing brands.         BA04 - Some features of this store immediately come to mind.         BA05 - I can quickly remember the symbol or logo of this store.         BA04 - Some features of this store immediately c	ME01 – Market offers reliable products.
ME04 - The market has high quality products.         ME05 - Market has differentiated products         Architectural Project         AP01 - The architecture of the market has an attractive character.         AP02 - Your market is attractively decorated.         AP03 - The interior wall and floor color schemes are attractive.         AP04 - The overall design of this market is interesting.         Perceived Value         PV01 - Money is easily spent in this market.         PV02 - The saying "You get what you pay for" applies to this market.         PV03 - The benefits offered in this market are in line with the sacrifices/costs made.         PV04 - The benefit I will get from this market is very high.         PV05 - The price in this market is more than good value for money.         PV06 - I think the prices in this market represent the real value of the competitor market.         Customer Satisfaction         CSA01 - Based on my overall experience with supermarkets, I am very satisfied         CSA02 - The shopping experience offered by supermarkets exceeds my expectations         CSA03 - I am happy to shop at supermarkets.         Brand awareness         BA02 - I can recognize this store among other competing brands.         BA03 - I am aware of this store.         BA04 - Some features of this store immediately come to mind.         BA05 - I can quickly remember the symbol or logo of this store.	ME02 – There is a wide range of products in the market.
ME05 - Market has differentiated products         Architectural Project         AP01 - The architecture of the market has an attractive character.         AP02 - Your market is attractively decorated.         AP03 - The interior wall and floor color schemes are attractive.         AP04 - The overall design of this market is interesting.         Perceived Value         PV01 - Money is easily spent in this market.         PV02 - The saying "You get what you pay for" applies to this market.         PV03 - The benefits offered in this market are in line with the sacrifices/costs made.         PV04 - The benefit I will get from this market is very high.         PV05 - The price in this market is more than good value for money.         PV06 - I think the prices in this market represent the real value of the competitor market.         Customer Satisfaction         CSA01 - Based on my overall experience with supermarkets, I am very satisfied         CSA02 - The shopping experience offered by supermarkets exceeds my expectations         CSA03 - I am happy to shop at supermarkets.         Band awareness         BA04 - I know what this store is more dimediately come to mind.         BA03 - I am aware of this store immediately come to mind.         BA04 - Some features of this store immediately come to mind.         BA05 - I can quickly remember the symbol or logo of this store.         BA06 - I have a hard time imagining this stor	ME03 – The market is full of products.
Architectural Project         AP01 - The architecture of the market has an attractive character.         AP02 - Your market is attractively decorated.         AP03 - The interior wall and floor color schemes are attractive.         AP04 - The overall design of this market is interesting.         Perceived Value         PV01 - Money is easily spent in this market.         PV02 - The saying "You get what you pay for" applies to this market.         PV03 - The benefits offered in this market are in line with the sacrifices/costs made.         PV04 - The benefit I will get from this market is very high.         PV05 - The price in this market is more than good value for money.         PV06 - I think the prices in this market represent the real value of the competitor market.         Customer Satisfaction         CSA01 - Based on my overall experience with supermarkets, I am very satisfied         CSA02 - The shopping experience offered by supermarkets exceeds my expectations         CSA03 - I am happy to shop at supermarkets.         BA01 - I know what this store's brand/logo looks like.         BA02 - I can recognize this store among other competing brands.         BA03 - I am aware of this store immediately come to mind.         BA04 - Some features of this store immediately come to mind.         BA05 - I can quickly remember the symbol or logo of this store.         BA06 - I have a hard time imagining this store in my mind. <tr< td=""><td>ME04 – The market has high quality products.</td></tr<>	ME04 – The market has high quality products.
AP01 - The architecture of the market has an attractive character.         AP02 - Your market is attractively decorated.         AP03 - The interior wall and floor color schemes are attractive.         AP04 - The overall design of this market is interesting.         Perceived Value         PV01 - Money is easily spent in this market.         PV02 - The saying "You get what you pay for" applies to this market.         PV03 - The benefits offered in this market are in line with the sacrifices/costs made.         PV04 - The benefit I will get from this market is very high.         PV05 - The price in this market is more than good value for money.         PV06 - I think the prices in this market represent the real value of the competitor market.         Customer Satisfaction         CSA01 - Based on my overall experience with supermarkets, I am very satisfied         CSA02 - The shopping experience offered by supermarkets exceeds my expectations         CSA03 - I am happy to shop at supermarkets.         Brand awareness         BA01 - I know what this store's brand/logo looks like.         BA02 - I can recognize this store among other competing brands.         BA04 - Some features of this store immediately come to mind.         BA05 - I can quickly remember the symbol or logo of this store.         BA06 - I have a hard time imagining this store in my mind.         Purchasing Intention         PI01 - I will definitely shop a	ME05 – Market has differentiated products
AP02 - Your market is attractively decorated.         AP03 - The interior wall and floor color schemes are attractive.         AP04 - The overall design of this market is interesting.         Perceived Value         PV01 - Money is easily spent in this market.         PV02 - The saying "You get what you pay for" applies to this market.         PV03 - The benefits offered in this market are in line with the sacrifices/costs made.         PV04 - The benefit I will get from this market is very high.         PV05 - The price in this market is more than good value for money.         PV06 - I think the prices in this market represent the real value of the competitor market.         Customer Satisfaction         CSA01 - Based on my overall experience with supermarkets, I am very satisfied         CSA02 - The shopping experience offered by supermarkets exceeds my expectations         CSA03 - I am happy to shop at supermarkets.         Brand awareness         BA01 - I know what this store's brand/logo looks like.         BA03 - I can recognize this store among other competing brands.         BA04 - Some features of this store immediately come to mind.         BA05 - I can quickly remember the symbol or logo of this store.         BA06 - I have a hard time imagining this store in my mind.         Purchasing Intention         PI01 - I will most likely shop from this supermarket again.         PI02 - I will definitely shop at this	Architectural Project
AP03 - The interior wall and floor color schemes are attractive.         AP04 - The overall design of this market is interesting.         Perceived Value         PV01 - Money is easily spent in this market.         PV02 - The saying "You get what you pay for" applies to this market.         PV03 - The benefits offered in this market are in line with the sacrifices/costs made.         PV04 - The benefit I will get from this market is very high.         PV05 - The price in this market is more than good value for money.         PV06 - I think the prices in this market represent the real value of the competitor market.         Customer Satisfaction         CSA01 - Based on my overall experience with supermarkets, I am very satisfied         CSA02 - The shopping experience offered by supermarkets exceeds my expectations         CSA03 - I am happy to shop at supermarkets.         Brand awareness         BA01 - I know what this store's brand/logo looks like.         BA02 - I can recognize this store among other competing brands.         BA03 - I am aware of this store.         BA04 - Some features of this store immediately come to mind.         BA05 - I can quickly remember the symbol or logo of this store.         BA06 - I have a hard time imagining this store in my mind.         Purchasing Intention         PI01 - I will most likely shop from this supermarket again.         PI02 - I will definitely shop at this supermarket t	AP01 - The architecture of the market has an attractive character.
AP04 – The overall design of this market is interesting.         Perceived Value         PV01 – Money is easily spent in this market.         PV02 – The saying "You get what you pay for" applies to this market.         PV03 – The benefits offered in this market are in line with the sacrifices/costs made.         PV04 – The benefit I will get from this market is very high.         PV05 – The price in this market is more than good value for money.         PV06 – I think the prices in this market represent the real value of the competitor market.         Customer Satisfaction         CSA01 – Based on my overall experience with supermarkets, I am very satisfied         CSA02 – The shopping experience offered by supermarkets exceeds my expectations         CSA03 – I am happy to shop at supermarkets.         Brand awareness         BA01 – I know what this store's brand/logo looks like.         BA02 – I can recognize this store among other competing brands.         BA03 – I am aware of this store.         BA04 – Some features of this store immediately come to mind.         BA05 – I can quickly remember the symbol or logo of this store.         BA06 – I have a hard time imagining this store in my mind.         Purchasing Intention         PI01 – I will most likely shop from this supermarket again.         PI02 – I will definitely shop at this supermarket again.         PI03 – I will recommend this supermarket to my friends and	AP02 – Your market is attractively decorated.
Perceived Value         PV01 – Money is easily spent in this market.         PV02 – The saying "You get what you pay for" applies to this market.         PV03 – The benefits offered in this market are in line with the sacrifices/costs made.         PV04 – The benefit I will get from this market is very high.         PV05 – The price in this market is more than good value for money.         PV06 – I think the prices in this market represent the real value of the competitor market.         Customer Satisfaction         CSA01 – Based on my overall experience with supermarkets, I am very satisfied         CSA02 – The shopping experience offered by supermarkets exceeds my expectations         CSA03 – I am happy to shop at supermarkets.         Brand awareness         BA01 – I know what this store's brand/logo looks like.         BA02 – I can recognize this store among other competing brands.         BA03 – I am aware of this store.         BA04 – Some features of this store immediately come to mind.         BA05 – I can quickly remember the symbol or logo of this store.         BA06 – I have a hard time imagining this store in my mind.         Purchasing Intention         PI01 – I will most likely shop from this supermarket again.         PI02 – I will definitely shop at this supermarket to my friends and family.	AP03 – The interior wall and floor color schemes are attractive.
PV01 - Money is easily spent in this market.         PV02 - The saying "You get what you pay for" applies to this market.         PV03 - The benefits offered in this market are in line with the sacrifices/costs made.         PV04 - The benefit I will get from this market is very high.         PV05 - The price in this market is more than good value for money.         PV06 - I think the prices in this market represent the real value of the competitor market.         Customer Satisfaction         CSA01 - Based on my overall experience with supermarkets, I am very satisfied         CSA02 - The shopping experience offered by supermarkets exceeds my expectations         CSA03 - I am happy to shop at supermarkets.         Brand awareness         BA01 - I know what this store's brand/logo looks like.         BA02 - I can recognize this store among other competing brands.         BA03 - I am aware of this store.         BA04 - Some features of this store immediately come to mind.         BA05 - I can quickly remember the symbol or logo of this store.         BA06 - I have a hard time imagining this store in my mind.         Purchasing Intention         PI01 - I will most likely shop from this supermarket again.         PI02 - I will definitely shop at this supermarket again.	AP04 – The overall design of this market is interesting.
<ul> <li>PV02 - The saying "You get what you pay for" applies to this market.</li> <li>PV03 - The benefits offered in this market are in line with the sacrifices/costs made.</li> <li>PV04 - The benefit I will get from this market is very high.</li> <li>PV05 - The price in this market is more than good value for money.</li> <li>PV06 - I think the prices in this market represent the real value of the competitor market.</li> <li>Customer Satisfaction</li> <li>CSA01 - Based on my overall experience with supermarkets, I am very satisfied</li> <li>CSA02 - The shopping experience offered by supermarkets exceeds my expectations</li> <li>CSA03 - I am happy to shop at supermarkets.</li> <li>Brand awareness</li> <li>BA01 - I know what this store's brand/logo looks like.</li> <li>BA02 - I can recognize this store among other competing brands.</li> <li>BA03 - I am aware of this store.</li> <li>BA04 - Some features of this store immediately come to mind.</li> <li>BA05 - I can quickly remember the symbol or logo of this store.</li> <li>BA06 - I have a hard time imagining this store in my mind.</li> <li>Purchasing Intention</li> <li>PI01 - I will most likely shop from this supermarket again.</li> <li>PI03 - I will recommend this supermarket to my friends and family.</li> </ul>	Perceived Value
PV03 - The benefits offered in this market are in line with the sacrifices/costs made.PV04 - The benefit I will get from this market is very high.PV05 - The price in this market is more than good value for money.PV06 - I think the prices in this market represent the real value of the competitor market.Customer SatisfactionCSA01 - Based on my overall experience with supermarkets, I am very satisfiedCSA02 - The shopping experience offered by supermarkets exceeds my expectationsCSA03 - I am happy to shop at supermarkets.Brand awarenessBA01 - I know what this store's brand/logo looks like.BA02 - I can recognize this store among other competing brands.BA03 - I am aware of this store.BA04 - Some features of this store immediately come to mind.BA05 - I can quickly remember the symbol or logo of this store.BA06 - I have a hard time imagining this store in my mind.Purchasing IntentionPI01 - I will most likely shop from this supermarket again.PI02 - I will definitely shop at this supermarket to my friends and family.	
PV04 - The benefit I will get from this market is very high.PV05 - The price in this market is more than good value for money.PV06 - I think the prices in this market represent the real value of the competitor market.Customer SatisfactionCSA01 - Based on my overall experience with supermarkets, I am very satisfiedCSA02 - The shopping experience offered by supermarkets exceeds my expectationsCSA03 - I am happy to shop at supermarkets.Brand awarenessBA01 - I know what this store's brand/logo looks like.BA02 - I can recognize this store among other competing brands.BA03 - I am aware of this store.BA04 - Some features of this store immediately come to mind.BA05 - I can quickly remember the symbol or logo of this store.BA06 - I have a hard time imagining this store in my mind.Purchasing IntentionPI01 - I will most likely shop from this supermarket again.PI02 - I will definitely shop at this supermarket again.PI03 - I will recommend this supermarket to my friends and family.	
PV05 - The price in this market is more than good value for money.PV06 - I think the prices in this market represent the real value of the competitor market.Customer SatisfactionCSA01 - Based on my overall experience with supermarkets, I am very satisfiedCSA02 - The shopping experience offered by supermarkets exceeds my expectationsCSA03 - I am happy to shop at supermarkets.Brand awarenessBA01 - I know what this store's brand/logo looks like.BA02 - I can recognize this store among other competing brands.BA03 - I am aware of this store.BA04 - Some features of this store immediately come to mind.BA05 - I can quickly remember the symbol or logo of this store.BA06 - I have a hard time imagining this store in my mind.Purchasing IntentionPI01 - I will most likely shop from this supermarket again.PI02 - I will definitely shop at this supermarket to my friends and family.	PV03 – The benefits offered in this market are in line with the sacrifices/costs made.
PV06 – I think the prices in this market represent the real value of the competitor market.         Customer Satisfaction         CSA01 – Based on my overall experience with supermarkets, I am very satisfied         CSA02 – The shopping experience offered by supermarkets exceeds my expectations         CSA03 – I am happy to shop at supermarkets.         Brand awareness         BA01 – I know what this store's brand/logo looks like.         BA02 – I can recognize this store among other competing brands.         BA03 – I am aware of this store.         BA04 – Some features of this store immediately come to mind.         BA05 – I can quickly remember the symbol or logo of this store.         BA06 – I have a hard time imagining this store in my mind.         Purchasing Intention         PI01 – I will most likely shop from this supermarket again.         PI02 – I will definitely shop at this supermarket to my friends and family.	
Customer SatisfactionCSA01 – Based on my overall experience with supermarkets, I am very satisfiedCSA02 – The shopping experience offered by supermarkets exceeds my expectationsCSA03 – I am happy to shop at supermarkets.Brand awarenessBA01 – I know what this store's brand/logo looks like.BA02 – I can recognize this store among other competing brands.BA03 – I am aware of this store.BA04 – Some features of this store immediately come to mind.BA05 – I can quickly remember the symbol or logo of this store.BA06 – I have a hard time imagining this store in my mind.Purchasing IntentionPI01 – I will most likely shop from this supermarket again.PI02 – I will definitely shop at this supermarket to my friends and family.	PV05 – The price in this market is more than good value for money.
CSA01 – Based on my overall experience with supermarkets, I am very satisfied CSA02 – The shopping experience offered by supermarkets exceeds my expectations CSA03 – I am happy to shop at supermarkets. <b>Brand awareness</b> BA01 – I know what this store's brand/logo looks like. BA02 – I can recognize this store among other competing brands. BA03 – I am aware of this store. BA04 – Some features of this store immediately come to mind. BA05 – I can quickly remember the symbol or logo of this store. BA06 – I have a hard time imagining this store in my mind. <b>Purchasing Intention</b> PI01 – I will most likely shop from this supermarket again. PI02 – I will definitely shop at this supermarket to my friends and family.	PV06 – I think the prices in this market represent the real value of the competitor market.
CSA02 – The shopping experience offered by supermarkets exceeds my expectations CSA03 – I am happy to shop at supermarkets. <b>Brand awareness</b> BA01 – I know what this store's brand/logo looks like. BA02 – I can recognize this store among other competing brands. BA03 – I am aware of this store. BA04 – Some features of this store immediately come to mind. BA05 – I can quickly remember the symbol or logo of this store. BA06 – I have a hard time imagining this store in my mind. <b>Purchasing Intention</b> PI01 – I will most likely shop from this supermarket again. PI02 – I will definitely shop at this supermarket to my friends and family.	Customer Satisfaction
CSA03 – I am happy to shop at supermarkets. <b>Brand awareness</b> BA01 – I know what this store's brand/logo looks like. BA02 – I can recognize this store among other competing brands. BA03 – I am aware of this store. BA04 – Some features of this store immediately come to mind. BA05 – I can quickly remember the symbol or logo of this store. BA06 – I have a hard time imagining this store in my mind. <b>Purchasing Intention</b> PI01 – I will most likely shop from this supermarket again. PI02 – I will definitely shop at this supermarket to my friends and family.	
Brand awareness         BA01 – I know what this store's brand/logo looks like.         BA02 – I can recognize this store among other competing brands.         BA03 – I am aware of this store.         BA04 – Some features of this store immediately come to mind.         BA05 – I can quickly remember the symbol or logo of this store.         BA06 – I have a hard time imagining this store in my mind.         Purchasing Intention         PI01 – I will most likely shop from this supermarket again.         PI02 – I will definitely shop at this supermarket to my friends and family.	CSA02 – The shopping experience offered by supermarkets exceeds my expectations
BA01 – I know what this store's brand/logo looks like.         BA02 – I can recognize this store among other competing brands.         BA03 – I am aware of this store.         BA04 – Some features of this store immediately come to mind.         BA05 – I can quickly remember the symbol or logo of this store.         BA06 – I have a hard time imagining this store in my mind.         Purchasing Intention         PI01 – I will most likely shop from this supermarket again.         PI02 – I will definitely shop at this supermarket to my friends and family.	CSA03 – I am happy to shop at supermarkets.
BA02 – I can recognize this store among other competing brands.BA03 – I am aware of this store.BA04 – Some features of this store immediately come to mind.BA05 – I can quickly remember the symbol or logo of this store.BA06 – I have a hard time imagining this store in my mind.Purchasing IntentionPI01 – I will most likely shop from this supermarket again.PI02 – I will definitely shop at this supermarket again.PI03 – I will recommend this supermarket to my friends and family.	Brand awareness
BA03 – I am aware of this store.BA04 – Some features of this store immediately come to mind.BA05 – I can quickly remember the symbol or logo of this store.BA06 – I have a hard time imagining this store in my mind.Purchasing IntentionPI01 – I will most likely shop from this supermarket again.PI02 – I will definitely shop at this supermarket again.PI03 – I will recommend this supermarket to my friends and family.	BA01 – I know what this store's brand/logo looks like.
BA04 – Some features of this store immediately come to mind.BA05 – I can quickly remember the symbol or logo of this store.BA06 – I have a hard time imagining this store in my mind.Purchasing IntentionPI01 – I will most likely shop from this supermarket again.PI02 – I will definitely shop at this supermarket again.PI03 – I will recommend this supermarket to my friends and family.	BA02 – I can recognize this store among other competing brands.
BA05 – I can quickly remember the symbol or logo of this store.BA06 – I have a hard time imagining this store in my mind.Purchasing IntentionPI01 – I will most likely shop from this supermarket again.PI02 – I will definitely shop at this supermarket again.PI03 – I will recommend this supermarket to my friends and family.	BA03 – I am aware of this store.
BA06 – I have a hard time imagining this store in my mind.Purchasing IntentionPI01 – I will most likely shop from this supermarket again.PI02 – I will definitely shop at this supermarket again.PI03 – I will recommend this supermarket to my friends and family.	BA04 – Some features of this store immediately come to mind.
Purchasing Intention         PI01 – I will most likely shop from this supermarket again.         PI02 – I will definitely shop at this supermarket again.         PI03 – I will recommend this supermarket to my friends and family.	BA05 – I can quickly remember the symbol or logo of this store.
PIO1 – I will most likely shop from this supermarket again. PIO2 – I will definitely shop at this supermarket again. PIO3 – I will recommend this supermarket to my friends and family.	BA06 – I have a hard time imagining this store in my mind.
PIO2 – I will definitely shop at this supermarket again. PIO3 – I will recommend this supermarket to my friends and family.	Purchasing Intention
PI03 – I will recommend this supermarket to my friends and family.	PI01 – I will most likely shop from this supermarket again.
PI04 – I plan to shop at this supermarket in the near future.	PI03 – I will recommend this supermarket to my friends and family.
	PI04 – I plan to shop at this supermarket in the near future.