

İzmir İktisat Dergisi İzmir Journal of Economics



E-ISSN: 1308-8505 **Received:** 30.12.2023 Year: 2024 Accepted: 21.05.2024

Vol: 39 No: 4 Published Online: 11.11.2024 RESEARCH ARTICLE

Pages: 996-1010 **Doi:** 10.24988/ije.1412140

Quantitative Easing in Japan: A Longitudinal Analysis of Monetary Policy Effects and Challenges¹

Habib BADAWi², Mohamad HANI³, Karim WATTAR⁴.

Abstract

This study presents a comprehensive analysis of the effects and challenges of quantitative easing as a monetary policy tool in Japan. Over a period of more than two decades, Japan has implemented quantitative easing to stimulate its economy, resulting in a unique economic landscape characterized by both short-term benefits and long-term uncertainties. By examining historical developments, recent economic trends, and potential risks, this research sheds light on the complex interplay between monetary policy and economic outcomes in Japan.

This academic study will provide a comprehensive analysis of the effects and challenges of quantitative easing in Japan, focusing on both short-term benefits and long-term consequences. It will also examine recent economic trends and potential risks to the Japanese economy, offering insights and recommendations for policymakers while acknowledging the uncertainties surrounding the long-term effects of this monetary policy.

Keywords: Economic stimulus, Monetary Policy, Quantitative Easing.

Jel Codes: C01, C23, K12

Japonya'da Niceliksel Gevşeme: Para Politikası Etkileri ve Zorluklarının Boylamsal Analizi

Özet

Bu çalışma, Japonya'da bir para politikası aracı olarak niceliksel genişlemenin etkilerinin ve zorluklarının kapsamlı bir analizini sunmaktadır. Japonya, yirmi yılı aşkın bir süre boyunca ekonomisini canlandırmak için niceliksel genişlemeyi uygulamaya koydu; bu, hem kısa vadeli faydalar hem de uzun vadeli belirsizliklerle karakterize edilen benzersiz bir ekonomik manzarayla sonuçlandı. Tarihsel gelişmeleri, son ekonomik eğilimleri ve potansiyel riskleri inceleyen bu araştırma, Japonya'da para politikası ile ekonomik sonuçlar arasındaki karmaşık etkileşime ışık tutuyor. Bu akademik çalışma, hem kısa vadeli faydalara hem de uzun vadeli sonuçlara odaklanarak Japonya'daki parasal genişlemenin etkileri ve zorluklarına ilişkin kapsamlı bir analiz sunacak. Aynı zamanda son ekonomik eğilimleri ve Japon ekonomisine yönelik potansiyel riskleri de inceleyerek politika yapıcılara içgörüler ve tavsiyeler sunacak ve bu para politikasının uzun vadeli etkilerini çevreleyen belirsizlikleri de kabul edecek.

Anahtar kelimeler: Ekonomik teşvik, Para Politikası , Niceliksel Gevşeme.

Jel Kodu: C01, C23, K12

¹ **CITE (APA):** Badawi, H., Hani, M., & Wattar, K. (2024). Quantitative Easing in Japan: A Longitudinal Analysis of Monetary Policy Effects and Challenges. İzmir İktisat Dergisi, 39(4),996-1010. DOI: 10.24988/ije.1412140

² Professor, Lebanese University, History Department, Beirut, Lebanon. **EMAİL:** habib.badawi@ul.edu.lb,

ORCID: 0000-0002-6452-8379

³ Assistant Professor, Universite de Bouira, Economy Department, Bouira, Algeria. **EMAİL:** m.hani@univ-bouira.dz **ORCID:** 0000-0003-2971-7809

⁴ Graduate Student, Lebanese American University, Beirut, Lebanon. **EMAİL:** karim.wattar@outlook.com,

ORCID: 0009-0000-0909-3600

1. INTRODUCTION

In the 1990s, Japan suffered from a prolonged economic recession and stagnation that followed the collapse of the impressive economic bubble of the 1980s. The 1990s period was nicknamed "The Lost Decade," and Japan followed a certain monetary procedure to rejuvenate its economy. This monetary strategy is called quantitative easing (QE). To elaborate, QE is a monetary policy tool used by central banks to stimulate the economy by increasing the money supply and lowering interest rates. In Japan, the Bank of Japan (BoJ) has implemented QE over a period of more than two decades to combat deflation and promote economic growth. During that time, this monetary policy showcased contrasting results on several economic variables.

The country's experience with QE has been characterized by both short-term benefits and long-term uncertainties, based on the International Monetary Fund²⁵. Japan's economic landscape has borne witness to a perplexing and intricate saga, characterized by an array of challenges and contradictions despite the diligent implementation of QE. The nation's economic narrative is punctuated by pivotal junctures such as the "lost decade" of the 1990s, a protracted period of stagnation, and the subsequent grappling with the global cataclysm of the Great Recession. While flashes of economic vitality have intermittently pierced the gloom, the overall trajectory of Japan's financial landscape has been riddled with uncertainties and oscillations.

The enduring conundrum centers on the profound ambiguity shrouding the long-term repercussions of QE, its efficacy in sustaining an economic resurgence, and the sustainability of this tenuous recovery. The enigma of QE in Japan looms large, and amidst the undulating economic fortunes, questions persist. Has quantitative easing truly catalyzed substantial and sustained economic growth, or has it inadvertently ushered in a mounting fiscal deficit, casting a pall over Japan's financial future?

Prolonged and pervasive quantitative easing in Japan has not been without its share of detractors and critics. Voices of dissent contend that this unconventional monetary policy instrument has fallen short of its intended mark, failing to infuse the Japanese economy with the dynamism needed for robust growth. Moreover, the relentless pursuit of QE has engendered an ever-expanding fiscal abyss, compelling a critical examination of its viability.

The disquietude does not end here. Concerns resonate within financial circles and corridors of policymaking regarding the far-reaching ripples of QE on the intricate tapestry of financial markets. The specter of inflation looms ominously, threatening to destabilize economic equilibrium. Concurrently, central banks find themselves ensnared in the labyrinthine complexities of navigating and controlling an economy where QE has become a central pillar of monetary policy.

In the crucible of these challenges and uncertainties lies an imperative to engage in a comprehensive and nuanced analysis of the effects and tribulations stemming from the sustained use of quantitative easing in Japan. The insights unearthed through this rigorous inquiry will not only shed light on Japan's unique economic landscape but also offer invaluable recommendations for policymakers grappling with the intricate interplay between monetary policy levers and their corresponding economic outcomes. Thus, this endeavor aspires to contribute substantively to the collective understanding of the intricate dance between policy and consequence in Japan, all while acknowledging the ever-present shadow of uncertainty that shrouds the long-term effects of QE. The essential issue addressed in this study is the effectiveness and challenges of quantitative easing as a monetary policy tool in Japan. The research aims to analyze the impact of QE on economic activity and inflation, examine recent economic trends, and identify potential risks and criticisms associated with prolonged QE. The study will also employ a mixed-methods approach, combining quantitative analysis of economic data with qualitative examination of policy documents and scholarly literature. Key variables and indicators, such as interest rates, inflation rates, domestic consumption, nominal and real wage rates, real GDP proportions, and investment numbers, will be used to assess the impact of QE on Japan's economy. Statistical tools and regression analysis will be applied to identify trends and relationships over time. Additionally, qualitative content analysis will be conducted to understand the challenges and criticisms associated with prolonged QE. Furthermore, certain graphs will be represented in the following research paper to validate certain ideas regarding the effects of quantitative easing on the state of both the Japanese and worldwide economies.

2. Literature Review

2.1. Historical development of quantitative easing as a monetary policy tool:

At the end of World War II, two main economic systems formed. A communist socialist system followed by the Soviet Union (USSR) and a globalized free-market capitalist system implemented by Western countries, specifically the United States and the United Kingdom. After World War II, Japan followed Western economic philosophy. This concept was deeply affected in early 1980, when the 1979 energy crisis saw an increase in oil prices that contributed to high inflation rates in several countries, most notably Japan.

To fight this economic burden, Japan implemented quantitative and qualitative monetary easing (QQE) and a negative interest rate policy to stimulate economic activity and growth². The Bank of Japan (BoJ) has used QE as a monetary policy tool since the late 1980s to combat economic stagnation and deflation. In the 1990s, Japan experienced a "lost decade" where various policy measures, including QE, did not see much success. This poor economic performance was characterized by a constant real GDP growth rate of 1% in this decade¹⁵. In addition, the period was marred by two main global economic crises, most notably the Asian currency crisis of 1997 and the Mexican default of 1994, all of which contributed to some of the stagnation in the Japanese economy.

The BoJ deployed strict Keynesian policies, including more than 15 years of QE, to recapitalize businesses and prop up prices. Furthermore, Japan's QE policy had an impact on its Consumer Price Index (CPI), which remained the same in the period between October 1993 and October 2013 (Berkmen, 2012:7).

Figure 1: Japanese Monetary Base and CPI



Japanese Monetary Base and Price Level (CPI)

Source: Bank of Japan, Japanese Ministry of Internal Affairs and Communications, and Haver Analytics.

A certain aspect of these stringent Keynesian economic policies is visible in figure 1. The graph illustrates the fluctuations in the Japanese monetary base and the consumer price index (CPI) between October 1993 and 2013. During this two-decade-long period, QE was a method used to stimulate economic growth. As the graph shows, QE plans contributed to a two percent inflationary increase, which was beneficial for the Japanese economy, which experienced a prolonged, harmful zero percent inflation rate (Andolfatto and Li, 2014:1).

Japan's QE strategy passed through several stages. The first stage was adopted for four years, between 2001 and 2005, when its monetary base amplified from \$170 billion to \$280 billion at the end of 2005. The second program was implemented in March 2010, and it lasted for a far shorter duration than its predecessor. The final stage was applied in October 2013, and it continued to increase the BoJ's money supply. The results of the first graph show that the final stage of QE resulted in a money base of ¥270 trillion at the end of 2014 (Berkmen, 2012: 9)

2.2. Previous studies on the effects of quantitative easing in Japan

Several research papers assessed the effect of quantitative easing on the state of the Japanese economy. For instance, a 2012 study analyzed the effectiveness of Japanese monetary policy, including QE, under conditions of extremely low interest rates (Voutsinas and Werner, 2012: 16). The study suggests that the effectiveness of QE relies on a complex interplay between BoJ activities,

regional banks' assets, and liability composition, highlighting the importance of bank sizes in the formulation of monetary policies. Another study provided a novel analysis of the effectiveness of QE as an unconventional monetary policy tool in Japan over the last two decades (Matousek and Ševic, 2018: 5).

Another paper that offers further insight into Japan's QE effects is (Kalayci and Şahin 2015: 110). In their paper, it was affirmed that the increase in the monetary base from QE, which was aligned with a decrease in interest rates, resulted in a positive relationship with real GDP growth between 2001 and 2013. Moreover, Matousek et al.'s (2018) research paper delved deeper into the effects of QE by examining the relationship between the BoJ's QE operations and banks' asset and liability composition. The results showed that a positive QE shock contributes to higher lending activities conducted by small and medium-sized banks. However, Voutsinas and Werner (2012) contradict Matousek et al's (2018:10-11) findings, where they claimed that the central bank's balance sheet composition, which focused on long-term holdings of assets, declined in their econometric model.

Also, the San Francisco Fed conducted a review of the evidence concerning the impact of the quantitative easing policy placed by the Japanese central bank on the state of its national economy (Spiegel, 2006:2). The review showed that the QE strategy contributed to an upsurge in current account balances in several Japanese commercial banks. Furthermore, the review indicated that a small but statistically significant result was produced from QE, where Japanese medium- to long-term government bonds had higher yields, affecting market perceptions and performance. Moreover, the review highlighted that the magnitude of QE's impact on the Japanese financial system remains uncertain, due to historically draining commercial banks.

Accordingly, a literature review examined academic evidence on quantitative easing and its implications for policymakers and financial market participants⁴¹. In short, the study concluded that QE's effects are short-lived on the global scale, and certain counterfactual analyses stated that these benefits quickly dissipate eventually.

2.3. Challenges and criticisms associated with prolonged quantitative easing.

The effectiveness of QE in stimulating economic growth has diminished over time in Japan. Although positive indications were recorded on certain economic indicators, such as real GDP growth rates and consumption rates, Japan's prolonged use of QE has contributed to a mounting fiscal deficit and has not helped the economy for 30 years. Overall, ambiguity and uncertainty are the only factual evidence that can be provided regarding QE. Concerns have been raised about the impact of QE on financial markets and the potential for inflation (Ito and Mishkin, 2005). There are theoretical reasons why quantitative easing might be ineffective, as suggested by the conventional liquidity trap analysis. To elaborate, a conventional liquidity trap occurs when nominal interest rates are minimal, so individuals and businesses prefer to hold onto their money rather than invest it in certain projects that might yield no return. In Japan, the BoJ implemented a zero-interest rate policy (ZIRP) in the late 1990s to combat deflation and stimulate economic growth; however, economic growth remained limited.

3. Unveiling Economic Analysis

3.1. Data sources and collection methods

The data collection methods used in this study include both quantitative and qualitative approaches. Qualitative data was collected from policy documents and scholarly literature, whereas quantitative data was collected from economic indicators such as interest rates, inflation rates, domestic consumption, and investment. Data for this study was collected from various sources, including official government reports, central bank publications, academic research, and economic indicators.

3.2. Quantitative and qualitative analysis techniques

Qualitative content analysis was conducted to understand the challenges and criticisms associated with prolonged quantitative easing. Likewise, a mixed-methods approach was employed, combining quantitative analysis of economic data with qualitative examination of policy documents and scholarly literature. Additionally, statistical tools and regression analysis were applied to identify trends and relationships over time. Finally, qualitative data analysis techniques such as thematic analysis, case studies, expert opinions, and observational notes may also be used to analyze the qualitative data collected (Curry, Nembhard, & Bradley, 2009).

3.3. Variables and indicators of economic performance

Key variables and indicators of economic performance, such as interest rates, inflation rates, domestic consumption, and investment, were used to assess the impact of quantitative easing on Japan's economy. Other potential variables and indicators that may be considered include GDP growth, unemployment rates, the consumer price index (CPI), and exchange rates (Matousek and Ševic, 2018). The analysis of these variables and indicators will provide insights into the effectiveness of quantitative easing as a monetary policy tool in Japan and its impact on the country's economy, as well as the influence it has on the global stage, especially since Japan is considered to be the fourth largest economy in the world (Creswell, 2009:95-108).

4. Effects of Quantitative Easing in Japan:

4.1. Short-term Effects on the Economy:

4.1.1. Impact on interest rates and inflation:

The QE in Japan has led to a decrease in interest rates. The decline in interest rates from 2001 to 2006 increased current account balances in the Bank of Japan from 5 trillion yen to a peak of 36 trillion yen in 2004 before slightly declining to 32 trillion yen in 2006 (Kageyama, 2023).

By increasing the money supply, QE aims to stimulate inflation and prevent deflationary pressures (Borio and Disyatat, 2009: 21). However, the effectiveness of QE in achieving sustained inflation has diminished over time. The commonly cited reason for the contraction was the compromised credit channel of a frail banking system that did not recover from the recession of the 1990s. The main recession that affected the Japanese banking system in the 1990s was the Asian currency exchange crisis of 1997 (Kageyama, 2023), (Kawai, 2015). To support this claim, the above table shows the sharp decline in Japanese direct foreign investment (DFI) from East Asian countries, where their shares decreased from 7.7% in 1997 to 4.1% in early 1998.

4.1.2. Stimulus to domestic consumption and investment:

QE has aimed to stimulate domestic consumption and investment by increasing liquidity in the economy. The injection of funds into the financial system through QE has provided banks with more capital to lend, potentially encouraging borrowing and spending. This is clear in Bowman et al.'s report, which shows a positive response to lending to liquidity positions during the first period of QE. This increased liquidity can also lead to higher asset prices, which may boost consumer and

investor confidence. These measures proved vital and essential for the longevity and development of Japanese commercial banks, which were suffering from deficits in their current account balances (Kageyama, 2023).

4.1.3. Preventing deflationary pressures:

One of the main objectives of QE in Japan has been to combat deflation and stimulate economic growth. By increasing the money supply and encouraging lending, QE has aimed to prevent a spiral of falling prices and stagnant economic activity. However, the effectiveness of QE in achieving sustained economic growth and preventing deflation has been mixed. This was evident in Japan after 2008, when the global recession erased previous growth records between 2002 and 2007. Also, Japan's second round of QE after 2008 was not that beneficial, where it was recorded that Japan's real debt burden, including private debts, relative to its GDP reached 449% (Ross, 2023).

QE was further used after the COVID-19 pandemic in 2020, when the Japanese government closed its borders to prevent the virus's spread. According to the Associated Press (AP), the BOJ's QE plan contributed to a 1.6% growth rate in the first quarter of 2023. Moreover, the sum value of Japan's products and services, which is real GDP, grew by 0.4%. This growth was primarily driven by personal consumption, which is a target of quantitative easing. These methods were able to limit inflation and allow the Japanese economy to rebound (Berkmen, 2012).

4.2. Long-term effects and challenges:

4.2.1. Diminishing returns on monetary stimulus:

The effectiveness of QE in Japan has diminished over time, with diminishing returns on monetary stimulus. Even though QE enhanced the Japanese banking system by growing liquidity levels, diminishing returns on monetary stimulus remained evident eventually (Bowman, Cai, Davies, and Kamin, 2015:22). The BoJ has continued to implement QE policies, but their impact on economic growth and inflation has been limited.

4.2.2. Economic contraction despite continuous stimulus

Despite continuous monetary stimulus, Japan has faced periods of economic contraction and stagnation. The country's experience with QE has been characterized by both short-term benefits and long-term uncertainties. Kamada and Sogo's paper is a clear example of this contradiction. It was shown that the QE methodology, accompanied by a zero-bound constraint on interest rates, resulted in massive falloffs regarding the consumer price index (CPI) and industrial productivity in the long run (Kamada and Sugo, 2006: 37).

4.2.3. Social and economic costs:

Prolonged QE policies have raised concerns about the social and economic costs of such measures. QE policies have contributed to a mounting fiscal deficit and have not helped the economy for 30 years (Bowman, Cai, Davies, & Kamin, 2015). After the stock market crash, Japan's real debt burden, including private debts, relative to its GDP reached 449% (Kawai, 2015). There are also concerns about the impact of QE on financial markets and the potential for inflation.

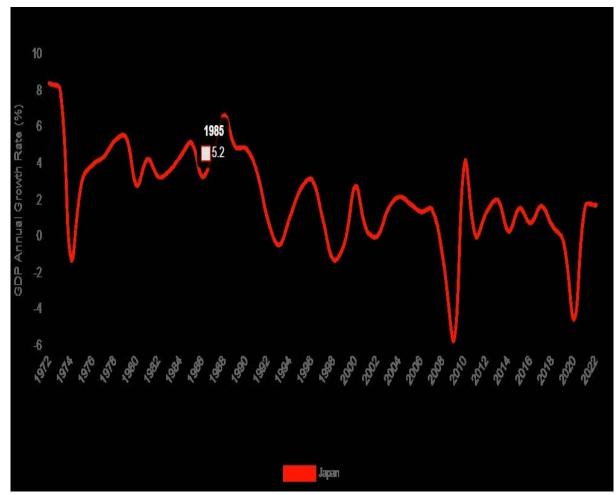
5. Recent Economic Trends in Japan:

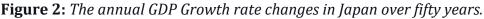
5.1. An Analysis of Economic Performance in 2022

Real GDP in Japan was estimated at 4.5 trillion yen at the end of 2022. The slowdown in the global economy may be dragging on the country's recovery, especially after the COVID-19 pandemic and the economic lockdowns that followed.

As witnessed in graph (2), real GDP growth in Japan has changed throughout the years. For instance, "The Lost Decade" period is quite significant in real GDP growth, where it averaged 1.29% in comparison to 4.31% in the 1980s. Concerning the 2020s period, real GDP growth remained constant at 1.7% for two years (Kimura T., Kobayashi, Muranaga, & Ugai, 2006). This was primarily due to the ease of lockdown measures after the COVID-19 pandemic.

Additionally, the ongoing supply chain disruptions caused by the Russo-Ukrainian war, the historically low Yen, and the increasing oil prices have exerted inflationary pressures on the Japanese economy. These pressures caused both the Japanese inflation rate and nominal wage growth to increase to 2.4% and 1.8%, respectively. These changes contributed to a decline in real wage growth, which persisted until the end of 2022 (Spiegel, 2006).



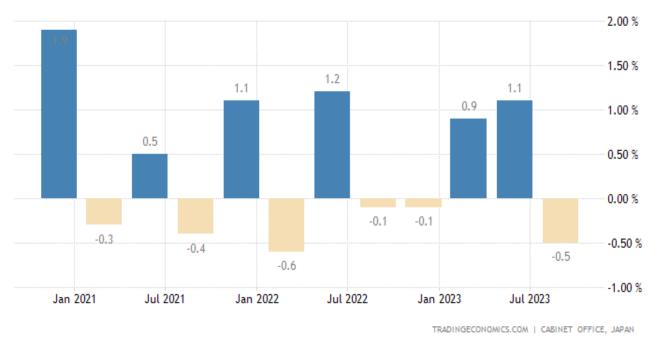


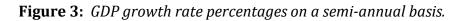
Source: World Bank Data 2022.

5.2. Analysis of economic performance in 2023

In the second quarter of 2023, the Japanese economy demonstrated growth, expanding by 1.2%. Notably, private consumption experienced a significant rise, marking the highest increase over the past three quarters, with a growth rate of 0.6%, compared to stagnation in the previous quarter. This surge can be attributed to the complete lifting of stringent border controls. Additionally, business investment exhibited an unexpected increase of 9%, rebounding robustly from a 7% decline in the preceding period, as reported in a document from the Cabinet Office of Japan.

In the meantime, the net trade balance was positive, with exports increasing by 3.1% and imports decreasing by 4.4%. Overall, Japan's economy grew by 4% quarter-on-quarter in Q1 of 2023, exceeding market estimates of a 1% increase, as seen in graph 3.





Source: Trading Economics.com/ Cabinet Office, Japan.

5.3. Factors contributing to recovery: post-COVID consumption rebound.

In February 2020, the first COVID-19 case was recorded in Japan. A month later, the Japanese government announced a full border lockdown to ensure the safety of its citizens and to mitigate the spread of the infectious virus. This pandemic had a detrimental impact on the state of the Japanese economy, where real GDP growth declined by 4.5% in 2020 alone³. However, the recent opening of borders to tourists and other incoming travelers has helped consumption perk up. The boost in tourism and service spending is expected to contribute to the recovery of the Japanese economy by strengthening GDP growth and consumer consumption.

6. Risks to the Japanese Economy

6.1. Global economic headwinds

After the spread of the COVID-19 virus on a global scale, several international disruptions followed. Economic issues, especially those about supply chain management, had a major drawback on worldwide economic progress. Moreover, the Russo-Ukrainian war, which started in February 2022, contributed to major economic disorders characterized by high oil prices, an increase in grain prices, and a surge in a variety of commodity prices. Additionally, the slowdown in US, European, and Chinese growth clouds the outlook for the export-oriented economy, heightening uncertainty over how soon the central bank will end its massive stimulus program. The path of inflation will determine changes in monetary policy and, therefore, how quickly the economy can grow this year (World Bank, 2022).

6.2. Rising fuel and food costs.

As previously stated, overall global problems have had a problematic impact on the state of the Japanese economy. This effect is clear in the increase in certain commodity prices. Rising fuel and food costs have driven Japan's consumer inflation above the central bank's 2% target. This surge may place a burden on consumption unless wages rise in tandem (Reuters, 2023).

6.3. Impact of the financial and foreign exchange markets

With an already depleted Japanese national currency (¥), foreign and financial exchange markets are a major risk to its economy. The major reasons for the weakness of the Japanese yen are low-interest rates and unattractive government bonds, both of which enhance investment (Deloitte Insights, 2023). The impact of financial and foreign exchange markets on the Japanese economy remains uncertain. There is concern in global financial and capital markets about whether it is possible to contain inflation and avoid a recession. (Bowman, Cai, Davies, & Kamin, 2015)

6.4. Effects on economic activity and prices

There are extremely high uncertainties about Japan's economic activity and prices, including developments in the global economy (Bianchi & Civelli, 2017). Weak external demand has shaved off GDP growth, and the path of inflation will determine changes in monetary policy and, therefore, how quickly the economy can grow this year (Al Jazeera., 2023).

7. Unveiling the Ripples

7.1. Assessment of the Overall Impact of Quantitative Easing in Japan

The overall impact of QE in Japan has been mixed. QE initially had some positive impacts on the Japanese economy. First, CPI inflation remained untiringly positive, even after a 3% consumption tax hike (Haltmaier, Martin, and Gust, 2008: 4). Second, equity prices have risen, and this increase has generated large capital gains in the stock market and positive wealth effects on short-term consumption. Finally, interest rates declined, but this diminution did not stimulate investments in manufacturing firms that benefited from QE through output expansion and improvements in nominal wages. Nevertheless, the prolonged use of QE has not led to sustained economic growth and has contributed to a mounting fiscal deficit. The impact of QE on the Japanese economy is complex and influenced by numerous factors, including global economic conditions and the effectiveness of other policy measures.

7.2. Evaluation of the short-term vs. long-term effects

In the short term, QE in Japan has had some positive effects. Stimulating domestic consumption and investment, enhancing nominal wages, and augmenting real GDP are a few of the positive short-term results of QE. However, the long-term effects of QE have been uncertain, with periods of economic contraction and stagnation despite continuous stimulus. For instance, the zero-bound interest rate policy can affect long-term interest rates negatively, where falloffs in financial operations can occur. The diminishing returns on monetary stimulus and the challenges associated with prolonged QE raise concerns about its long-term effectiveness (Kawai M., 2013: 14).

7.3. Policy implications and recommendations

It is crucial to strike a balance between short-term stimulus and long-term sustainability, considering the potential risks and costs associated with prolonged QE. Policymakers should carefully consider the diminishing returns of QE and explore other policy measures to stimulate economic growth and address the challenges faced by the Japanese economy (Hughes, 2000:247). The findings from the analysis of the effects and challenges of quantitative easing in Japan have important policy implications. Policymakers should also closely monitor global economic conditions and their impact on the Japanese economy, as well as consider the potential spillover effects of monetary policies in other countries (Kimura T. , Kobayashi, Muranaga, & Ugai, 2006). For instance, the QE strategy in Japan is quite different from that in the US, where fiscal support is more critical for the latter than the former.

CONCLUSION

1. Summary of key findings

The state of the Japanese economy has fluctuated over the past fifty years. Its power diminished in the 1990s, when growth rates reached negative levels. Additionally, the international crises, characterized by the Asian currency crisis and the 2008 international housing crash, enhanced the negative status of Japanese commercial banks. To elaborate, those banks have suffered deficient credit balances, which have affected the overall amount of investment and prosperity in the Japanese economy. To mitigate these issues, the Bank of Japan followed a monetary measure dubbed "Quantitative Easing" (QE).

The overall impact of quantitative easing (QE) in Japan has been mixed, with diminishing returns on monetary stimulus and periods of economic contraction despite continuous purchasing of financial assets, typically government bonds. QE has had short-term favorable effects such as minimal interest rates, positive domestic consumption levels, and the prevention of deflationary measures. Moreover, QE has contributed to the enrichment of the Bank of Japan's money supply through its stages at the start of the twenty-first century, especially after the economic decline of the 1990s.

However, the long-term effects of QE have been uncertain, and its effectiveness in achieving sustained economic growth and inflation has diminished over time. Prolonged QE has raised concerns about social and economic costs such as wealth inequality, high fiscal deficits, and misallocation of financial capital for investment. Additionally, it has proved to be a fragile policy during sudden economic shocks, such as the Asian currency crisis and the 2007–2008 global fiscal crisis.

2. Implications for monetary policy in Japan

The findings suggest that policymakers in Japan should carefully consider the effectiveness and limitations of QE as a monetary policy tool. It is important to strike a balance between short-term stimulus and long-term sustainability. As presented in the above research paper, GDP growth, and money supply increases are just some of the advantages attributed to QE. Conversely, QE strategies are alarming overall due to their uncertain results in a volatile global economy susceptible to shocks.

Also, the Japanese central bank needs to consider the potential risks and costs associated with prolonged QE. Welfare disparities, income inequality, and asset bubbles are just a few of the risks

associated with QE. To solve this issue, policymakers should explore other policy measures and closely monitor global economic conditions to support sustainable economic growth.

3. Future research directions

Moreover, studying the implications of QE on financial markets and the challenges faced by central banks in controlling the economy could provide valuable insights for policymakers⁸. There are several directions that QE research can take. Future research could focus on further analyzing the effectiveness of QE in Japan and its impact on the dynamics of the financial market, including liquidity preference and asset volatility. Additional research can also explore QE's impact on welfare distribution and might offer evidence regarding income inequality. All these future suggestions should take into consideration the successful and unsuccessful implementations of QE in different countries over the past years and their policy implications.

REFERENCES

- Deloitte Insights. (2023). Japan economic outlook. Deloitte https://www2.deloitte.com/us/en/insights/economy/asia-pacific/japan-economicoutlook.html
- Abadie, A. G. (2017). The economic costs of conflict: A case-control study for the Basque Country. Journal of the European Economic Association, 15(3), 649-679. https://www.ncbi.nlm.nih.gov/pmc/articles/PMC4799647/
- Abe, N. (2010, February 12). *Japan's shrinking economy*. Brookings: https://www.brookings.edu/articles/japans-shrinking-economy/#:~:text=In%20the%201990s%2C%20the%20Japanese,to%20pull%20up%20th e%20economy..
- Al Jazeera. (2023). *Japan's economy rebounds less than expected amid COVID recovery.* Al Jazeera: https://www.aljazeera.com/economy/2023/2/14/japans-economy-rebounds-less-than-expected-amid-covid-recovery
- Andolfatto, D., and Li, L. (2014). *Quantitative easing in Japan: Past and present,.* St. Louis: Federal Reserve of St. Louis. https://files.stlouisfed.org/files/htdocs/publications/es/14/ES_1_2014-01-10.pdf
- AP News. . (2023). Japan's economy rebounds less than expected amid COVID recovery. AP News. https://apnews.com/article/japan-economy-rebound-covid-485274f6ff1f842bd05f9ec161ef0f43
- Asian Development Bank. (2014). *The Impact of quantitative easing and tax policy on income inequality in Japan.* Asian Development Bank. https://www.adb.org/publications/impact-quantitative-easing-and-tax-policy-income-inequality-japan
- Bank of Japan. (2023). *Outlook for economic activity and prices*. Bank of Japan. https://www.boj.or.jp/en/mopo/outlook/gor2307a.pdf
- Berkmen, S. P. (2012). *Bank of Japan's Quantitative and Credit Easing: Are They more effective now?* IMF. https://www.imf.org/external/pubs/ft/wp/2012/wp1202.pdf
- Bianchi, F., and Civelli, A. (2017). *Globalization and inflation: Evidence from a time varying VAR.* https://academiccommons.columbia.edu/doi/10.7916/D83J3MDF/download
- Borio, C. E. (2022). *Macroprudential policy, monetary policy and financial stability.* BIS Working Papers No. 1030. https://www.bis.org/review/r220831a.pdf
- Borio, C., and Disyatat, P. (2009). Unconventional monetary policies: An appraisal. *Bank of International Settlements No.292*, 1-29. https://www.bis.org/publ/bppdf/bispap19l.pdf
- Bowman, D., Cai, F., Davies, S., and Kamin, S. (2015). Quantitative easing and bank lending: Evidence from Japan. *Journal of International Money and Finance* 57, 15-30.
- Cabinet Office Japan. (2023). *Japan gdp growth rate.* Trading economics: https://tradingeconomics.com/japan/gdp-growth
- Callen, T., and Ostry, J. (2003). Japan's lost decade. IMF.
- Caporale, G. M., and Girardi, A. (2013). *Fiscal spillovers in the euro area.* https://www.econ.queensu.ca/sites/econ.queensu.ca/files/student_papers/313.pdf

- Creswell, J. W. (2009). Mapping the field of mixed methods research. *Journal of Mixed Methods Research,3(2)*, 95-108. https://spada.uns.ac.id/pluginfile.php/510378/mod_resource/content/1/creswell.pdf
- Curry, L. A., Nembhard, I. M., and Bradley, E. H. (2009). Qualitative and mixed methods provide unique contributions to outcomes research. *American Heart Association*, 1442-1452. https://www.ahajournals.org/doi/epub/10.1161/CIRCULATIONAHA.107.742775
- Darracq Pariès, M., and Notarpietro, A. (2018). The Macroeconomic impact of quantitative and qualitative monetary policy: Differences and similarities between the Euro Area and the US. *Journal of International Money and Finance, 88,,* 25-51. https://www.sciencedirect.com/science/article/abs/pii/S0261560618306806

Felices, G., and Grisse, C. (2012). Gauging the impact of monetary policy on global risk premia.

CFS Working Paper,No. 2011/30.

https://www.econstor.eu/bitstream/10419/57355/1/671923366.pdf

Haltmaier, J., Martin, R., and Gust, C. (2008). *Effects of the Bank of Japan's quantitative easing policy on economic activity.* Federal Reserve.

https://www.federalreserve.gov/monetarypolicy/files/fomc20081212memo07.pdf

Hughes, C. (2000). Japanese Policy and the East Asian currency crisis: Abject defeat or quiet victory? *Review of International Political Economy,* 7(2), 219-253.

https://www.jstor.org/stable/4177341

- International Monetary fund. (2012). *Unconventional monetary policy recent experience and prospects*. IMF. https://www.imf.org/external/pubs/ft/wp/2012/wp1202.pdf
- Ito, T., and Mishkin, F. (2005). *Monetary policy in Japan: Problems and solutions*. New York: Center on Japanese Economy and Business, Colombia Business School. https://academiccommons.columbia.edu/doi/10.7916/D83J3MDF/download
- Kageyama, Y. (2023, May 17). Japan's economy rebounds on healthy consumption as COVID restrictions ease, tourists arrive. Associated Press: https://apnews.com/article/japan-economy-rebound-covid-485274f6ff1f842bd05f9ec161ef0f43.
- Kalayci, I., and Şahin, G. (2015). An investigation on quantitative easing monetary policy : Experience of Japan. *Hacettepe University Journal of Economics and Adminstartive Sciences*,33(3), 99-130.
- Kamada, K., and Sugo, T. (2006). Evaluating Japanese monetary policy under the non-negativity constraint on nominal short-term interest rates. *Bank of Japan Working Paper Series*,No.06-E-17.
- Kawai, M. (2015). International spillovers of monetary policy: US Federal Reserve's quantitative easing and Bank Of Japan's quantitative and qualitative easing. *ADBI Working Paper*,No.512.Tokyo: Asian Development Bank Instituite.
- Kondo, T., and Hirota, K. K. (2003). Effects of intravenous pimobendan on hemodynamics and oxygen metabolism in patients with chronic heart failure: comparison with dobutamine. *Circulation*, *107(7)*,, 839-844. https://www.ahajournals.org/doi/10.1161/circulationaha.107.742775
- Kimura, T., Kobayashi, H., Muranaga, J., and Ugai, H. (2006). The effect of the increase in the monetary base on Japan's economy at zero interest rates: An empirical analysis *.Monetary policy in a changing environment*.BIS Conference Series,19(pp.276-312).

Matousek, R., Papadamou, S. T., Tzeremes, N. G., and Ševic, A. (2018). The effectiveness of quantitative easing: Evidence from Japan. *Journal of International Money and Finance*, 1-15. https://www.sciencedirect.com/science/article/abs/pii/S0261560618306806

Pelin Berkmen, S. (2012). Bank of Japan's Quantitative and Credit Easing. IMF.

- Poloz, S. (2014). Money and monetary policy in an inflation-targeting regime. Queen's EconomicsDepartmentWorkingPaperNo.1313..https://www.econ.queensu.ca/sites/econ.queensu.ca/files/student_papers/313.pd
- Reuters. (2023). Japan economy expands more than expected on post-COVID spending. Reuters: https://www.reuters.com/markets/asia/japan-economy-expands-more-than-expected-post-covid-spending-2023-05-17/
- Reuters. (2024, 29 April). *Why has the Japanese yen been so weak?* Reuters: https://www.reuters.com/markets/currencies/japan-hiked-interest-rates-why-is-yen-falling-2024-03-25/
- Ross, S. (2023, August 24). *Japan's Case Study: The diminished effects of QE.* Investopedia: https://www.investopedia.com/articles/markets/052516/japans-case-study-diminished-effects-qe.asp
- Smith, A. (2017). Quantitative easing: Evolution of a policy instrument. *Journal of Money, Investment and Banking, 34(1),* 19-29. https://journals.sagepub.com/doi/10.1177/1609406917733847
- Spiegel, M. (2006). Did Quantitative Easing by the Bank of Japan Work? *FRBSF Economic Letter, Number 2006-2008*, 1-4. https://www.frbsf.org/wp-content/uploads/el2006-28.pdf
- Taguchi, H. (2017). Japan's negative interest rate policy and the yield curve: The experience of the first three years. *Journal of Economic Policy Reform, 20(3),* 235-250. https://journals.sagepub.com/doi/10.1177/1609406917733847
- Voutsinas, K., and Werner, R. A. (2012). *New evidence on the effectiveness of "Quantitative Easing in Japan"*. Frankfurt: Center for Financial Studies (CFS), Goethe University Frankfurt. doi:https://nbn-resolving.de/urn:nbn:de:hebis:30:3-241143%0A
- Watanabe, S. (2007). The credit spread puzzle. *Circulation, 116(13),,* 1513-1514. https://www.ahajournals.org/doi/10.1161/circulationaha.107.742775

World Bank. (2022). Real GDP Growth Japan. World Bank.



© Submitted for possible open access publication under the terms and conditions of the Creative Commons Attribution (CC BY NC) license. (https://creativecommons.org/licenses/by-nc/4.0/).