Black Sea Journal of Agriculture

doi: 10.47115/bsagriculture.1509293



Open Access Journal e-ISSN: 2618 – 6578

Research Article Volume 8 - Issue 2 : xxx-xxx / March 2025


THE EFFECT OF NaCl-SALINITY APPLICATIONS ON THE IMPROVEMENT OF QUALITY CHARACTERISTICS AND YIELD OF TOMATO (*LYCOPERSICON ESCULENTUM* L.) GROWN IN SUBSTRATE CULTURE

Güney AKINOĞLU^{1*}, Ahmet KORKMAZ¹, Salih DEMİRKAYA¹, Songül RAKICIOĞLU¹, Zerrin CİVELEK¹

¹Ondokuz Mayıs University, Agricultural Faculty, Department of Soil Science and Plant Nutrition, 55137, Samsun, Türkiye

Abstract: Salt application in soilless cultivation systems can be considered as a strategic tool to improve tomato fruit quality. In this context, the effects of increasing the salt concentration in the nutrient solution added to the solid culture medium on yield and yield components, biophysical and organoleptic quality traits of tomato (*Lycopersicon esculentum* L. cv. Kardelen F1) under greenhouse conditions were studied. The salt in the nutrient solution was applied to tomato plants as sodium chloride (NaCl) at four concentrations (0, 14.1, 44.4, and 70.4 mM). Each pot received 150 mL of nutrient solution daily during the vegetative period, while 300 mL was applied daily after flowering. This study was conducted with three replicates following a randomized block design. Plants were harvested 90 days after transplanting. Low salt application in the nutrient solution (14.1 mM NaCl) increased total fruit yield, while the high salt application did not effect fruit yield compared to the control. Salt application at increasing concentrations decreased fruit size and diameter but increased the dry matter in the fruit. The salt treatment mainly positively affected the commercial and organoleptic quality parameters of the tomato fruits. In conclusion, a low level of sodium chloride (14.1 mM NaCl) in soilless culture enhanced fruit production, while moderate (44.4 mM) and high (70.4 mM) concentrations improved various fruit quality traits.

Keywords: Lycopersicon Esculentum, Substrate Culture, NaCl, Yield, Organoleptic and Biophysical Quality



Cite as: Akınoğlu G, Korkmaz A, Demirkaya S, Rakıcıoğlu S, Civelek Z. 2025. The effect of NaCl-salinity applications on the improvement of quality characteristics and yield of tomato (*Lycopersicon Esculentum* L.) grown in substrate culture. BSJ Agri, 8(2): xxx-xxx.

1. Introduction

Currently, soilless cultivation is gaining popularity as a new type of intensive and efficient technology (Lucke et al., 2019). Soilless cultivation is a method of growing plants that does not use soil as a rooting medium. It is widely used to improve the regulation of environmental conditions for growth and to avoid soil ambiguity (Tzortzakis et al., 2020). The techniques of solid substrate culture can be divided into the hanging bag technique, the grow bag technique, the trench or trough technique and the pot technique. These techniques require solid substrates. The chosen medium must be flexible, friable, water and air retentive and easy to drain. It must also be free of toxic substances, pests, pathogenic microorganisms and nematodes (Fussy and Papenbrock, 2022). The plants are grown in a substrate with a continual supply of nutrient solution, allowing for optimal mineral nutrition management (Lu et al., 2022). Commercially, substrate culture has been used successfully for fruiting vegetables (Tüzel et al., 2019).

Tomato is a popular vegetable grown on large areas around the world and has a high production potential

compared to other vegetables (Nangare et al., 2016; Cui et al., 2019). Tomato fruit contains many phytochemical compounds that can improve human health (Talens et al., 2016). This fruit is an important dietary source of lycopene, potassium, iron, folic acid and vitamin C (Alsuhaibani, 2018; Rana et al., 2019; Gonçalves et al., 2020; Wu et al., 2022). In addition, tomatoes provide other antioxidants such as β -carotene and phenolic compounds such as flavonoids (Tomas et al., 2017; Botella et al., 2021; Izzo et al., 2022).

Consumers are becoming more aware of the quality of fruit and vegetables and are demanding higher quality in the products they buy (Mascarello et al., 2015; Petrescu et al., 2019; Alam et al., 2021). The quality of a fresh food product includes characteristics such as colour, texture, taste and health-promoting compounds, but can also include undesirable characteristics such as possible damage or spoilage (Amit et al., 2017; Sajdakowska et al., 2018). Although all these intrinsic attributes are included in the definition of quality, most breeding studies and efforts have been aimed mainly at improving and maintaining external quality for many years. Selection for

BSJ Agri / Güney AKINOĞLU et. al.



yield, size, colour, and shelf life can have unintended negative effects on fruit quality (Zhang et al., 2016; Lara et al., 2019; Thole et al., 2020).

Plants are exposed to various stress factors throughout their life cycle (Mareri et al., 2022). Excessive salinity is one of the most critical environmental stressors that drastically affects the growth, nutrition and productivity of many plant species (Shrivastava and Kumar, 2015; Ma et al., 2020). The response of plants to salinity is complex and involves physiological and biochemical processes as well as morphological and developmental changes (Arif et al., 2020). On the other hand, the use of controlled abiotic stress could be an interesting approach to improving the nutraceutical value of fruits and vegetables (Toscano et al., 2019). In addition, increasing the EC of the nutrient solution is used to improve fruit quality when growing tomatoes with soilless cultivation techniques. This is done either; by increasing the amount of fertilizer added to the nutrient solution or by adding sodium chloride (NaCl) salt to the nutrient solution. The second way is preferred because it is cheaper (Gül, 2018). Cultural management provides excellent possibilities to obtain the high nutritional and organoleptic quality of fresh tomato fruits (Bertin and Génard, 2018; Coyago-Cruz et al., 2018; Asensio et al., 2019; Lima et al., 2022). In addition, the nutritional and organoleptic quality of fresh tomatoes can be influenced by many pre- and postharvest factors, such as genetic characteristics, growing conditions, stage of maturity at harvest and crop management (Arah et al., 2015; Iglesias et al., 2015; Urrestarazu et al., 2015; Distefano et al., 2022).

Although there are negative effects, an increase in the total salt concentration in the root zone of tomatoes is a factor that affects fruit quality as well as individual nutrients (Zhang et al., 2016). Increasing root zone salinity in moderate levels improves tomato fruit quality (Krauss et al., 2006). Improvements in fruit quality with salinity have been found to be related to increases in the content of sugars, organic acids, and amino acids in fruit (Rodríguez et al. 2019; Ávalos-Sánchez et al., 2022). Other studies have reported that red fruit colour and shelf life increase with salinity (Sonneveld and Van Der Burg, 1991; Botella et al., 2000). In addition to these, an increase in the total salt concentration in the nutrient solution increased the concentration of vitamin C, lycopene, and β -carotene (Tzortzakis et al., 2022).

The tomato is generally considered a moderately salttolerant plant (Ladewig et al., 2021). The maximum yield for tomato plants grown in substrate is achieved at an electrical conductivity value (EC) of 2.5 to 2.9 dS·m⁻¹ (Sonneveld and Van Der Burg, 1991). Furthermore, Sonneveld and Straver (1994) reported that salt should be added to the nutrient solution to increase the EC value to 3.5-3.7 dS·m⁻¹ for tomato plants.

Most cultivation practices have been used to optimize crop characteristics and yield, but little attention has been paid to the impact on fruit quality (SánchezGonzález et al., 2016). Moreover, there is little information on the effects of increased salt concentration in the nutrient solution on plants in soilless cultivation (Moya et al., 2017). In soilless agriculture, elevated EC values in nutrient solutions are generally linked to adverse effects on plant growth and development as a result of increased salinity stress. However, this study highlights the beneficial role of controlled salinity achieved through the application of sodium chloride (NaCl). Therefore, we aimed to investigate the effects of increasing doses of sodium chloride in the nutrient solution on the yield and fruit quality of tomato plants grown in substrate culture.

2. Materials and Methods

Tomato (*Lycopersicon esculentum* L. cv. Kardelen F₁) was used as plant material. Seedlings were produced in a commercial nursery located in Antalya (Turkey).

The tomato seedlings, which were approximately four inches tall and with their second pair of leaves, were planted singly in pots on 07/07/2022. The pots were placed in the greenhouse of Ondokuz Mayıs University in Turkey under controlled conditions with a diurnal temperature of $28/21^{\circ}$ C and a relative humidity of 55 % ± 5 %.

In the experiment, peat and perlite were mixed at the ratio of 2:1 (v/v) for the growth medium. Peat moss (Klasmann) is a moss that belongs to the genus of peat moss (Sphagnum) and has a high water-holding capacity and a pH value between 5.5 and 6.0. The expanded mineral perlite is an inert, salt-free substrate with a neutral pH and a high aeration capacity. One thousand and five hundred grams (1500 g) of the medium was put in each pot of 3 L capacity, 16.5 cm diameter and 19.0 cm depth. Holes were made at the bottom of the pots for drainage.

The experiment was set up in a randomized plot design with three replications by increasing the concentrations of NaCl (0, 14.1, 44.4 and 70.4 mM) in the nutrient solution (Korkmaz et al., 2018). The macroelement and microelement levels in the nutrient solution for the tomato plants (Kardelen F1 variety) were applied according to the methods of Alpaslan et al. (1998). Calcium nitrate tetrahydrate (Ca(NO₃)₂· 4H₂0). potassium dihydrogen phosphate (KH₂PO₄), ammonium nitrate (NH₄NO₃), potassium nitrate (KNO₃), magnesium sulfate heptahydrate (MgSO₄·7H₂O), magnesium nitrate hexahydrate (Mg(NO₃)₂·6H₂O), manganese chloride dihydrate (MnCl₂·2H₂O), boric acid (H₃BO₃), zinc sulfate heptahydrate (ZnSO4·7H2O), copper sulfate pentahydrate (CuSO₄·5H₂O), ammonium molybdate tetrahydrate ((NH₄)₆Mo₇O₂₇·4H₂O)) and iron (Fe)-EDDHA (ethylenediamine-N,N'-bis(2 hydroxyphenylacetic acid)) were used to prepare a nutrient solution at 12.0 mM nitrate (NO₃-), 1.25 mM dihydrogen phosphate (H₂PO₄-), 0.5 mM ammonium (NH4+), 5.25 mM potassium (K+), 2.75 mM calcium (Ca2+), 1.125 mM magnesium (Mg2+), 0.125 mM sulfate (SO₄₋₂), 40 µM iron (Fe), 5 µM manganese (Mn), 30 μ M boron (B), 0.75 μ M copper (Cu), 4 μ M zinc (Zn) and 0.5 μ M molybdenum (Mo). The pH of the plant nutrient solution was adjusted to 5.5 with 1.0 M KOH or H₂SO₄ solution. All of the reagents used were of analytical grade.

The application of 150 mL of nutrient solution per day to each pot started at planting and continued until 14/08/2022. After that date, 300 mL of nutrient solution was applied per day to each pot until harvesting finished. The nutrient solutions were applied in the early morning hours. During the experiment, the moisture content of the pots was maintained around field capacity by controlling the drainage of irrigation. The pots were irrigated with tap water twice a day, in the afternoon and in the evening. The trial lasted 90 days.

2.1. Measurements

The fruit yield was measured in the lab using a sensitive scale (Precisa, XB-620M, Switzerland). The fruit yield was calculated for each plant as the cumulative fruit weight and the number of fruits during the six pickings, and then the average fruit weight was calculated. The dry matter content (%) was determined gravimetrically by drying 5 g of tomato homogenate in a laboratory oven (Nüve, ES-500, Turkey) set at 70 °C until a constant weight was reached.

The diameter and height of the intact fruits were measured using a digital caliper (ASIMETO, Series 307). Fruit height was measured from the blossom end to the top of the fruit, and the diameter was taken as the maximum diameter of the equatorial section. Fruit shape index was calculated as vertical diameter divided by horizontal diameter. Every hour, the caliper was washed with water to remove deposited plant parts.

A digital penetrometer (PCE Instruments, PCE-FM 200) with a cone-shaped probe of $\Phi 8$ mm was used for firmness measurements in the equatorial zone. The resistance at penetration of the probe was measured and expressed in kgf cm⁻².

Colour measurements were taken using a portable colourimeter (CR-300, Konica Minolta, Tokyo, Japan) and data reported as lightness (L*), green to red (a*) and blue to yellow (b*) values of the Cielab scale (Mcguire, 1992). Eeach record was an average of three measurements on every ripe tomato fruit (one at the distal area and two in the equatorial zone). Chroma [C = $(a^{*2}+b^{*2})^{1/2}$] and hue angle [H=arctan (b*/a*)] were calculated from a* and b* values (Lancaster et al., 1997). Moreover, the results were combined as the Tomato Color Index (Hobson et al., 1983) by using equation 1.

Tomato Color Index (TCI) =
$$\frac{(2000 \times a^*)}{(L^* \times C)}$$
 (1)

2.2. Sampling

Immediately after collection, fully ripened tomato fruits of each replicate were washed in tap water, blotted with a paper towel and halved. The seeds were removed and the pericarp and mesocarp were ground to a homogeneous puree in a blender (MB450, Turkey) for about 2 minutes. Part of the sample was immediately used for some analyses (soluble solids content, titratable acidity, ascorbic acid, lycopene). In addition, the strained juice was filtered with a 120 mm paper filter (Whatman). The clearly filtered juice was used for the pH and EC analyses.

2.3. Analytical Methods

Electrical conductivity (EC) was determined using a conductivity meter (Mettler Toledo Instruments, FiveEasy Plus Cond meter FP30) and expressed in dS/m; pH was determined using a pH meter (Mettler Toledo Instruments, SevenCompact pH meter S220) (AOAC, 1990).

To determine the titratable acidity (TA), 10 mL of filtered tomato juice was titrated with 0.1 N standardized sodium hydroxide (NaOH) solution until equilibrium (pH of 8.1) and the measured TA was expressed as the concentration (%) of citric acid, a major organic acid in tomatoes. The data obtained from the measurements were calculated using equation 2 below.

$$TA(\%) = \frac{V \times N \times Meq \times 100}{Y}$$
(2)

where; TA = titratable acidity (as % citric acid), V = volume of NaOH used, N = normality of NaOH, Meq = weight of a milliequivalent of citric acid (0.064 g), and Y = volume of tomato extract used (10 mL).

For the determination of total soluble solids, one drop of the clear juice was measured with a digital refractometer Atago PAL-1 (3810), 0.0-53.0 Brix (Tokyo, Japan) and expressed as ^oBrix (AOAC, 1990).

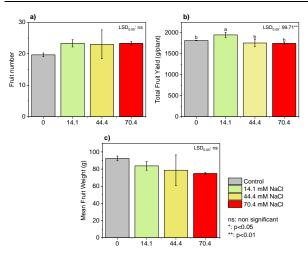
2.4. Statistical Analysis

This study was conducted according to the random plots trial design. Statistical analysis was performed using the JMP package version 5.0. Results were presented as means±standard errors (n=3) for the treatments. Differences between means were analyzed by one-way analysis of variance (ANOVA) followed by the LSD test, and the degree of difference was indicated by letters at the 5 % level. Heat map of Pearson's correlation coefficient matrix and principal component analysis of the evaluated attributes were produced by OriginPro 2019b (32Bit).

3. Results

3.1. Yield and Yield Components in Tomato

The effects of increasing concentrations of sodium chloride in the nutrient solution applied to the solid medium on the yield and its components in tomato are given in Figure 1a-c.



Black Sea Journal of Agriculture

Figure 1a-c. Effect of NaCl concentrations on the yield and its components in tomato. Mean fruit weight (**a**); Fruit number (**b**); Total fruit yield (**c**).

The effect of increasing the NaCl concentration in the nutrient solution on total fruit yield was significant at the p < 0.01 level, while the effect on average fruit weight and number of fruits was insignificant. Compared to the control, the 14.1 mM NaCl treatment increased total fruit yield by 7.34%, but the 44.4 mM and 70.4 mM NaCl treatments reduced yield by 3.25% and 3.74%, respectively. However, these decreases were not statistically significant compared to the control.

3.2. Biophysical Quality Characteristics

The effects of increasing concentrations of NaCl in the nutrient solution applied to the solid medium on the biophysical quality characteristics of tomato fruits are given in Table 1.

NaCl (mM)	Fruit size (mm)	Fruit diameter (mm)	Oven Dry (g)	Dry Matter (%)
0 (Control)	52.5 ± 1.25 ab	60.4 ± 0.59 a	0.86 ± 0,03	2.46±0.10 b
14.1	52.8 ± 1.26 a	59.0 ± 1.10 ab	0.89 ± 0,01	2.64±0.10 b
44.4	48.3 ± 1.02 bc	53.2 ± 1.00 c	$0.90 \pm 0,02$	3.75±0.08 a
70.4	46.9 ± 0.51 c	56.0 ± 0.83 bc	0.83 ± 0,01	3.41±0.07 a
LSD _{0.05}	4.21	3.60		0.34
Significance	*	**	ns	**

Table 1. Effect of NaCl Concentrations on the Biophysical Quality Characteristics of Tomato Fruits

Each value represents mean \pm SE (n = 3); There is no significant difference at 0.05 between means shown with the same letters; ns: Non-significant; *significant at 5%; **significant at 1% level.

The effects of increased NaCl concentration in the nutrient solution on fruit diameter and fruit firmness were significant at the p < 0.01 level and on fruit size at the p < 0.05 level, while the effect on fruit shape index was insignificant (Table 1). The addition of 14.1 mM and 44.4 mM NaCl to the nutrient solution had no effect on fruit size compared to the control; however, the addition of 70.4 mM NaCl decreased fruit size. Fruit diameter

decreased and fruit firmness increased with increasing salt concentration compared to the control (Table 1).

3.3. Organoleptic Quality

3.3.1. Commercial quality characteristics

The effects of increasing concentrations of NaCl in the nutrient solution applied to the solid medium on the commercial quality characteristics of tomato fruits are given in Table 2.

NaCl (mM)	a*	b*	L*	h*	С*	Tomato Color Index
0 (Control)	18.86 ± 0.55 b	26.76 ± 0.67 a	45.49 ± 0.45 ab	54.80 ± 1.39 a	32.77 ± 0.36	25.36 ± 1.12 b
14.1	20.20 ± 0.04 a	25.16 ± 0.01 b	43.47 ± 0.21 c	51.25 ± 0.06 b	32.26 ± 0.03	28.80 ± 0.11 a
44.4	20.76 ± 0.31 a	24.52 ± 0.35 b	46.44 ± 0.23 a	49.74 ± 0.81 b	32.14 ± 0.09	28.40 ± 0.04 a
70.4	20.96 ± 0.08 a	24.63 ± 0.04 b	44.92 ± 0.21 b	49.60 ± 0.10 b	32.34 ± 0.07	28.86 ± 0.08 a
LSD _{0.05}	1.27	1.51	1.15	3.22		2.24
Significance	*	*	**	*	ns	*

Each value represents mean ± SE (n = 3); There is no significant difference at 0.05 between means shown with the same letters; ns: Non-significant; *significant at 5 %; **significant at 1 % level.

The effect of increased NaCl concentration in the nutrient solution on the L* value of the fruit skin colour was significant at the p < 0.01 level, while the effects on the a* value, b* value, hue angle value, and color index value were significant at the p < 0.05 level. However, the effect of increasing the salt concentration in the nutrient solution on the fruit skin colour value was statistically

insignificant (Table 2).

In the skin of tomato fruit, the a* value increased and the b* value decreased at NaCl treatments. However, the effects of the different salt concentrations on the a* and b* values of the fruit skin were similar. The L* value of tomato fruit skin decreased when 14.1 mM NaCl was added to the nutrient solution compared to the control.

BSJ Agri / Güney AKINOĞLU et. al.

On the other hand, the values obtained from 44.4 mM and 70.4 mM NaCl treatments were similar to those obtained from the control. The hue angle value of the skin of tomato fruits showed a decrease in the salt treatment compared to the control. However, this decrease was similar for the NaCl concentrations used. In other words, the hue angle values of tomato fruit skins grown with different concentrations of salt application were close to each other. The color index of tomato fruit skin increased with salt treatment compared to the control. This increase was similar at different salt levels (Table 2).

3.3.2. Physico-chemical quality characteristics

The effects of increasing concentrations of NaCl in the nutrient solution applied to the solid medium on the physico-chemical quality characteristics of tomato fruits are given in Figure 2a-e.

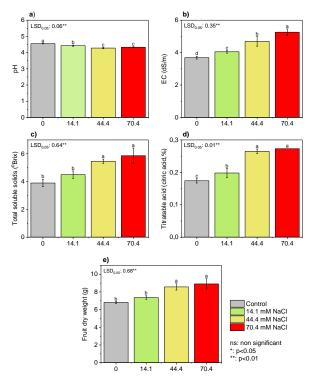


Figure 2a-e. Effect of NaCl concentrations on the physico-chemical quality characteristics of tomato fruits. pH of tomato juice, (**a**); EC of tomato juice (**b**); Total soluble solids (**c**); Titratable acid (**d**); Fruit dry matter (**e**).

The effects of increasing the NaCl concentrations in the nutrient solution on the pH and EC values, the titratable acidity in the fruit juice, and fruit dry matter were significant at the p < 0.01 level, while the effect on the total soluble solids (°Brix) in the fruit was significant at the p < 0.05 level. As the salt concentration in the nutrient solution increased, the pH of the total soluble solids and the percentage of titratable acidity of the juice increased compared to the control (Figure 2a-d). At 44.4 mM and 70.4 mM NaCl concentration in the nutrient solution, the pH values of tomato fruit juice were low and similar to the control (Figure 2a). On the other hand, the

total soluble solids in the tomato fruits were high and close to each other at medium (44.4 mM) and high (70.4 mM) NaCl concentrations compared to the control (Figure 2c). The dry matter (%) in the fruits increased with increasing NaCl concentration in the nutrient solution. However, these increases were found to be significant at 44.4 mM and 70.4 mM NaCl concentrations compared to the control. Application of 14.1 mM NaCl in the nutrient solution had no significant effect on fruit dry matter compared to the control (Figure 2e).

3.4. Heat Map Pearson Correlation and Principal Component Analysis

The results of the correlation relationships between the yield components and fruit quality characteristics examined in the study are shown in Figure 3. The correlation results revealed that there were significant relationships between the analyzed parameters at the p < p0.01 and p < 0.05 levels. While b*, h*, TA and FDM showed the most significant correlations, no significant correlation was found for FSI with any of the characteristics analyzed in the study. In addition, the highest positive correlation (p < 0.01; 0.98) was found between h* and b*, while the highest negative correlation (p < 0.01; -0.98) was found between h* and a*. Moreover, the correlation relationship between b* and FS was the least significant positive relationship (0.59) at p < 0.05, while the correlation relationships between FDM and TFP and between TSS and MFW were the least significant negative relationships (-0.58).

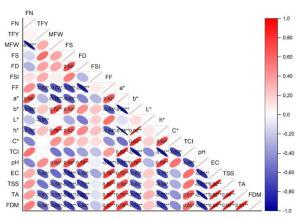


Figure 3. Heat map of Pearson's correlation coefficient matrix between various yield and fruit quality attributes of tomato under NaCl applications. The values in the figure are Pearson's correlation coefficient. * and ** denote correlation coefficients that are significant at p < 0.05 and p < 0.01 level, respectively. NF: fruit number, TFY: total fruit yield, MFW: mean fruit weight, FS: fruit size, FD: fruit diameter, FSI: fruit shape index, FF: fruit firmness, a*: red/green value, b*:blue/yellow value, L*: lightness, h*: hue angle, C*: chroma, TCI: total color index, pH: potential of hydrogen ions, EC: electrical conductivity, TSS: total soluble soilds, TA: titratable acid, FDM: fruit dry matter.

The principal component analysis of the studied attributes is given in Figure 4. The contributions of

BSJ Agri / Güney AKINOĞLU et. al.

different components of PCA are presented on the x-axis (PC1) and y-axis (PC2). PC1 (58.9%) and PC2 (16.9%) exhibited the highest contributions in terms of percentage variance and represented 75.8% of the total variance in the dataset (Figure 4).

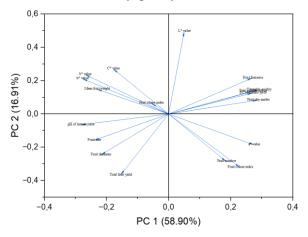


Figure 4. Grouping of the variables in principal components.

Figure 4 shows that the variables fruit firmness, total soluble solids, titratable acidity, EC value in the fruit juice and dry matter content in the fruit are related to each other in the same direction and the relationship between them is strong. The variables fruit hardness, total soluble solids, titratable acidity, EC in the fruit juice and dry matter content in the fruit have an inverse relationship with the variables pH value, fruit length, fruit diameter and yield. There is a positive correlation between the pH value of the fruit juice, the size of the fruit, the diameter of the fruit and the yield variables. The relationship between L* and the yield variables is inverse. The color index of the tomato, a* and the fruit number variables are positive and strongly correlated. Chroma, fruit shape index, average fruit weight, h* and b* are positively correlated. These variables are only weakly correlated with the FSI and the other variables are strongly correlated with each other. Conversely, chroma, fruit shape index, average fruit weight, h* and b* showed a negative correlation with the color index of the tomato, a* and the number of fruits.

4. Discussion

In the present study, the increasing salt concentration in the nutrient solution partially decreased the mean fruit weights, but this decrease was not statistically significant (Figure 1a). The differences in fruit number and weight may also be attributed to how plants allocate their resources under varying salinity conditions. In the absence of additional stress from NaCl, the plants may have prioritized fruit weight over quantity, resulting in fewer but larger fruits. Sánchez-González et al. (2016) reported that high salt levels caused a sharp decrease in the fresh weight of tomatoes. The decrease in fruit weight under saline conditions has been attributed to less water uptake by the root and thus reduced water transport to

BSJ Agri / Güney AKINOĞLU et. al.

the fruit (Sakamoto et al., 1999). Likewise, Zhang et al. (2016) reported that salt stress reduced water uptake in the plant root through an osmotic effect and subsequently induced water stress.

Our results, in which we found the effect of increasing salt concentration in the nutrient solution on fruit number to be insignificant (Figure 1b), support the results found by Li et al. (2001) and Ehret et al. (2013). On the other hand, Zhang et al. (2017) observed that the total number of fruits per plant decreased under salinity in tomato plants grown in hydroponic culture.

While total fruit yield increased significantly by 7.34% with the addition of 14.1 mM NaCl to the nutrient solution compared to the control, it decreased by 3.25% and 3.77% with 44.4 mM and 70.4 mM NaCl treatments, respectively. However, these decreases were not statistically significant compared to the control (Figure 1c). Botella et al. (2021) reported that marketable fruit yield in tomato plants under control conditions was 91.8%, while it decreased to 80.5% in those grown under salt stress (60 mM NaCl). Similarly, Moya et al. (2017) reported a decrease in total and marketable fruit yield in tomatoes grown under salinity treatments (EC: 4.5 dS·m⁻¹). Salt stress reduces marketable yield by reducing fruit size (Zhang et al., 2022).

Adding NaCl at 14.1 mM and 44.4 mM concentrations to the nutrient solution did not affect fruit size compared to the control; however, NaCl application at a concentration of 70.4 mM significantly reduced fruit size (Table 1). Many researchers have observed that fruit size decreased significantly with increasing salt application doses (Fernández-García et al., 2004; Ehret et al., 2013). Exposure to high salinity lowers the water potential of the plant, reducing water flow to the fruit and ultimately minimizing the rate of fruit expansion (Johnson et al., 1992).

In the present study, the effect of different salt levels in the nutrient solution on fruit shape index was found to be insignificant (Table 1). "Fruit shape index" is defined as the ratio of the maximum length of a fruit to its maximum width. Specifically, the rate, duration, and plane of cell division and isotropic and anisotropic cell growth contribute significantly to the eventual morphology of plant organs (Wu et al., 2018). In horticulture, fruit shape is an important feature that not only satisfies people's curiosity but also distinguishes varieties within a given plant species (Wang et al., 2019).

As the salt concentration in the nutrient solution increased, the fruit firmness of the tomato increased compared to the control (Table 1). Reports on the effects of salinity on tomato fruit hardiness have been controversial. Botella et al. (2000), and Schwarz et al. (2001) reported that tomato fruit firmness increased with an increasing salt level in the root zone. Increased fruit firmness depends on the intensity of salt stress and the tomato variety (Ruiz et al., 2015). On the other hand, Krauss et al. (2006) reported that salinity reduces fruit firmness. It was reported that fruit firmness decreased at high salt levels above 10 dS·m⁻¹ in the root zone of tomatoes (Cuartero and Fernández Muñoz, 1999). The texture of fresh tomatoes is determined by the firmness of the flesh and the thickness of the skin (Kader et al., 1978). Softening during storage, distribution, and ripening of tomatoes can be a big issue since it increases their vulnerability to harm (Batu, 2004). Fruit cracking is affected by variety, size, firmness, shape, fruit development, fruit cuticle and sugar content, irrigation water quality, and environmental conditions (Abdollah, 2015).

In the current study, the salt treatment mainly showed positive effects on tomato fruit's commercial quality parameters (Table 2). The a* value is a good parameter for the development of the red colour and the degree of maturity of the tomato, while the b* value indicates a yellow discolouration (Artés et al., 1999). Fruit color affects consumer acceptance and perception of taste and aroma (Hoppu et al., 2018; Shen et al., 2018). Chlorophylls and carotenoids accumulated in the epidermis, lower epidermal layer, and pericarp are responsible for the fruit color of tomatoes (Lado et al., 2016; Llorente et al., 2017; Dono et al., 2020).

In the present study, as the salt concentration increased in the nutrient solution, the pH value of tomato fruit juice decreased while the EC value increased compared to the control (Figure 2a-b). Botella et al. (2021) reported that the pH value decreased in tomato fruit juice as salinity increased. On the other hand, it has been reported that the pH and EC values of tomato juice did not change significantly under salt stress compared to the control (Azarmi et al., 2010; Moya et al., 2017).

As the salt concentration increased in the nutrient solution, the total soluble solids content of tomato fruit juice increased compared to the control (Figure 2c). Similar findings were obtained by Ruiz et al. (2015), Huang et al. (2016) and El-Mogy et al. (2018). The increase in soluble solids content of tomato fruit exposed to sodium chloride was also attributed to a reduction in water transport to the fruit. However, it has been reported that the taste of tomato improves with salinity (Nakahara et al., 2019). Regarding human nutrition, salt effects on tomato fruit should not necessarily be seen as unfavorable (Martínez et al., 2020). Total soluble solids (°Brix) are a good indicator of total soluble sugars, and the increase in Brix itself is a consequence of the saltinduced improvement in fruit quality (Sánchez-González et al., 2015; Van Meulebroek et al., 2016). It is well established that manipulating central organic acids is a promising approach to improving fruit yield in tomatoes (Martínez et al., 2020). Citric and malic acid accumulation plays a crucial role in the ripening stage of fruit and can provide sugars to the fruit through neo-glucogenesis (Quinet et al., 2019).

In the present study, titratable acidity increased with an increasing salt concentration in the nutrient solution (Figure 2d). Our results for this parameter were in agreement with the results found by Agius et al. (2022)

and Zhang et al. (2022). The positive effect of salinity on tomato quality is due to the high concentration of titratable acid and sugar in the juice (Krauss et al., 2006). In our study, dry matter in fruits increased significantly at medium (44.4 mM) and high (70.4 mM) NaCl administrations (Figure 2e). According to Sánchez-González et al. (2015), the percentage of dry matter increased in tomato fruits grown at high salinity (0.7 S·m-1) compared to tomatoes grown at low salinity (0.5 S·m-¹). In addition, the low dry matter content of the fruit in the control group supports the positive effects of the NaCl treatment on the dry weight of the fruit. Salt treatments can reduce water uptake by creating osmotic stress in the plant, which contributes to an increase in the dry matter content of the fruit. Consequently, controlled salt stress treatments can improve fruit quality by increasing the dry matter content of the fruit. Salt application in soilless agriculture, when applied correctly, can be an effective method for enhancing stress tolerance in plants and achieving higher quality produce. However, the potential risks of this method should also be considered, and the system should be regularly monitored.

5. Conclusion

This study investigated the effects of varying NaCl concentrations in nutrient solutions on the yield and quality of tomato fruits. The application of 14.1 mM NaCl significantly increased total fruit yield. Additionally, moderate NaCl concentrations generally enhanced several quality traits of the fruits. In contrast, higher salt levels led to reductions in fruit size and diameter. These results indicate that the careful management of salt levels in nutrient solutions can effectively improve specific market-desired qualities in tomatoes while maintaining overall yield.

Author Contributions

The percentages of the authors' contributions are presented below. All authors reviewed and approved the final version of the manuscript.

	G.A.	A.K	S.D	S.R	Z.C
С	50	50	-	-	-
D	60	40	-	-	-
S	80	20	-	-	-
DCP	60	-	10	10	20
DAI	50	25	25	-	-
L	60	40	-	-	-
W	100	-	-		
CR	50	40	10	-	-
SR	100	-	-	-	-
РМ	100	-	-	-	-

C= concept, D= design, S= supervision, DCP= data collection and/or processing, DAI= data analysis and/or interpretation, L= literature search, W= writing, CR= critical review, SR= submission and revision, PM= project management.

Conflict of Interest

The authors declared that there is no conflict of interest.

Ethical Consideration

Ethics committee approval was not required for this study because there was no study on animals or humans.

Acknowledgments

The corresponding author, G.A., thanks colleagues for their support and help through the period of this research. This work was financially supported by the Ondokuz Mayis University Research Fund (Project number: PYO.ZRT.1908.22.015).

References

- Abdollah KK. 2015. Physiological and genetic factors influencing fruit cracking. Acta Physiol Plant, 37(1): 1718.
- Agius C, Von Tucher S, Rozhon W. 2022. The effect of salinity on fruit quality and yield of cherry tomatoes. Horticulturae, 8(1): 59.
- Alam AU, Rathi P, Beshai H, Sarabha GK, Deen MJ. 2021. Fruit quality monitoring with smart packaging. Sensors (Basel), 21(4): 1509.
- Alpaslan M, Güneş A, Inal A. 1998. Deneme Tekniği [Trial Technique]. Ankara Üniversitesi Yayın No: 1501, Ziraat Fakültesi Ders Kitabı: 455.
- Alsuhaibani AMA. 2018. Chemical composition and ameliorative effect of tomato on isoproterenol-induced myocardial infarction in rats. Asian J Clin Nutr, 10(1): 1-7.
- Amit SK, Uddin MM, Rahman R, Rezwanul Islam SM, Khan MS. 2017. A review on mechanisms and commercial aspects of food preservation and processing. Agric Food Secur, 6: 51.
- AOAC. 1990. Association of Official Analytical Chemists, Official Methods of Analysis, 13th edition. AOAC, Washington DC, USA.
- Arah IK, Amaglo H, Kodzo E, Kumah EK, Hayford O. 2015. Preharvest and postharvest factors affecting the quality and shelf life of harvested tomatoes: A mini review. Int J Agron,

2015: 478041.

- Arif Y, Singh P, Siddiqui H, Bajguz A, Hayat S. 2020. Salinity induced physiological and biochemical changes in plants: An omic approach towards salt stress tolerance. Plant Physiol Biochem, 156: 64-77.
- Artés F, Conesa MA, Hernández S, Gil MI. 1999. Keeping quality of fresh-cut tomato. Postharvest Biol Technol, 17: 153-162.
- Asensio E, Sanvicente I, Mallor C, Menal-Puey S. 2019. Spanish traditional tomato. Effects of genotype, location and agronomic conditions on the nutritional quality and evaluation of consumer preferences. Food Chem, 270: 452-458.
- Ávalos-Sánchez E, López-Martínez A, Molina-Aiz FD, Reca J, Marín-Membrive P, Valera-Martínez DL. 2022. Effect of different substrates, and irrigation with water with different saline concentrations, on the development of tomato fungal diseases in an almería-type greenhouse. Agronomy, 12: 1050.
- Azarmi R, Taleshmikail RD, Gikloo A. 2010. Effects of salinity on morphological and physiological changes and yield of tomato in hydroponics system. J Food Agric Environ, 8(2): 573-576.
- Batu A. 2004. Determination of acceptable firmness and colour values of tomatoes. J Food Eng, 61(3): 471-475.
- Bertin N, Génard M. 2018. Tomato quality as influenced by preharvest factors. Sci Hortic, 233: 264-276.
- Botella MA, Del Amor F, Amoros A, Serrano M, Martinez V, Cerda A. 2000. Polyamine, etylene and other physicochemical parameters in tomato (*Lycorpersicon esculentum*) fruits as affected by salinity. Physiol Plant, 109(4): 428-434.
- Botella MÁ, Hernández V, Mestre T, Hellín P, García-Legaz MF, Rivero RM, Martínez V, Fenoll J, Flores P. 2021. Bioactive compounds of tomato fruit in response to salinity, heat and their combination. Agriculture, 11(6): 534.
- Coyago-Cruz E, Corell M, Moriana A, Hernanz D, Benítez-González AM, Stinco CM, Meléndez-Martínez AJ. 2018. Antioxidants (carotenoids and phenolics) profile of cherry tomatoes as influenced by deficit irrigation, ripening and cluster. Food Chem, 240: 870-884.
- Cuartero J, Fernández Muñoz J. 1999. Tomato and salinity. Sci Hortic, 78(1-4): 83-125.
- Cui J, Shao G, Lu J, Keabetswe L, Hoogenboom G. 2019. Yield, quality and drought sensitivity of tomato to water deficit during different growth stages. Sci Agric, 77(2): e20180390.
- Distefano M, Mauro RP, Page D, Giuffrida F, Bertin N, Leonardi C. 2022. Aroma volatiles in tomato fruits: The role of genetic, preharvest and postharvest factors. Agronomy, 12(2): 376.
- Dono G, Rambla JL, Frusciante S, Granell A, Diretto G, Mazzucato A. 2020. Color mutations alter the biochemical composition in the San Marzano tomato fruit. Metabolites, 10(3): 110.
- Ehret DL, Usher K, Helmer T, Block G, Steinke D, Frey B, Kuang T, Diarra M. 2013. Tomato fruit antioxidants in relation to salinity and greenhouse climate. J Agric Food Chem, 61(5): 1138-1145.
- El-Mogy MM, Garchery C, Stevens R. 2018. Irrigation with salt water affects growth, yield, fruit quality, storability and marker-gene expression in cherry tomato. Acta Agric Scand, B-Soil Plant Sci, 68(8): 727-737.
- Fernández-García N, Martínez V, Carvajal M. 2004. Effect of salinity on growth, mineral composition, and water relations of grafted tomato plants. J Plant Nutr Soil Sci, 167(5): 616-622.
- Fussy A, Papenbrock J. 2022. An overview of soil and soilless cultivation techniques—chances, challenges and the neglected question of sustainability. Plants, 11(9): 1153.
- Gonçalves DC, Morgado CMA, De Oliveira Aguiar FC, Silva EP, De Carvalho Correa G, Dos Reis Nascimento A, Carlos R, Junior C.

2020. Postharvest behavior and lycopene content of tomatoes at different harvest times. Acta Sci Technol, 42: e48403.

- Gül A. 2012. Topraksız Tarım [Soilless Culture]. Hasad Yayıncılık Ltd. Şti., Ankara, Türkiye, ss: 75.
- Hobson GE, Adams P, Dixon TJ. 1983. Assessing the colour of tomato fruit during ripening. J Sci Food Agric, 34: 286-292.
- Hoppu U, Puputti S, Aisala H, Laaksonen O, Sandell M. 2018. Individual differences in the perception of color solutions. Foods, 7(9): 154.
- Huang C, Peng F, You Q, Xue X, Wang T, Liao J. 2016. Growth, yield and fruit quality of cherry tomato irrigated with saline water at different developmental stages. Acta Agric Scand, B-Soil Plant Sci, 66: 317-324.
- Iglesias MJ, García-Lopez J, Collados-Luján JF, López-Ortiz F, Díaz M, Toresano F, Camacho F. 2015. Differential response to environmental and nutritional factors of high-quality tomato varieties. Food Chem, 176: 278-287.
- Izzo L, Castaldo L, Lombardi S, Gaspari A, Grosso M, Ritieni A. 2022. Bioaccessibility and antioxidant capacity of bioactive compounds from various typologies of canned tomatoes. Front Nutr, 9: 849163.
- Johnson RW, Dixon MA, Lee DR. 1992. Water relations of the tomato during fruit growth. Plant, Cell Environ, 15(8): 947-953.
- Kader AA, Morris LL, Chen P. 1978. Evaluation of two objective methods and a subjective rating scale for measuring tomato fruit firmness. J Am Soc Hortic Sci, 103(1): 70-73.
- Korkmaz A, Karagöl A, Akınoğlu G, Korkmaz H. 2018. The effects of silicon on nutrient levels and yields of tomatoes under saline stress in artificial medium culture. J Plant Nutr, 41(1): 123-135.
- Krauss S, Schnitzler WH, Grassmann J, Woitke M. 2006. The influence of different electrical conductivity values in a simplified recirculating soilless system on inner and outer fruit quality characteristics of tomato. J Agric Food Chem, 54: 441-448.
- Ladewig P, Trejo-Téllez LI, Servín-Juárez R, Contreras-Oliva A, Gomez-Merino FC. 2021. Growth, yield and fruit quality of Mexican tomato landraces in response to salt stress. Not Bot Horti Agrobo Cluj, 49(1): 12005.
- Lado J, Zacarías L, Rodrigo MJ. 2016. Regulation of carotenoid biosynthesis during fruit development. Subcell Biochem, 79: 161-198.
- Lancaster JE, Lister C, Reay PF, Triggs CM. 1997. Influence of pigment composition on skin color in a wide range of fruits and vegetables. J Am Soc Hortic Sci, 122: 594-598.
- Lara I, Heredia A, Domínguez E. 2019. Shelf life potential and the fruit cuticle: The unexpected player. Front Plant Sci, 10: 770.
- Li YL, Stanghellini C, Challa H. 2001. Effect of electrical conductivity and transpiration on production of greenhouse tomato (*Lycopersicon esculentum* L.). Sci Hortic, 88(1): 11-29.
- Lima GPP, Gómez HAG, Seabra Junior S, Maraschin M, Tecchio MA, Borges CV. 2022. Functional and nutraceutical compounds of tomatoes as affected by agronomic practices, postharvest management, and processing methods: A mini review. Front Nutr, 9: 868492.
- Llorente B, Martinez-Garcia JF, Stange C, Rodriguez-Concepcion M. 2017. Illuminating colors: regulation of carotenoid biosynthesis and accumulation by light, Curr Opin Plant Biol, 37: 49-55.
- Lu T, Yu H, Wang T, Zhang T, Shi C, Jiang W. 2022. Influence of the electrical conductivity of the nutrient solution in different phenological stages on the growth and yield of cherry tomato.

Horticulturae, 8: 378.

- Lucke T, Walker C, Beecham S. 2019. Experimental designs of field-based constructed floating wetland studies: A review. Sci Total Environ, 660: 199-208.
- Ma Y, Dias MC, Freitas H. 2020. Drought and salinity stress responses and microbe-induced tolerance in plants. Front Plant Sci, 11: 591911.
- Mareri L, Parrotta L, Cai G. 2022. Environmental stress and plants. Int J Mol Sci, 23(10): 5416.
- Martínez JP, Fuentes R, Farías K, Lizana C, Alfaro JF, Fuentes L, Calabrese N, Bigot S, Quinet M, Lutts S. 2020. Effects of salt stress on fruit antioxidant capacity of wild (*Solanum chilense*) and domesticated (*Solanum lycopersicum* var. cerasiforme) tomatoes. Agronomy, 10(10): 1481.
- Mascarello G, Pinto A, Parise N, Crovato S, Ravarotto L. 2015. The perception of food quality. Profiling Italian consumers. Appetite, 89: 175-182.
- Mcguire RG. 1992. Reporting of objective color measurements. HortScience, 27(12): 1254.
- Moya C, Oyanedel E, Verdugo G, Flores MF, Urrestarazu, M, Álvaro JE. 2017. Increased electrical conductivity in nutrient solution management enhances dietary and organoleptic qualities in soilless culture tomato. HortScience, 52(6): 868-872.
- Nakahara H, Uemura Y, Nakashima Y, Mineda E, Nahashima N, Matsuzoe N. 2019. Evaluating the taste of tomato cultivated under salt-stress conditions by component change, sensory evaluation, and taste sensor. Environ Control Biol, 57(4): 99-106.
- Nangare DD, Singh Y, Kumar PS, Minhas PS. 2016. Growth, fruit yield and quality of tomato (*Lycopersicon esculentum* Mill.) as affected by deficit irrigation regulated on phenological basis. Agric Water Manag, 171: 73-79.
- Petrescu DC, Vermeir I, Petrescu-Mag RM. 2019. Consumer understanding of food quality, healthiness, and environmental impact: A cross-national perspective. Int J Environ Res Public Health, 17(1): 169.
- Quinet M, Angosto T, Yuste-Lisbona FJ, Blanchard-Gros R, Bigot S, Martínez JP, Lutts S. 2019. Tomato fruit development and metabolism. Front Plant Sci, 10: 1554.
- Rana N, Ghabru A, Vaidya D. 2019. Defensive function of fruits and vegetables. J Pharmacogn Phytochem, 8(3): 1872-1877.
- Rodríguez F, Pedreschi R, Fuentealba C, de Kartzow A, Olaeta JA, Alvaro JE. 2019. The increase in electrical conductivity of nutrient solution enhances compositional and sensory properties of tomato fruit cv. Patrón. Sci Hortic, 244: 388-398.
- Ruiz MS, Yasuor H, Ben-Gal A, Yermiyahu U, Saranga Y, Elbaum R. 2015. Salinity induced fruit hypodermis thickening alters the texture of tomato (*Solanum lycopersicum* Mill) fruits. Sci Hortic, 192: 244-249.
- Sajdakowska M, Gębski J, Gutkowska K, Żakowska-Biemans S. 2018. Importance of health aspects in Polish consumer choices of dairy products. Nutrients, 10: 1007.
- Sakamoto Y, Watanabe S, Nakashima T, Okano K. 1999. Effects of salinity at two ripening stages on the fruit quality of singletruss tomato grown in hydroponics. J Hortic Sci Biotechnol, 74(6): 690-693.
- Sánchez-González M, Sánchez-Guerrero MC, Medrano E, Porras ME, Baeza EJ, Lorenzo P. 2015. Influence of pre-harvest factors on quality of a winter cycle high commercial value tomato cultivar. Sci Hortic, 189(3): 104-111.
- Sánchez-González MJ, Schouten RE, Tijskens LMM, Cruz Sanchez-Guerrero M, Medrano E, Del Rio-Celestino M, Lorenzo P. 2016. Salinity and ripening on/off the plant effects

on lycopene synthesis and chlorophyll breakdown in hybrid Raf tomato. Sci Hortic, 211: 203-212.

- Schwarz D, Kläring HP, Ingram KT, Hung YC. 2001. Model-based control of nutrient solution concentration influences tomato growth and fruit quality. J Am Soc Hortic Sci, 126: 778-784.
- Shen M, Shi L, Gao Z. 2018. Beyond the food label itself: How does color affect attention to information on food labels and preference for food attributes? Food Qual Prefer, 64(6): 47-55.
- Shrivastava P, Kumar R. 2015. Soil salinity: A serious environmental issue and plant growth promoting bacteria as one of the tools for its alleviation. Saudi J Biol Sci, 22(2): 123-131.
- Sonneveld C, Straver N. (1994). Nutrient Solutions for Vegetables and Flowers Grown in Water or Substrates, (10th ed., pp. 1-45) Serie, Voedingsoplossingen Glasstuinbouw, No:8, PBG Naaldwijk-PBG Aalsmeer.
- Sonneveld C, Van Der Burg AMM. 1991. Sodium chloride salinity in fruit vegetable crops in soilless culture. Neth J Agric Sci, 39: 115-122.
- Talens P, Mora L, Bramley PM, Fraser PD. 2016. Antioxidant compounds and their bioaccessibility in tomato fruit and puree obtained from a Detiolated-1 (DET-1) down-regulated genetically modified genotype. Food Chem, 213: 735-741.
- Thole V, Vain P, Yang R-Y, Almeida Barros Da Silva J, Enfissi EMA, Nogueira M, Price EJ, Alseekh S, Fernie AR, Fraser PD, Hanson P, Martin C. 2020. Analysis of tomato post-harvest properties: Fruit color, shelf life, and fungal susceptibility. Curr Protoc Plant Biol, 5(2): e20108.
- Tomas M, Beekwilder J, Hall RD, Sagdic O, Boyacıoğlu D, Capanoğlu E. 2017. Industrial processing versus home processing of tomato sauce: Effects on phenolics, flavonoids and in vitro bioaccessibility of antioxidants. Food Chem, 220: 51-58.
- Toscano S, Trivellini A, Cocetta G, Bulgari R, Francini A, Romano D, Ferrante A. 2019. Effect of preharvest abiotic stresses on the accumulation of bioactive compounds in horticultural produce. Front Plant Sci, 10: 1212.
- Tüzel Y, Gül A, Tüzel IH, Öztekin GB. 2019. Different soilless culture systems and their management. J Agric Food Environ Sci, 73(3): 7-12.

- Tzortzakis N, Nicola S, Savvas D, Voogt W. 2020. Editorial: Soilless cultivation through an intensive crop production scheme. Management strategies, challenges and future directions. Front Plant Sci, 11: 363.
- Tzortzakis N, Pitsikoulaki G, Stamatakis A, Chrysargyris A. 2022. Ammonium to total nitrogen ratio interactive effects with salinity application on *Solanum lycopersicum* growth, physiology, and fruit storage in a closed hydroponic system Agronomy, 12(2): 386.
- Urrestarazu M, Morales I, La Malfa T, Checa R, Wamser AF, Alvaro JE. 2015. Effects of fertigation duration on the pollution, water consumption, and productivity of soilless vegetable cultures. HortScience, 50(6): 819-825.
- Van Meulebroek L, Hanssens J, Steppe K, Vanhaecke L. 2016. Metabolic fingerprinting to assess the impact of salinity on carotenoid content in developing tomato fruits. Int J Mol Sci, 17(6): 821.
- Wang YP, Clevenger JP, Illa-Berenguer E, Meulia T, Van Der Knaap E, Sun L. 2019. A comparison of sun, ovate, fs8.1 and auxin application on tomato fruit shape and gene expression. Plant Cell Physiol, 60(5): 1067-1081.
- Wu S, Zhang B, Keyhaninejad N, Rodríguez GR, Kim HJ, Chakrabarti M, Illa-Berenguer E, Taitano NK, Gonzalo MJ, Díaz A, Pan Y, Leisner CP, Halterman D, Buell CR, Weng Y, Jansky SH, Van Eck H, Willemsen J, Monforte AJ, Meulia T, Van Der Knaap E. 2018. A common genetic mechanism underlies morphological diversity in fruits and other plant organs. Nat Commun, 9(1): 4734.
- Wu X, Yu L, Pehrsson PR. 2022. Are processed tomato products as nutritious as fresh tomatoes? Scoping review on the effects of industrial processing on nutrients and bioactive compounds in tomatoes. Adv Nutr, 13(1): 138-151.
- Zhang P, Jiang S, Dai Y, Zhang Z, Senge M. 2022. Combined treatment of salinity stress and fruit thinning effect on tomato. Front Nutr, 9: 857977.
- Zhang P, Senge M, Dai Y. 2016. Effects on salinity stress on growth, yield, fruit quality and water use efficiency of tomato under soilless cultivation. Rev Agric Sci, 4: 46-55.
- Zhang P, Senge M, Dai Y. 2017. Effects of salinity stress at different growth stages on tomato growth, yield, and water-use efficiency. Commun Soil Sci Plant Anal, 48(6): 624-634.