

Morphological, Viscosimetric and Rheological Behavior of Epoxy Resin NGTHTPTBAE and their composite (NGTHTPTBAE/MDA/TSP)

¹Laboratory of Agricultural Resources, Polymers and Process Engineering (LARPPE), Team of Polymer and Organic Chemistry (TPOC), Department of Chemistry, Faculty of Sciences, Ibn Tofail University, BP 133, 14000, Kenitra, Morocco.

²Laboratory REMTEX, ESITH (High School of Textile and Clothing Industries), Casablanca, Morocco.

Abstract: This work presents the elaboration, formulation, morphological, viscosimetric and rheological behaviors of epoxy resin NGTHTPTBAE and its composite (NGTHTPTBAE/MDA/TSP). Furthermore, we studied the viscosimetric behavior of epoxy resin NGTHTPTBAE. Then, the rheological behavior of prepared composites (NGTHTPTBAE/MDA/TSP) crosslinked by methylene dianiline (MDA) as hardened and formulated by trisodium phosphate (TSP) as filler at different percentages. Thus, the conservation modulus G' and loss modulus G' (or tan $\delta = G''/G'$) are established according to temperature. From these dependencies, we determined the glass transition temperature or tan δ maximum. Moreover, tan $\delta > 1$ for liquid-like materials and it becomes lower than unity for solid-like materials. Finally, the dispersion of the trisodium phosphate incorporated into various prepared composite (NGTHTPTBAE/MDA/TSP) was determined using the scanning electron microscope (SEM).

Keywords: Elaboration, formulation, viscosity, rheology, NGTHTPTBAE, composite, SEM.

Submitted : November 01, 2018. Accepted: May 12, 2019.

Cite this: Hsissou R, Berradi M, El Bouchti M, El Harfi A. Morphological, Viscosimetric and Rheological Behavior of Epoxy Resin NGTHTPTBAE and their composite (NGTHTPTBAE/MDA/TSP). JOTCSA. 2019;6(2):237-44.

DOI: <u>https://dx.doi.org/10.18596/jotcsa.477191</u>.

*Corresponding author. E-mail: <u>r.hsissou@qmail.com</u>. Tel: +212(0)622678510

INTRODUCTION

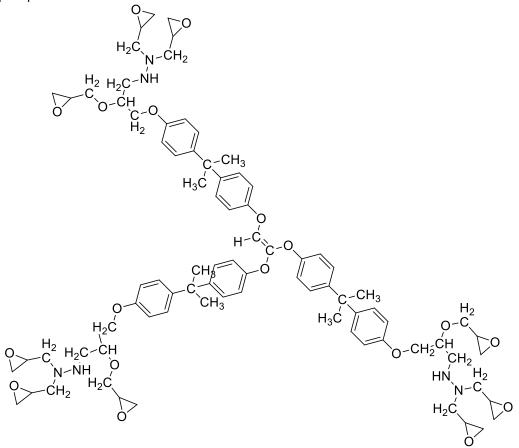
Composite polymers are new and more developed hybrid structures (1-2). These reinforced composites contain a single reinforcing phase in the single polymeric matrix, however the hybrid composites can have more than one reinforcing phase and a single matrix phase or a single reinforcing phase with several matrix phases (3-4). Indeed, the hybrid composites can have natural or synthetic fillers. The natural fillers have superior rheological properties such as rigidity, flexibility etc. Their main advantages are low cost, easy production and friendly to the environment. However, the addition of nano-scale synthetic fillers in nanoparticles can improve the viscosity and rheological properties of the polymer (5-6). Furthermore, the hybrid composite materials can generate high rheological properties such as specific strength, rigidity and processing (7-8).

The goal of this work is based on the elaboration, formulation, morphological, viscosity and rheological behaviors of the nanofunctional epoxy NGTHTPTBAE and resin their composite (NGTHTPTBAE/MDA/TSP). The presence of the trisodium phosphate dispersed in the epoxy matrix is used to improve the rheological composite properties of the (NGTHTPTBAE/MDA/TSP) (9-10). Finally, the dispersion of the charge in the macromolecular epoxy resin NGTHTPTBAE was monitored using a scanning electron microscope.

MATERIALS AND METHODS

Used products

During this work, we used the epoxy resin named nanoglycidyl trihydrazine 4.4.4-tripropoxy tribisphenol A of ethylene (NGTHTPTBAE) (11) (Scheme 1), methylene dianiline as hardened and trisodium phosphate used as filler.



Scheme 1. The structure of the epoxy resin NGTHTPTBAE.

Rheological analysis

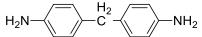
The viscosimetric and rheological behaviors of epoxy resin and its composite were followed by using a RHM01-RD HAAKE type of rheometer. The measurement conditions used by a RHM01-RD HAAKE rheometer are as follows:

Temperature in °C: 80 °C;

Rotation speed CR mode: 10-8 0 1500 rpm; Frequency: 10^{-5} to 100 Hz.

Preparations of the samples analyzed by the rheometer

We used methylene dianiline as a hardener to crosslink the epoxy resin. The methylene dianiline has good thermal stability and good mechanical properties. It is often used for high-tech applications in the implementation in the desired form (12-13). The chemical structure of methylene dianiline is shown in Scheme 2.



Scheme 2. Structure of methylene dianiline.

The procedure consists of preheating the stoichiometric amounts of both the hardener and the epoxy resin. The methylene dianiline is placed in an oven at 120 °C while the resin is heated to 60 °C. Once molten, the methylene dianiline is mixed with the resin to give a single fluid phase.

We applied the same protocol to the crosslinking reaction in the presence of trisodium phosphate at various percentages (0%, 5%, 10% and 15%) as a filler.

Scanning electron microscopy

The scanning electron microscope was used to make photographic images and the observations were carried out on a JEOL-JSM-5500 microscope. This technique is based on the use of electrons beam accelerated by a fixed potential which excites the sample's surface. The interactions of these primary electrons with the material lead to the emission of secondary electrons, backscattering electrons, X-rays and Auger electrons.

Calculation of stoichiometric coefficients

In order to obtain optimum properties when we cure the nanofunctional epoxy polymer in the presence of hardener, it is desirable to make the polymer and the curing agent react to approximately stoichiometric amounts (14-15). The equivalent epoxy weight and the amine hydrogen equivalent weight are calculated according to equations 1 and 2. Furthermore, the ratio by weight of the hardener relative to the epoxy resin is calculated in the majority of cases per 100 parts of the resins or parts per hundred parts of resin (PHR) (equation 3). Thus, the

amount of the desired charge is calculated using equation 4.

$$EEW = \frac{M_{W}(NGTHTPTBAE)}{\epsilon}$$
 (Eq. 1)

$$AHEW = \frac{M_W(MDA)}{\epsilon}$$
 (Eq. 2)

$$PHR = \frac{AHEW}{FEW}$$
(Eq. 3)

$$\% = \frac{\frac{EEW}{x}}{resin+MDA+x}$$
 (Eq. 4)

Where f is the functionality of the epoxy resin, x is the amount of the NGTHTPTBAE and y is the amount of the trisodium phosphate load.

RESULTS & DISCUSSION

y

Viscosity

The viscosity concerns the study of deformation, elasticity, flow and implementation of material considered. Moreover, we were interested in the viscosity of the epoxy resin (NGTHTPTBAE) because it plays an important role in the flow and implementation phenomena. The viscosity of the matrix according to temperature is presented in Figure 1, which shows the viscosity of the nanofunctional epoxy resin NGTHTPTBAE as a function of temperature. The viscosity diminished with increasing temperature, this indicates that the molecular mobility of the nanofunctional epoxy resin NGTHTPTBAE is high. This means by the heat provided by the device that speeds up process of depolymerization of the the nanofunctional epoxy resin NGTHTPTBAE (16-17).

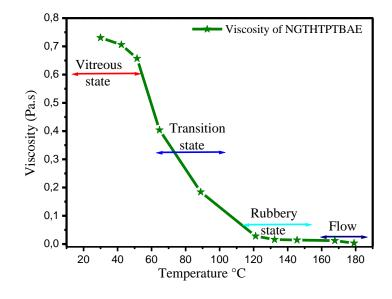


Figure 1. Viscosity of the epoxy resin NGTHTPTBAE according to the temperature.

Complex viscosity

Figure 2 present the complex viscosity of the epoxy resin (NGTHTPTBAE) according to frequency. Moreover, the complex viscosity in Figure 4 shows that the complex viscosity decreases with increasing frequency. Then, the increase in the frequency implies that the epoxy

resin NGTHTPTBAE passes from a viscous state to a liquid state, which explains the drop in the observed viscosity (18). This result confirms that of the viscosity according to temperature. Therefore, it is necessary to store the synthesized epoxy resin (NGTHTPTBAE) at low frequency and at low temperature.

RESEARCH ARTICLE

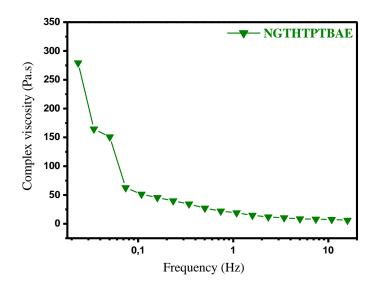


Figure 2. Complex viscosity of the epoxy resin NGTHTPTBAE according to frequency.

Conservation modulus G' and loss modulus G'' according to temperature

Figure 3 present the conservation modulus G' and modulus the loss G'' of epoxy resin (NGTHTPTBAE) according to temperature, respectively. From Figure 5, we observed that the conservation modulus and loss modulus of epoxy resin (NGTHTPTBAE) increases with the increase in the temperature. From the phase transition temperature the conservation modulus and loss modulus are seen to diminish. Moreover, at the temperature below of the glass transition temperature, the response of the rheological behaviors is the gel type. However, at the temperature superior the glass transition temperature, the response of the rheological behaviors is the liquid type (19). Then, the glass transition temperature of the conservation modulus G' and the loss modulus G'' are equal to 114 °C and 128 °C, respectively. Moreover, the variation of tanð as a function of temperature is presented in Figure 4. From Figure 4 we noticed, up to 76 °C, the response of the material is of the gel type. Starting at 76 °C the answer is of the liquid type. This is explained by the polymerization of the nanofunctional epoxy resin (NGTHTPTBAE).

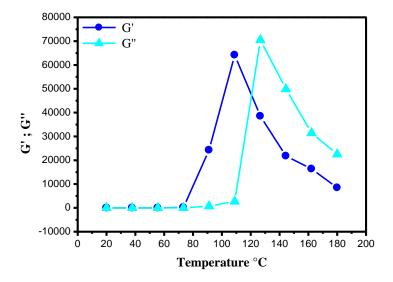


Figure 3. Conservation modulus and loss modulus according to the temperature.

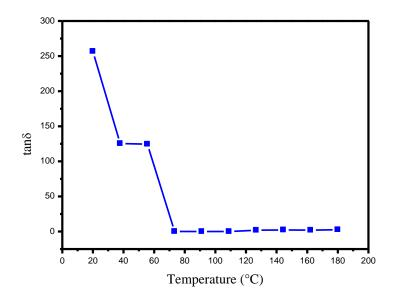


Figure 4. tan δ according to temperature.

Conservation modulus G' and loss modulus G' according to the frequency

The conservation modulus G' and loss modulus G''of composite (NGTHTPTBAE/MDA/TSP) is illustrated in Figures 5 and 6. From figures 5 and 6, we observed that the conservation modulus and loss modulus of elaborated composite (NGTHTPTBAE/MDA/TSP) increase with increasing frequency (20). In addition, we noticed that the conservation modulus and loss modulus increased with the percentage of the load of the trisodium phosphate incorporated in the composite (NGTHTPTBAE/MDA/TSP) (21-23). This can be explained by the charge of the trisodium phosphate incorporated in the different composites is well formulated.

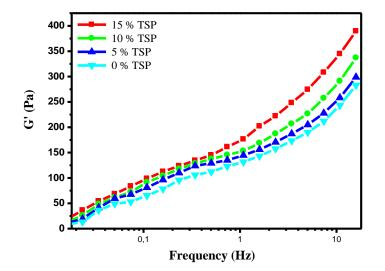


Figure 5. Conservation modulus G' of composite (NGTHTPTBAE/MDA/TSP) according to frequency.

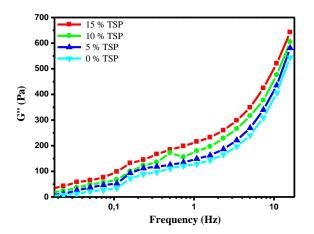


Figure 6. Loss modulus G" of composite (NGTHTPTBAE/MDA/TSP) according to frequency.

Scanning Electron Microscopy

The morphology of different composites (NGTHTPTBAE/MDA/TSP) prepared in the absence and in the presence of trisodium phosphate is shown in Figure 7. This morphology was determined by the scanning electron microscope. In addition, the morphology of different composites (NGTHTPTBAE/MDA/TSP) crosslinked by methylene dianiline and formulated by trisodium phosphate was observed by the scanning electron microscope. The

comparison of the different morphologies based on four different formulations showed that the type of formulation is a key factor in controlling the morphology of the composite. The morphology of the thermosetting composite varied with the different percentages of the trisodium phosphate (TSP) load (24-26). According to these observations of the morphology (Figure 7), we showed the good dispersion of the trisodium phosphate in the composite.




Figure 7. Morphology of different composite (NGTHTPTBAE/MDA/TSP) crosslinked by methylene dianiline and formulated by trisodium phosphate.

CONCLUSION

In this work, we elaborated and formulated a nanofunctional epoxy resin NGTHTPTBAE. Then, prepared the composite we (NGTHTPTBAE/MDA/TSP) crosslinked with methylene dianiline and formulated by trisodium phosphate. Furthermore, we proceeded to the viscosimetric and rheological properties of the epoxy resin (NGTHTPTBAE) and its composite (NGTHTPTBAE/MDA/TSP), respectively. On the one hand, we deduced the different viscositv states of the epoxy resin as a function of temperature. This allowed us to notice that the variation of the complex viscosity decreases according to frequency. On the other hand, we studied the conservation modulus and loss modulus according to the temperature and the frequency. Indeed, the study of the composite (NGTHTPTBAE/MDA/TSP) with different formulations showed us that the conservation modulus and loss modulus increase according to the frequency. Finally, we followed the dispersion of the trisodium phosphate load incorporated in the composite (NGTHTPTBAE/MDA/TSP), using a scanning electron microscope.

ACKNOWLEDGMENTS

I would like to thank Professor Ahmed ELHARFI, responsible for the Laboratory of Agricultural Resources, Polymers and Process Engineering, Team of Polymers and Organic Chemistry, Department of Chemistry, Faculty of Science, Ibn Tofail University and my best Salma KANTOUCH who collaborated to the success of this paper.

REFERENCES

1. Heinrich G, Kluppel M. Recent Advances in the theory of filler networking in elastomers. Adv. Polym. Sci. 2002; 160: 1-44.

2. El Gouri M, Rafik M, Hegazi SE, Grich M, Meghraoui H, Elharfi A. Viscosimetry study; NMR and IR structural characterization of diglycidyl ether of bisphenol and tetraglycidyl diamino aromatic resins. Phys. Chem. New. 2010; 52: 112-128.

3. Hsissou R, Bekhta A, Elharfi A. Viscosimetric and rheological studies of a new trifunctional epoxy pre-polymer with noyan ethylene: Triglycidyl Ether of Ethylene of Bisphenol A (TGEEBA). J. Mater. Environ. Sci. 2017; 8: 603-610.

4. Ziraoui R, Meghraoui H, Rami N, Cherkaoui O, Choukri A, Hakam O, Elharfi A. Study of thermal degradation felaying behavior of two new tetra and hexa functional epoxy resins derivative organophosphates. Ann. Chim. Sci. Mat. 2012; 37: 85-96.

5. Singha A S, Thakur VK. Mechanical properties of natural fibre reinforced polymer composites. Bull. Mater. Sci. 2008; 31: 791-799.

6. Kechaou B, Salvia M, Benzarti K, Turki C, Fakhfakh Z, Tréheux D. Role of fiber/matrix interphases on dielectric, friction and mechanical properties of glass fiber-reinforced epoxy composites. J. Compos. Mat. 2012; 46: 131-144.

7. Zubarev AY, Odenbach S. Rheological properties of dense ferrofluids. Effet of chain-like aggregates. J. Magnet. Magn. Mat. 2002; 252: 241-243.

8. Cassagnau P, Melis F. Rheology and processing of polymer nanocomposites. J. Polym. 2003; 44: 6607- 6615.

9. Hsissou R, El Bouchti M, Elharfi A. Elaboration and Viscosimetric, Viscoelastic and Rheological Studies of a New Hexafunctional Polyepoxide Polymer: Hexaglycidyl Ethylene of Methylene Dianiline. J. Mater. Environ. Sci. 2017; 8: 4349-4361.

10. Rodriguer E, Fernandez M, Eugenia M, Santamaria A. The effect of pressure on the viscosity of two different nanocomposites based on a PS matrix: A case of piezorheological complexity. J. Rheol. 2016; 60: 1199-1210.

11. Hsissou R, Bekhta A, El Hilal B, El Aazaoui J, Dagdag O, Abouelouafa K, Elharfi A. Synthesis, characterization, viscosimetric study and formulation of a new nanofunctional polymer's nanocomposite: Nanoglycidyl trihydrazine 4,4,4tripropoxy of ethylene tribisphenol A. Inter. J. Sci. Eng. Res. 2017; 8: 1181-1188.

12. Bekhta A, Elharfi A. Synthesis of novolac matrix and study of a new composite in the presence of tri-sodium phosphate. Characterization and viscosimetric study, rheological and thermal degradation. Inter. J. Innov. App. Stud. 2014; 7: 662-673.

13. Hsissou R, Bekhta A, Elharfi A, Benzidia B, Hajjaji N. Theoretical and electrochemical studies of the coating behavior of a new epoxy polymer: hexaglycidyl ethylene of methylene dianiline (HGEMDA) on E24 steel 3.5 % NaCl. Portug. Electrochim. Act. 2018; 36: 101-117.

14. Hsissou R, El Harfi A. Elaboration and rheological study of a new trifunctional polyepoxide macromolecular binder. J. Chem. Tech. Metall.2018; 53: 170-176.

15. Hsissou R, Benzidia B, Hajjaji N, Elharfi A. Elaboration and electrochemical studies of the coating behavior of new pentafunctional epoxy polymer (pentaglycidyl ether pentabisphenol phosphorus) on E24 carbon steel in 3.5 % NaCl. J. Chem. Tech. Metall. 2018; 53: 898-905.

16. Cvek M, Mrlik M, Pavlinek V. A rheological evaluation of steady shear magnetorheological flow behavior using three-parameter viscoplastic models. J. Rheol. 2016; 60: 687-694.

17. Pozo O, Collin D, Finkelmann H, Roger D, Martonoty P. Gel-like elasticity in glass-forming side- chain liquid-crystal polymers. Phys. Rev. E. 2009; 80: 031801.

18. Wang X, Heng S, Weiyang L, Miao D, Song Y. Complex rheological behaviors of loach (Misgurnus anguillicaudatus) skin mucus. J. Rheol. 2015; 59: 51-63.

19. Hsissou R, Berradi M, El Bouchti M, Elharfi A. Synthesis characterization rheological and morphological study of a new epoxy resin pentaglycidyl ether pentaphenoxy of phosphorus and their composite (PGEPPP/MDA/PN). Poly. Bullet. 2018;doi.org/10.1007/s00289-018-2639-9.

20. Bekhta A, Cherkaoui O, Elharfi A. Study of mechanical properties of a composite based on a new tetra-functional epoxy polymer formula by TGEMDA and PTS. J. Mater. Environ. Sci. 2016; 7: 3984-3992.

21. Momeni A, Joseph Filiaggi M. Rheology of polyphosphate coacervates. J. Rheol. 2016; 60: 25-34.

22. Fan Z, Advani SG. Rheology of multiwall carbon nanotube suspensions. J. Rheol. 2007; 51: 585-604.

23. Song Y, Zheng Q. Linear rheology of nanofilled polymers. J. Rheol. 2015; 59: 155-192.

24. Abdennadher A, Vincent M, Budtova T. Rheological properties of molten flax- and Tencel polypropylene composites: Influence of fiber morphology and concentration. J. Rheol. 2016; 60: 191-202.

25. Causin V, Marega C, Marigo A, Ferrara G, Ferraro A. Morphological and structural characterization of polypropylene/conductive graphite nanocomposites. Eur. Polym. J. 2006; 42: 3153- 3161.

26. Kuilla T, Bhadra S, Yao D, Kim NH, Bose S, Hee LJ. Recent advances in graphene based polymer composites. Prog. Polym. Sci. 2010; 35: 1350-1375.