Publication Language: English, Turkish

Published date: 31.01.2023

Privilege Owner: Prof. Dr. Mehmet ÖZASLAN

Website: tr: http://dergipark.org.tr/tr/pub/zbs

en: http://dergipark.org.tr/en/pub/zbs

Editorial Board

Editor in Chief : Mehmet ÖZASLAN

Co-Editors : Krouf DJAMIL,

Marinela KOZHUHAROVA,

Richard Bryan ANDERSON

Ibrahim Halil KILIC

Muhammed SAFDAR

Technical Editor: Fatih YAYLA, fyayla@gantep.edu.tr, fyayla@gmail.com

Table of Contents (İçindekiler)Volume (Cilt): 4 Number (Sayı): 1
January (ocak), 2023

Role of molecular genetics, genomics, and bioinformatics in the conservation of camel	
Muhammad SAFDAR	1-5
Food Suplements Usage During Covid-19 Pandemic	
Merita RUMANO, Elvisa RUMANO, Jotilda JOTI, Brunilda HASANBELLI	6-17



ZEUGMA BIOLOGICAL SCIENCE

2023 v:4 n:1 p:1-5

Role of Molecular Genetics, Genomics, and Bioinformatics in The Conservation of Camel

Muhammad SAFDAR

Department of Breeding and Genetics, Cholistan University of Veterinary and Animal Sciences, Bahawalpur, Pakistan

drmuhammadsafdar8@gmail.com

Abstract

Molecular genetics, genomics, and bioinformatics are interdisciplinary fields that associate with the structure and function of genes and genomes in living organisms, including camels. Molecular genetics control the development and function of cells and organisms. Therefore, the researchers use molecular genetics techniques to study the genetic makeup of camels, including identifying and characterizing specific genes and variations in their DNA sequences. In addition, the genomics have role in the entire genome, or the complete set of genetic information, of an organism. Through genomics, researchers can gain a comprehensive understanding of the genetic makeup of camels and how it relates to their physiology and physiology. Finally, bioinformatics has the application of computational and statistical techniques to the analysis of biological data, such as genetic sequences, their tools and methods are used to analyze and interpret the large amounts of data generated by molecular genetics and genomics studies. Overall, these fields can provide important insights into the biology and evolution of camels, and can aid in the development of new technologies and strategies for the conservation and management of "ships of the desert".

Keywords: Camels; Molecular genetics; genomics; bioinformatics; Conservation

1. Introduction

Camels are large mammals that are well-adapted to living in desert and other arid environments. They are members of the family Camelidae, which also includes llamas, alpacas, and vicuñas (Zarrin et al., 2020). There are two main species of camels: the one-humped dromedary camel, which is found in the Middle East and Africa, and the two-humped Bactrian camel, which is found in Central Asia (Khomeiri & Yam, 2015). Camels are known for their ability to go for long periods without water, good to the thick layer of fat on their backs and their ability to store water in their humps. They also have wide, two-toed hooves that allow them to walk on soft sand without sinking (Schmidt-Nielsen, 1959). Camels are herbivores and can eat a wide variety of plants, including thorny shrubs and cacti (Janzen, 1986). They have been domesticated by humans for thousands of years and are used for transportation, as well as for their milk, meat, and hides (Janzen, 1986). They are also used in racing and other sports in many parts of the world. In recent years, there has been a renewed interest in camel genetics, genomics and bioinformatics (Bahbahani et al., 2019). This is because camels have unique adaptations to desert environment that can be useful for human society. For example, camel milk has medicinal properties and can be used as a source of food in arid regions. Additionally,

camel dung can be used as a fuel source, and camel hair can be used to make clothing and other textiles.

2. Camel Genetics

The genetics of camels is a complex and multidisciplinary field that involves the analysis of genetic information from camel DNA. The genetic makeup of camels is important for understanding their biology, physiology, physiology, and evolution. One important aspect of camel genetics is the genetic variation within and among populations. Researchers use a variety of molecular genetics techniques, such as DNA sequencing and genotyping, to identify and characterize genetic variations in camel DNA (Piro, 2021). This information can be used to understand the genetic diversity and population structure of camels, which is important for conservation efforts. It is the genetic basis of important traits. For instance, researchers have identified genetic variations that are associated with traits such as milk production, disease resistance, and tolerance to harsh environmental conditions (Hoffmann, 2010). This information can be used to improve the breeding and management of camels. In addition, research in camel genetics also includes the genetic basis of diseases and disorders that affect camels. This includes identifying the genetic factors that contribute to conditions such as camel pox and genetic disorders such as dwarfism. Therefore, scientists believe that the camel genetics provides important insights into the biology, evolution, and conservation of these animals.

3. Role of genetics in conservation of camel

The genetics plays an important role in the conservation of camels. Genetic information can be used to understand the diversity, population structure, and evolutionary history of camel populations, which can inform conservation efforts (Liu et al., 2020). It is essential to conserve camel for the maintenance of genetic diversity within populations. This genetic diversity is significant for the long-term survival and adaptation of a species (Hoffmann & Scherf, 2005). In addition, genetic information can be used to identify and protect populations with high levels of genetic diversity, and to monitor changes in genetic diversity over time. Furthermore, it is used for the identification and management of inbreeding in camels (Elmira et al., 2020). Inbreeding can lead to a loss of genetic diversity and an increased risk of genetic disorders. Genetic information can be used to identify and manage inbreeding within populations, by identifying and removing individuals with high levels of relatedness, or by introducing new individuals from other populations. Additionally, genetic information can be used to identify the evolutionary relationships between different camel populations, and to understand the historical and biogeographical factors that have shaped their distribution and diversity (Almathen, 2014). This information can be used to inform conservation efforts aimed at protecting the unique genetic heritage of different camel populations. So, genetic information is essential for understanding the biology and conservation of camels and for informing conservation strategies that ensure the long-term survival of these animals.

4. Role of genomics in conservation of camel

The genomics plays an important role in the conservation of camels by providing a comprehensive understanding of the genetic makeup of these animals. It is the entire genome of camels (Khalkhali-Evrigh et al., 2022). Therefore, this information can be used to identify and understand the genetic diversity and population structure of camel populations, which is important for conservation efforts. By using genomic data, researchers can identify genetic variations that are unique to certain populations, and prioritize their conservation (Khalkhali-

Evrigh et al., 2022). It is the genetic basis of important traits. By comparing the genomes of different camel populations, researchers can identify genetic variations that are associated with specific traits such as resistance to diseases, tolerance to harsh environments and milk production (Leroy et al., 2016). This information can be used to improve the breeding and management of camels and to develop new technologies and strategies for the conservation and management of camel populations. Additionally, genomic data can be used to infer the evolutionary relationships between different camel populations and to understand the historical and biogeographical factors that have shaped their distribution and diversity. This information can be used to inform conservation efforts aimed at protecting the unique genetic heritage of different camel populations. Overall, genomics provides a powerful tool for understanding the biology and conservation of camels.

5. Role of bioinformatics in conservation of camel

Bioinformatics plays an important role in the conservation of camels by providing the tools and methods for analyzing and interpreting the large amounts of genetic data generated by molecular genetics and genomics studies. It is the use of computational and statistical methods to analyze genetic data (Singh et al., 2018). This allows researchers to identify patterns and trends in the data that would not be apparent by visual inspection alone. These tools can be used to identify genetic variations within and among camel populations, and to infer the evolutionary relationships between different camel populations (Nunn, 2011). This information can be used to inform conservation efforts aimed at protecting the unique genetic heritage of different camel populations. It is also the use of bioinformatic databases and resources. These resources provide a centralized location for storing, sharing and retrieving genetic data. These databases also allow researchers to compare the genetic data of different camel populations and to identify genetic variations that are unique to specific populations. Bioinformatic tools and resources also allow researchers to compare the genetic data of different camel populations with other animal species and to infer the evolutionary relationships between them (Paul et al., 2020). This information can be used to inform conservation efforts aimed at protecting the unique genetic heritage of different camel populations. In conclusion, bioinformatics plays an important role in camel conservation by providing the tools and methods for analyzing and interpreting large amounts of genetic data. This information can be used to inform conservation efforts aimed at protecting the unique genetic heritage of different camel populations and ensure the long-term survival of these animals.

6. Conclusion

In conclusion, the fields of molecular genetics, genomics, and bioinformatics play a vital role in the conservation of camels by providing the tools and methods to study the genetic makeup of these animals. The genetic variation within and among camel populations can aid in identifying and protecting populations with high levels of genetic diversity. Additionally, understanding the genetic basis of important traits such as disease resistance, tolerance to harsh environments and milk production can improve breeding and management of camels. Bioinformatics provides powerful tools for analyzing and interpreting large amounts of genetic data and inferring evolutionary relationships between different camel populations, this information can be used to inform conservation efforts aimed at protecting the unique genetic heritage of different camel populations and ensuring the long-term survival of these animals.

References

Almathen, F. (2014). Genetic diversity and demographic history of the dromedary camel (Camelus dromedarius) University of Nottingham Nottingham (UK)].

Bahbahani, H., Musa, H. H., Wragg, D., Shuiep, E. S., Almathen, F., & Hanotte, O. (2019). Genome diversity and signatures of selection for production and performance traits in dromedary camels. *Frontiers in genetics*, 10, 893.

Elmira, A., Nuradin, A., Svitojus, A., & Galymzhan, A. (2020). Genetic typing of South Kazakhstan populations' dairy camels using DNA technology. *Animal Biotechnology*, 31(6), 547-554.

Hoffmann, I. (2010). Climate change and the characterization, breeding and conservation of animal genetic resources. *Animal genetics*, 41, 32-46.

Hoffmann, I., & Scherf, B. (2005). Management of farm animal genetic diversity: opportunities and challenges. *WAAP Book of the*, 221-245.

Janzen, D. H. (1986). Chihuahuan desert nopaleras: defaunated big mammal vegetation. *Annual review of ecology and systematics*, 595-636.

Khalkhali-Evrigh, R., Hedayat, N., & Ming, L. (2022). Identification of selection signatures in Iranian dromedary and Bactrian camels using whole genome sequencing data. *Scientific Reports*, 12(1), 1-10.

Khomeiri, M., & Yam, B. A. Z. (2015). Introduction to Camel origin, history, raising, characteristics, and wool, hair, and skin: a review. *Res. J. Agr. Env. Manage.*, 4, 496-508.

Leroy, G., Besbes, B., Boettcher, P., Hoffmann, I., Capitan, A., & Baumung, R. (2016). Rare phenotypes in domestic animals: unique resources for multiple applications. *Animal genetics*, 47(2), 141-153.

Liu, C., Chen, H., Ren, Z., Yang, X., & Zhang, C. (2020). Development of Genomic Resources and Identification of Genetic Diversity and Genetic Structure of the Domestic Bactrian Camel in China by RAD Sequencing. *Frontiers in genetics*, 11, 797.

Nunn, C. L. (2011). *The comparative approach in evolutionary anthropology and biology*. University of Chicago Press.

Paul, P., Pal, P., & Banerjee, E. (2020). Genetic variation of Indian Camel (Camelus dromedarius) breeds using mitochondrion COI gene analysis. *J Bio Med Open Access*, *1*(2), 112.

Piro, M. (2021). Aspects of Molecular Genetics in Dromedary Camel. *Frontiers in genetics*, 12.

Schmidt-Nielsen, K. (1959). The physiology of the camel. *Scientific American*, 201(6), 140-151.

Singh, S., Gautam, B., Rao, A., Tandon, G., & Kaur, S. (2018). Bioinformatics approaches for animal breeding and genetics. In *Current trends in bioinformatics: An insight* (pp. 287-306). Springer.

Zarrin, M., Riveros, J. L., Ahmadpour, A., de Almeida, A. M., Konuspayeva, G., Vargas-Bello-Pérez, E., . . . Hernández-Castellano, L. E. (2020). Camelids: new players in the international animal production context. *Tropical animal health and production*, *52*(3), 903-913.



ZEUGMA BIOLOGICAL SCIENCE

2023

v:4 n:1 p:6-17

Food Supplements Usage During Covid-19 Pandemic Merita RUMANO¹, Elvisa RUMANO², Jotilda JOTI³, Brunilda HASANBELLI²

¹Department of Biology, University of Tirana, Albania

²Pharmacist, University of Medicine, Tirana, Albania

³Biologist, Biocheck Diagnostic Center, Tirana, Albania

Email: merita.rumano@fshn.edu.al; meritarumano@yahoo.com

Abstract:

Millions of people worldwide use food supplements to maintain their body wellbeing and for immune boosting mainly against flu or other seasonal infections. Taking into consideration the great importance given to the use of supplements during COVID-19 pandemic, the aim of this study is to evaluate the importance and precaution of supplements and herbal products usage for immunity boosting during COVID-19 pandemic in Tirana region, Albania. According to the pharmacists, there is a wide range of supplements used during COVID-19 pandemic. One of the most used supplements in Albania during COVID-19 pandemic, was the combination of Vitamin C, Vitamin D3 direct and Zinc, a product from FORTEX nutraceuticals in the form of dispersible sachets for oral intake without water. Combinations of Vitamin D and Vitamin K are used also.

Based on these facts, vitamin D level was measured in a group of 2295 randomly chosen individuals, presented in the laboratory for routine analysis. Compared to the data from previous studies during the period from 2009-2010, where a mean value of 21.49 (\pm 7.6) ng/ml for vitamin D was observed, there is a slight increase in vitamin D concentration from 2019-2022, with a mean value of 24.14 (\pm 9.07) ng/ml. Regardless the extra care and supplements intake, the range varies from 8-67 ng/ml and the level of vitamin D insufficiency is still high in the population.

More than 87% of the individuals were taking supplements regularly, during COVID-19 pandemic. 57% of them were aware that interactions between supplements and medications could occur. The persons who were informed that interactions could occur were part of age group from 18-45 years old. About 21% of them approved that the pharmacist has always asked them about other medications or supplements they were administering in addition to those they buy to the pharmacy. Pharmacists recommend also taking medications and supplements at least an hour apart and to keep a diary about any side effects that come on along with supplements use. It is important to avoid using supplements that contain large amounts of ingredients too.

Keywords: COVID-19, food supplements, consumer awareness, vitamin D, herbal products

Introduction

The use of dietary supplements (DSs) has been steadily increasing all over the world for the last decades, and approximately 50–75% of populations have taken them routinely, and almost half of them—regularly (Hamulka J. Et al. 2020; Cowan AE Et al.2018; Sekhri K & Kaur K, 2014; Barnes K. Et al, 2016 and Czerwiński, A., Liebers, D. 2019). According to Grand View Research on "Dietary Supplements Market Size, Share & Trends Analysis Report By Ingredient (Vitamins, Minerals), By Form, By Application, By End User, By Distribution Channel, By Region, And Segment Forecasts, 2022 – 2030.", accessed on April 7th, 2022; the global dietary supplements market size is expected to expand at a compound annual growth rate of 8.9% from 2022 to 2030. Increasing consumer awareness toward personal health and wellbeing is expected to be a key driving factor for dietary supplements over the forecast period.

Food supplements are mainly used to help our regular diet by correcting nutritional deficiencies and maintain mainly microelements, vitamins and minerals or other nutrients that are essential in biochemical reactions and improve different physiological functions. They are essential in poor diet or when the human body, for different reasons cannot take sufficient quantities of essential nutrients. The most used and common food supplements are vitamins, amino acids and minerals. According to the European Food Safety Authority, dietary supplements are intended to correct nutritional deficiencies, maintain an adequate intake of certain nutrients, or support specific physiological functions. According to a study conducted in Lithuania, based on two samples of adults from Lithuania, the first in 2019 and the second in 2021, the consumption of dietary supplements was prevalent among 67.2% and 78.1% of the samples, respectively (Hamulka J. Et al. 2020); which shows an increase of food supplements usage during the pandemic period. Another study conducted in Poland showed that the consumption of dietary supplements containing zinc and vitamin D increased during the pandemic, especially among people with higher education (59.0%), or those with medical and paramedical education (54.5%) (Hamulka J. Et al. 2020; Puścion-Jakubik A, Et al. 2021).

A study on the trends in Dietary Supplement Use among US Adults From 1999–2012 (Kantor ED. Et al. 2016) showed that supplement use was associated with several socio-demographic variables. For example, supplement use increased with age, with 72% of adults ages 65+ reporting use (95% CI: 69%, 75%), as compared to 40% of adults ages 20–39 (95% CI: 35%, 45%). Women (58%; 95% CI: 55%, 62%) were also more likely to use supplements than men (45%; 95% CI: 42%, 49%). Considering the variation in supplement use across Europe (Flynn, A., Et al. 2009; Skeie, G., Et al. 2019), supplements vary in the contribution that they make to food-sourced intake and the proportion of the populations at risk of not meeting the sufficiency dietary reference value (DRVs) (Lentjes M. A. H. 2019).

According to another study and the statistics presented by NCHS data, February 2021 U.S. Department Of Health And Human Services Centers For Disease Control And Prevention National Center For Health Statistics, Dietary supplement use increased with age, overall and in both sexes, and was highest among women aged 60 and over (80.2%). From this study is noticed that in all age groups, the highest percentage of dietary supplements goes to multivitamin-mineral, which in the age group of 60 and over, represents 39.4% of the total food supplements intake. Vitamin D is the second most used food supplement after multivitamin-mineral in all age groups, reaching the maximal value in the age group of 60 and over. Regarding the amount of food supplements usage in comparison to age, it is noticed that from the age group of 20-39 to the age group of 40-59, the amount of supplements is almost two times more and when comparing to the age group of 60 and over, the amount of

supplements used is three times more compared to the age group 20-39. Regarding the purpose of dietary supplements usage, in a study on COVID-19 Pandemic and Consumption of Dietary Supplements among Adult Residents of Lithuania (Arlauskas R. Et al, 2022), most of the dietary supplements are taken by people for the overall strengthening of the body.

There are few studies conducted in this field in our country. According to a study conducted in 2014 on knowledge and awareness of nutritional supplements and drug interactions (Bebeçi E. Et al, 2015), 71% of the patients were using nutritional supplements and among them 39.5% were aware of nutritional supplement interactions with drugs/medications. A recent study, held in 2021 in Albania, on dietary supplement consumption by Albanian consumers, was focused on the frequency, reasons for use, expectations of food supplements usage and the level of awareness on the use of dietary supplements. The primary purpose of using supplements for Albanian consumers was energy increasing in 39% of the responders and immunity improvement in 38.1% of the responders (Peçuli A. Et al, 2022). It must be mentioned that the information for this study was collected based on an online distributed questionnaire. Taking into consideration the focus and the importance given to food supplements usage during pandemic, this study aims to evaluate the actual situation on food supplements intake and the level of awareness between patients regarding the food supplements-drugs interaction or adverse effects when taken in the same time.

Method

This study is focused on the assessment of the importance of food supplements intake and level of awareness between patients presented in the pharmacy for their medications, in Tirana during the period of time from 2019-2021. The patients were asked to fulfil a questionnaire (distributed to patients with the help of pharmacists), where general data for the patient were recorded, like: age, gender, educational background and certainly the main focus was the use of food supplements, knowledge on the interaction between food supplements and drugs, etc. The patients were asked also whether their pharmacist asked them about the administration of drugs and food supplements in the same time.

In order to evaluate the possible effects of food supplements intake in our health, the status of vitamin D in a randomly chosen group was tested. 2295 randomly chosen individuals, 1657 women and 638 men, during the same period (2019-2021) were included in these study. A 10 ml fasting blood sample was collected in pre-chilled tubes for determination of PTH, 1, 25–dihydroxyvitamin D and electrolytes. Serum concentration of 25(OH) D were measured by VIDAS bioMérieux. VIDAS® is a reliable and easy-to-use automated benchtop immunoanalyzer. The assay principle combines an enzyme immunoassay competition method with a final fluorescent detection (ELFA). Based on the Enzyme Linked Fluorescent Assay (ELFA) technology, it provides high quality on-demand test results. The reference range includes four different statuses of vitamin D, such as deficient (<20ng/ml); insufficient (20-29 ng/ml); sufficient (30-100 ng/ml) dhe potential toxicity (>100 ng/ml). These recommendations for vitamin D levels are given based to the most recent literature suggestions.

Results and Discussion

A random group of 750 patients/individuals presented at the pharmacy to receive their treatments, were asked about the supplements they used and about the knowledge, they had about these supplements. Taking into account the importance given to the use of vitamins D and C as well as the administration of some special ions such as zinc, iron, magnesium, etc. during the pandemic, in this study we aim to evaluate the knowledge and awareness linked to

supplements usage from the patients or people presented in the pharmacy. This study is focused only in this source of supplements taken in pharmacies, without taking into account other sources of vitamins and microelements or other nutrients intake from fortified foods, special food regime, etc.

In table 1 we present some general data related to patients/people presented routinely in the pharmacy.

Table 1. Number and percentage of survey population by age group

Parameter	Total number	Mean ± SD	P value	
A ()	(%)			
Age group (years)				
18-24	350 (47 %)	10.3±4.79		
25-39	103 (13.7 %)	11.8 ± 4.52	0.033	
40-59	135 (18%)	10.91±4.77		
61+	162 (21.6%)	10.95±3.92		
Gender				
Female	427 (57%)	10.37 ± 4.22	0.01	
Male	323 (43%)	11.53±4.73		
Residence area				
Rural area	278 (37%)	11.34 ± 4.1	0.002	
Urban area	472 (63%)	10.32±4.79		
Education				
Primary school degree	37 (5%)	11.79±3.79	0.022	
Secondary school degree	105 (14%)	10.87 ± 4.45	0.032	
High school degree	608 (81%)	9.97±4.2		
Marital status				
Single	429 (57.2%)	10.5±4.15		
Married	246 (32.8%)	9.7±3.72	0.73	
Widow	21 (2.8%)	11.4±4.3		
Divorced	54 (7.2%)	11.7±4.9		

From the table above, we notice that women are more predisposed to use food supplements (57%) compared to men (43%). From the analysis of the total number of individuals included in this survey, it results that more than 87 % of the group was taking supplements regularly, before (for prevention reasons and strengthening of the immune system), during and after the infection with COVID-19. About 80% of them claim to have used food supplements at least once. 57% of them were informed that interactions between supplements and medications could occur. When they were asked further and in more details about the effects that food supplements can have when combined with drugs, even those who had no knowledge about these interactions, started to think about possible interaction between food supplements and drugs when taken at the same time. It is reflected also on the percentage of people who answered that: "It depends on the combination supplements-medication".

Table 2. Knowledge of the individuals, on the effects resulting from supplement-medication interactions

Frequency	Answers	
1.18%	There are no efffects	
7.69%	There are positive effects caused	
14.79%	There are negative effects caused	
5.92%	I don't know	
70.41%	It depends on the combination supplements-medication	

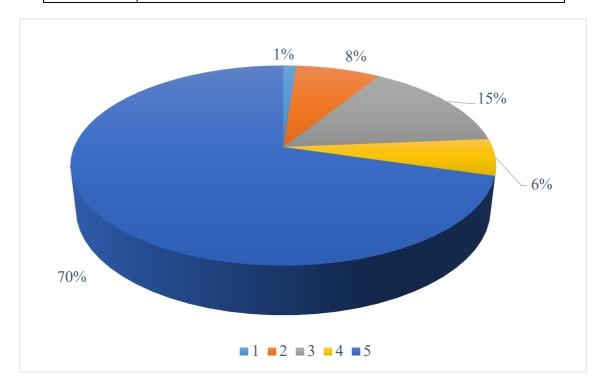


Figure 1. Knowledge of the individuals, on the effects resulting from supplement-medication interactions

People who were more informed that interactions could happen were mostly in the 18-24 and 25-39 age group (respectively 22% and 20%). About 21% of them approved that the pharmacist has always asked them about other medications or supplements they are administering in addition to those they buy at pharmacy.

Table 3. Knowledge on the effect of drug-supplements interaction, if taken in the same time

Frequency	Individuals were asked if taking supplements and drugs at the same time would have an effect		
5.56%	Affects the increase of the effect of the supplement		
6.67%	Affects the reduction of the effect of the supplement		
8.89%	It does not affect the increase or decrease of their effect at all		
11.67%	Affects the increase of the effect of the drug		
11.67%	Affects the reduction of the effect of the drug		
12.22%	Affects the reduction of the effect of both		
17.78%	Affects the increase of the effect of both		
25.56%	I don't know		

As we can see from the table and the distribution of answers between people/patients about the possible effects caused by drug-supplements interaction and the way this interactions affect us, 25.56 % of the individuals included in this survey had no information about that. In these conditions we can say that there is still a lot of work to be done in terms of raising people's awareness about the use and combination drug-supplements.

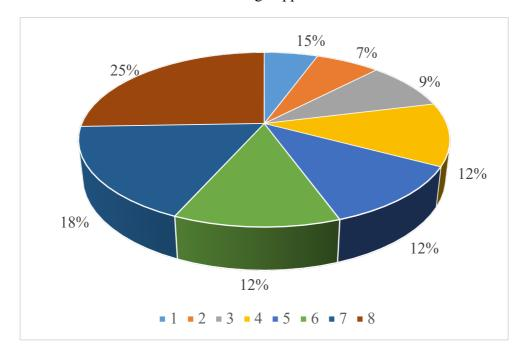


Figure 2. Distribution of answers on the effect of drug-supplements interaction, if taken in the same time

Table 4. Most common types of dietary supplements used during 2019-2021

Frequency Supplement type		
78%	Multivitamins and minerals	
84%	Vitamin D	
75%	Vitamin C	
38%	Omega 3 fatty acids	
9%	Vitamin B ₁₂	

From the answers to the questionnaires, results that the most popular supplements used during pandemic were: multivitamins and minerals (zinc, magnesium and iron) observed in 78% of the cases, followed by vitamin D and C (taken by 84% and 75% of the responders respectively), Omega 3 fatty acids/fish oil was taken by a considerable percentage of the people (38%) and vitamin B₁₂, taken mostly by the age group over 60 in the form of injection. According to a study on dietary supplements during COVID-19 outbreak, the most frequently used supplements globally, are magnesium, vitamin D, iron, honey, and vitamin B₁₂. The same study shows similar findings in Poland, where the five most popular compounds were magnesium, vitamin D, honey, vitamin C, and iron (Hamulka J. Et al, 2020).

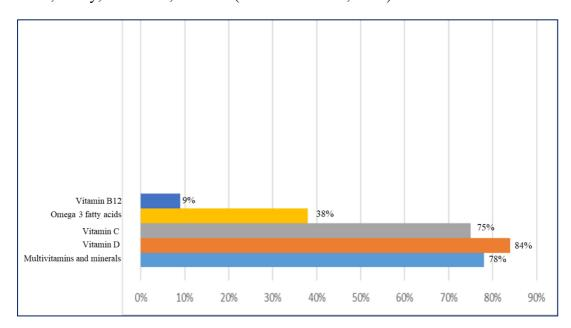


Figure 3. Most common types of dietary supplements used during 2019-2021

Vitamin D is one of the supplements that has the best level of evidence compared to other food supplements and according to the pharmacists, one of the most used supplements in Albania during the pandemic of COVID-19, was the combination of Vitamin C, Vitamin D3 direct and Zinc, a product from FORTEX nutraceuticals in the form of dispersible sachets for oral intake without water. Combinations of Vitamin D and Vitamin K are used also. Although vitamin K is beneficial in helping with vitamin D, to those taking blood thinners, taking vitamin K may cause the opposite effect to the therapy, therefore in these cases it is not recommended by the pharmacist.

Melatonin was one of the supplements used more rarely from people facing sleep disorders and anxiety about one hour before bedtime. This treatment was effective for some people and not effective to others, so herbal products were another alternative for insomnia and anxiety treatment. Based on the tradition of use of medicinal plants, different medicinal plants are used in the form of tincture or infusion, or essential oils as well. A combination of Melissa officinalis, Origanum marjorana and Pelargonium graveolens was used as infusion to treat insomnia and anxiety. Ocimum basilicum or Matricaria chamomilla infusion was used for the same purpose widely. Salvia officinalis, fresh and dried, was used widely for its anti-inflammatory effects. Eucalyptus rostrata or Laurus nobilis oil is used as a bronco dilatator widely in the population and is taken three times a day before meals as a supplement for the treatment of COVID-19 symptoms at home. Black seed (Nigella sativa seeds) is used as tea three times a day in order to boost the immunity and prevent the infection.

Based on information from available studies, there are supplements with a low risk of clinically important interactions such as Actaea racemosa, Vaccinium spp., Ginko biloba, Panax quinquefolius, Silybum marianum, Serenoa repens, Valeriana officinalis (Fuchikami H, Et al. 2006; Patel NM& Derkits RM, 2007; Stoddard GJ, Et al. 2015; Yuan CS, Et al. 2004; Han Y, Et al. 2009) and those with a high risk of clinically important interactions such as Hydrastis canadensis and Hypericum perforatum (Roby CA, Et al. 2000). Taking into account the distribution and use of the Hypericum perforatum in our country, it is important that such information is made clear to the patient in advance, when the doctor prescribes a preparation that can interact with this plant or others with similar effect to it. Interaction risks are primarily based on major CYP enzymes (cytochrome P450). Herbal dietary supplements from Hypericum perforatum are categorized as high risk of drug interactions. It can reduce effectiveness of cyclosporine, tacrolimus, warfarin, protease inhibitors, irinotecan, theophylline, digoxin, etc. (Roby CA, Et al. 2000).

One of the most important reasons for undertaking this study and distribution of the questionnaire on the knowledge that people have about the interaction of drugs and food supplements or herbal products, was the mass use of supplements and herbal products in the same time. Usually, people consider food supplements safe to use and they are unaware of possible adverse effects associated to their usage. Using food supplements, herbal products and other natural products in a combination with different drugs may lead not only to adverse reactions deriving from an incorrect use, but it can cause also different types of interactions between these compounds.

Table 5. Source of information regarding drug-supplements interactions

Frequency	Source of information
(48%)	From the internet/social media
(34%)	From the pharmacist
(18%)	From the doctor
(12%)	From the doctor, fitness coach/nutritionist

Regarding the source of information, patients have on drug-supplement interaction, most of them receive this information from the internet/social media or supplements leaflet (48%),

from the pharmacist (34%), from the doctor (18%) and 12% had this information from the doctor and fitness coach or nutritionist (this 12% is included in the group of 135 individuals that have this information from the doctor) (Fig. 3).

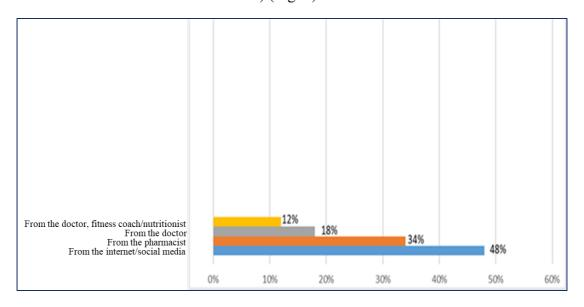


Figure 4. Source of information regarding drug-supplements interactions

In support of this survey, we also analyzed a wide group of individuals tested for the amount of vitamin D in circulation, in order to see any possible effect of taking supplements regularly on biochemical markers in our body. Vitamin D level was measured in a group of 2295 randomly chosen individuals, presented in the laboratory for routine analysis. Compared to the data from previous studies during the period from 2009-2010, where a mean value of 21.49 (\pm 7.6) ng/ml (Rumano, M., Et a. 2021) for vitamin D was observed, there is a slight increase in vitamin D concentration from 2019-2022, with a mean value of 24.14 (\pm 9.07) ng/ml. Regardless the extra care and supplements intake, the range varies from 5.8-125.6 ng/ml and the level of vitamin D insufficiency (72 %) is still high in the population. Although the long time use of vitamin D supplements or high daily doses sometimes (4000-5000 IU), no cases of hypercalcemia were observed in this group.

Regarding the vitamin D level, we have observed an increase of about 3% higher than ten years ago. Although we observe this change, still there is a high level of vitamin D insufficiency in population (about 72%). This increase can be linked to the increase of vitamin D intake during pandemic time, because people were more aware about the importance of a healthy diet, food supplements and vitamins in particular.

Table 6. Vitamin D data from 2019-2021 compared with the data from 2009-2010

Gender	%	Vitamin D (ng/ml) 2009-2010	Vitamin D (ng/ml) 2019-2021	Minimum (ng/ml)	Maximum (ng/ml)
F	72.2	20.89	23.66	5.8	125.6
M	27.8	22.49	25.4	8.1	80.7

According to the most recent studies, vitamin D is proven to have a significant impact in infectious diseases. The role of vitamin D is now expanded and recent studies have proven and identified the effects of vitamin D on the immune system. Until now, the role of vitamin D as a determinant in mineral metabolism was well known and it was linked to mineral metabolism and rachitic bone diseases or osteoporosis.

This is a fat soluble vitamin that is obtained mainly through the sunshine (80 %) or via the diet (20 %) in the form of ergocalciferol from plants and cholecalciferol from animal products. The serum levels of vitamin D are influenced by many factors: age, gender, race, obesity, diet, malabsorption, season, geographical latitude and altitude. The low vitamin D status is, to a large extent, caused by dysregulation of vitamin D metabolism as a result of renal insufficiency or liver issues too. Vitamin D deficiency has also been identified as a worldwide public health issue that is associated with an increase in the prevalence of related-chronic diseases.

Vitamin D intake benefits, stimulates people to use more supplements, without considering the adverse effects, the possibility of toxicity due to the high amount of vitamin D present or the buildup of calcium in our blood causing hypercalcemia.

Taking into account the attention given to the use of vitamins and microelements during the pandemic period, almost 90% of people say that being informed about drug-supplements interactions is very important and crucial for their health. Although they are exposed to a lot of information, they consider it insufficient and sometimes not trustful. Other studies mention that supplements continue to be used by an increasing proportion of the population, so their contribution to diet, health and disease needs to be monitored (Lentjes MAH. 2019).

Conclusion

As a conclusion we can say that using food supplements, herbal products and other natural products in a combination with different drugs may lead not only to adverse reactions deriving from an incorrect use, but it can cause also different types of interactions between these compounds.

Pharmacists recommend taking medications and supplements at least an hour apart and to keep a diary about any side effects that come on long with supplements use. It is important to avoid using supplements that contain large amounts of ingredients too.

Acknowledgements or Notes

Finally, we would like to thank the all patients and the pharmacists for their support in carrying out this work.

References

Anisa Peçuli, Arbenita Hasani, Anila Kopali, Armino Paraj, Elena Kokthi. Dietary supplement consumption by Albanian consumers Conference: 3rd INTERNATIONAL CONFERENCE on Agriculture and Life Sciences (ICOALS III) Campobasso - Tirana 202; Conference paper, February 2022, Tirana, Albania

Arlauskas R, Austys D, Stukas R. COVID-19 Pandemic and Consumption of Dietary Supplements among Adult Residents of Lithuania. Int J Environ Res Public Health. 2022;19(15):9591. Published 2022 Aug 4. doi:10.3390/ijerph19159591

Barnes K, Ball L, Desbrow B, Alsharairi N, Ahmed F. Consumption and reasons for use of dietary supplements in an Australian university population. *Nutrition*. 2016;32(5):524-530. doi:10.1016/j.nut.2015.10.022

Cowan AE, Jun S, Gahche JJ, et al. Dietary Supplement Use Differs by Socioeconomic and Health-Related Characteristics among U.S. Adults, NHANES 2011⁻2014. Nutrients. 2018;10(8):1114. Published 2018 Aug 17. doi:10.3390/nu10081114

Czerwiński, A., Liebers, D. 2019. Poland and supplements: opportunities for European leadership. *Polish Economic Institute: Warsaw, Poland.*

Ela Bebeçi, Vilma Papajani, Josif Risto. Knowledge and awareness of nutritional supplements and drug interactions and the role of pharmacist in the prevention. International Journal of Pharma Sciences and Research (IJPSR). ISSN: 0975-9492. Vol 6 No 01 Jan 2015.

European Food Safety Authority (EFSA) Dietary Supplements. [(accessed on 13 June 2022)]. Available online: https://www.efsa.europa.eu/en/topics/topic/food-supplements

Flynn, A., Hirvonen, T., Mensink, G. B., Ocké, M. C., Serra-Majem, L., Stos, K., Szponar, L., Tetens, I., Turrini, A., Fletcher, R., & Wildemann, T. (2009). Intake of selected nutrients from foods, from fortification and from supplements in various European countries. Food & nutrition research, 53, 10.3402/fnr.v53i0.2038. https://doi.org/10.3402/fnr.v53i0.2038

Grand View Research. "Dietary Supplements Market Size, Share & Trends Analysis Report By Ingredient (Vitamins, Minerals), By Form, By Application, By End User, By Distribution Channel, By Region, And Segment Forecasts, 2022 – 2030." Accessed on April 7th, 2022.

Hamulka J, Jeruszka-Bielak M, Górnicka M, Drywień ME, Zielinska-Pukos MA. Dietary Supplements during COVID-19 Outbreak. Results of Google Trends Analysis Supported by PLifeCOVID-19 Online Studies. *Nutrients*. 2020;13(1):54. Published 2020 Dec 27. doi:10.3390/nu13010054

Kantor ED, Rehm CD, Du M, White E, Giovannucci EL. Trends in Dietary Supplement Use Among US Adults From 1999-2012. *JAMA*. 2016;316(14):1464-1474. doi:10.1001/jama.2016.14403

Lentjes M. A. H. (2019). The balance between food and dietary supplements in the general population. *The Proceedings of the Nutrition Society*, 78(1), 97–109. https://doi.org/10.1017/S0029665118002525

Puścion-Jakubik A, Bielecka J, Grabia M, et al. Consumption of Food Supplements during the Three COVID-19 Waves in Poland-Focus on Zinc and Vitamin D. *Nutrients*. 2021;13(10):3361. Published 2021 Sep 25. doi:10.3390/nu13103361

Sekhri K, Kaur K. Public knowledge, use and attitude toward multivitamin supplementation: A cross-sectional study among general public. *Int J Appl Basic Med Res.* 2014;4(2):77-80. doi:10.4103/2229-516X.136780

Skeie, G., Braaten, T., Hjartåker, A., Lentjes, M., Amiano, P., Jakszyn, P., Pala, V., Palanca, A., Niekerk, E. M., Verhagen, H., Avloniti, K., Psaltopoulou, T., Niravong, M., Touvier, M., Nimptsch, K., Haubrock, J., Walker, L., Spencer, E. A., Roswall, N., Olsen, A., ... Slimani, N. (2009). Use of dietary supplements in the European Prospective Investigation into Cancer and

Nutrition calibration study. European journal of clinical nutrition, 63 Suppl 4, S226–S238. https://doi.org/10.1038/ejcn.2009.83

Rumano, M., Kola (Bida), L. & Rumano, E. (2021). Vitamin D status and its relationship with age, gender and parathyroid hormone. The Eurasia Proceedings of Health, Environment and Life Sciences (EPHELS), 1, 1-9.

Fuchikami H, Satoh H, Tsujimoto M, Ohdo S, Ohtani H, Sawada Y. Effects of herbal extracts on the function of human organic anion-transporting polypeptide OATP-B. *Drug Metab Dispos.* 2006;34(4):577-582.

Patel NM, Derkits RM. Possible increase in liver enzymes secondary to atorvastatin and black cohosh administration. *J Pharm Pract.* 2007;20(4):341-346.

Stoddard GJ, Archer M, Shane-McWhorter L, et al. Ginkgo and warfarin interaction in a large veterans administration population. *AMIA Annu Symp Proc.* 2015;2015:1174-1183.

Yuan CS, Wei G, Dey L, et al. Brief communication: American ginseng reduces warfarin's effect in healthy patients: a randomized, controlled trial. *Ann Intern Med.* 2004;141(1):23-27.

Han Y, Guo D, Chen Y, Chen Y, Tan ZR, Zhou HH. Effect of silymarin on the pharmacokinetics of losartan and its active metabolite E-3174 in healthy Chinese volunteers. *Eur J Clin Pharmacol*. 2009;65(6):585-591.

Fuchikami H, Et al. 2006; Patel NM& Derkits RM, 2007; Stoddard GJ, Et al. 2015; Yuan CS, Et al. 2004; Han Y, Et al. 2009

Roby CA, Anderson GD, Kantor E, Dryer DA, Burstein AH. St John's wort: effect on CYP3A4 activity. *Clin Pharmacol Ther*. 2000;67(5):451-457.